

8-01-2015

BSE Limited, Corporate Relationship Department, Phiroze Jeejeebhoy Towers, Dalal Street, Mumbai 400001.

Dear Sirs,

Subject- Application under Regulation37 of the SEBI (Listing Obligations and Disclosure Requirements) Regulation, 2015 ("Listing Regulations") for the proposed merger of Zuari Fertilisers and Chemicals Limited, Zuari Speciality Fertilisers Limited (formerly known as Zuari Rotem Speciality Fertilizers Limited), Zuari Agri Sciences Limited with Zuari Agro Chemicals

The Board of Directors of Zuari Agro Chemicals Limited ("Company or "ZACL") have at its meeting held on 29-12-2015 approved the draft Scheme of Amalgamation of its wholly owned subsidiaries-Zuari Fertilisers and Chemicals Limited, Zuari Speciality Fertilisers Limited (formerly known as Zuari Rotem Speciality Fertilizers Limited), Zuari Agri Sciences Limited with ZACL under Sections 391 to 394 and other provisions of the Companies Act, 1956 and/or Companies Act, 2013, as may be applicable ("Scheme"). In this connection and in terms of Regulation 37 of the Listing Regulations, we are filing the Scheme for obtaining the No-Objection/ Observation Letter of your stock exchange to the proposed Amalgamation.

Further, please note that the Board of Directors of the Company has chosen your stock exchange as the designated stock exchange for coordinating with SEBI and for obtaining SEBI's comments / approval on the Scheme. In this regard and in terms of Regulation 94 of the Listing Regulations, you are requested to forward the Scheme and other requisite documents to SEBI. Enclosed is a duly filledin checklist of documents required to be submitted in this connection, to your Stock Exchange for obtaining the said No-Objection/ Observation Letter (2 copies are enclosed of the entire set of documents, one for perusal by your exchange and the other for SEBI).

We will be pleased to provide any clarification/ documents/ information as you may require in this

We request you to kindly grant your approval to the Scheme and issue a No-Objection/ Observation Thanking you,

Yours faithfully,

FOR ZUARI AGRO CHEMICALS LIMITED

Chief General Manager & Company Secretary.



ZUARI AGRO CHEMICALS LIMITED

(Formerly known as Zuari Holdings Limited)

Registered Office : Jai Kisaan Bhawan, Zuarinagar, Goa - 403 726, India. Telephone: (0832) 2592180, 2592181, Fax: (0832) 2555279, CIN-L65910GA2009PLC006177

Website: www.zuari.in

Documents required to be submitted for approval under Clause 24(f) of the Listing Agreement, under Regulation 37 of the SEBI (LODR) Regulations, 2015 for the Scheme of Amalgamation / Arrangement (including reduction in capital, arrangement with creditors, etc) proposed to be filed under Sections 391 to 394 and 101 of the Companies Act, 1956.

Sr. No.	Documents to be submitted alongwith application under Clause 24(f) of the Listing Agreement Regulation 37 of the Listing Regulations	Annexures	Page Nos.
1.	Certified true copy of the resolution passed by the Board of Directors of the company.	1	1-2.
2.	Certified copy of the draft Scheme of Amalgamation / Arrangement, etc. proposed to be filed before the High Court.	2	3-28
3.	Valuation report from Independent Chartered Accountant as applicable as per Para 4 of SEBI Circular no. CIR/CFD/DIL/8/2013 dated May 21, 2013 I.A.3(b) of Annexure I of SEBI's Circular CIR/CFD/CMD/16/2015 dated 30-11-2015	Not applicable. Pursuant of Annexure I of SEBI Cir CIR/CFD/CMD/16/2015 11-2015, no valuation reprequired where there is no shareholding pattern of the company. Please note that transferor Companies are owned subsidiaries of the Companies and hence the issue of shares or payment consideration by the Transferor Companies (when transferor Companies (when transferor Companies) the transferor Companies (when transferor Company itself).	cular di dated 30- port is change in the listed that the wholly Transferree ere will be no that of other usferee ders of the hich is the
4.	Report from the Audit Committee recommending the draft scheme taking into consideration, inter alia, the valuation report at sr. no. 3 above	3	29-31
5.	Fairness opinion by Merchant Banker ICICI Securities Limited (Category I SEBI registered Merchant Banker)	4	32-35
6.	Shareholding pattern of all the companies' pre and post Amalgamation / Arrangement as per-Clause 35 of the Listing Agreement Regulation 31 (1) of the SEBI (LODR) Regulations, 2015	5 (a)- Pre- Scheme shareholding pattern of First Transferor Company- ZFCL	36-43
		5(b) - Pre- Scheme shareholding pattern of Second Transferor Company- ZSFL	44-48
		5(c)- Pre- Scheme shareholding pattern of Third Transferor Company- ZASL	49 - 56
		5(d)- Pre- Scheme shareholding pattern of Transferee Company-	57-62



		7401	T
		ZACL 5(e)- Post scheme shareholding pattern of Transferee Company- ZACL	63- 6 8
7.	Audited financials of the transferee/resulting and transferor/demerged companies for the last 3 financial years (financials not being more than 6 months old) as per Annexure I	6 a- Transferee Company- ZACL 6b- First Transferor Company- ZFCL 6c- Second Transferor Company- ZSFL	69 70 71
		6d- Third Transferor Company- ZASL	72.
8.	Compliance Report as per clause 49 of the listing agreement per Annexure II Regulation 27 (2) (a) of the SEBI (LODR) Regulations, 2015.	7	73-76
9.	Complaint report as per Annexure III . (To be submitted within 7 days of expiry of 21 days from the date of filing of Draft Scheme).	Noted for Compliance. shall be submitted within completion of 21 days fro filing of draft Scheme.	n 7 days after
10.	Compliance report with the requirements specified in Part A of the circular CIR/CFD/DIL/5/2013 dated February 4, 2013 as per Annexure IV Paral. A. 3. of Annexure I of SEBI's Circular CIR/ CFD/CMD/16/2015 dated 30-11-2015.	8	77-79
11.	If as per the company, approval from the shareholders through postal ballot and e-voting, as required under Para 5.16(a) Para 1(A)(9)(a) of Annexure-I of SEBI Circular CIR/CFD/CMD/16/2015 dated November 30, 2015, is not applicable then as required under Para 5.16 (b), submit the following:	The Transferor Companies are wholly owned subsidiaries of the Transferee Company and hence no shares of the transferee Company will be allotted/ issued as a result of amalgamation. Therefore the requirement of Para I.A.9.(a) of Annexure I of SEBI Circular CIR/CFD/CMD/16/201 5 dated 30-11-2015 would not be applicable.	



	a) An undertaking certified by the auditor clearly stating the reasons for non applicability of Para 5.16(a) Para 1(A)(9)(a).	9	80-84
	b) Certified copy of Board of Director's resolution approving the aforesaid auditor certificate.	Refer Annexure 1.	
12.	Name of the Designated Stock Exchange (DSE) for the purpose of coordinating with SEBI.	BSE Limited	
7-100	Certified true copy of the resolution passed by the Board of Directors, in case BSE is DSE.	Refer Annexure 1	
13.	Brief details of the transferee/resulting and transferor/demerged companies as per format enclosed at Annexure V .	10	85-94
14.	Networth certificate (excluding Revaluation Reserve) together with related workings pre and post scheme for the transferee and / or resulting company.	11	95-96
15.	Capital evolution details of the transferee/resulting and transferor /demerged companies as per format enclosed at Annexure VI .	12	97-103
16.	Confirmation by the Managing Director/ Company Secretary as per format enclosed as Annexure VII.	13	104-105
17.	Statutory Auditor's Certificate confirming the compliance of the accounting treatment as specified in the Clause 24(i) of the listing-agreement, as per the format given in SEBI circular CIR/CFD/DIL/1/2014 dated March 25, 2014 enclosed as Annexure VIII. as per Para 1(A)(5) of Annexure-I of SEBI Circular CIR/CFD/CMD/16/2015 dated November 30, 2015.	14	106
18.	Annual Reports of the transferee/resulting and transferor/demerged companies for the last financial year.	15 (a) Transferee Company- ZACL 15 (b)- First Transferor Company - ZFCL	107 (159 papes) 108-144
		15(c) Second Transferor Company - ZSFL	145 - 184
		15(d) Third Transferor Company- ZASL	185- 223
19.	Processing fee (non-refundable) payable will be as below, favoring 'BSE Limited' Rs.1,00,000/ plus Service Tax as applicable, where		
	one entities/companies are Merged or one new		



	company formed due to De merger		
	Rs. 2,00,000/- plus Service Tax as applicable, where more than one entity/company is Merged or more than one new company formed due to De-merger.	16	
20.	Name & Designation of the Contact Person	R. Y. Patil Chief General Manager & Company Secretary	
	Telephone Nos. (landline & mobile)	0832 259 2432 09822130326	
	Email ID.	ryp@adventz.com	







Certified true copy of the resolution passed at the Meeting No. 4B/2015-16 of the Board of Directors of Zuari Agro Chemicals Limited for the Financial Year 2015-16 held on 29th December, 2015 at 11.30 A.M. at Global Business Park, Tower 'A', 5th Floor, M. G. Road, Gurgaon -122 002, Haryana.

"RESOLVED THAT pursuant to the provisions of Sections 391 to 394 and other applicable provisions, if any, of the Companies Act, 1956, or Sections 230 to 233 and other applicable provisions, if any, of the Companies Act, 2013, if and as notified, and other applicable laws, rules and regulations, and subject to such approvals as may be necessary and also subject to the sanction of the Hon'ble High Court of Bombay at Goa/ National Company Law Tribunal, and based on the recommendation of the Audit Committee of the Company and fairness opinion issued by ICICI Securities Limited dated 28 December 2015, the consent of the Board be and is hereby accorded for the proposal of amalgamation of the wholly owned subsidiaries of the Zuari Agro Chemicals Limited ("ZACL" or "Company") i.e. Zuari Fertilisers and Chemicals Limited ("ZFCL"), Zuari Rotem Speciality Fertilizers Limited ("ZRSFL") and Zuari Agri Sciences Limited ("ZASL") with the Company, on the terms and conditions contained in the draft scheme of amalgamation as placed before the Board.

RESOLVED FURTHER THAT the draft of the Scheme of Amalgamation of ZFCL, ZRSFL and ZASL with ZACL ("Scheme"), duly initialed by the Chairman for the sake of identification, placed before the Board be and is hereby approved.

RESOLVED FURTHER THAT the undertaking with regard to the non-applicability of requirement as prescribed in terms of Para I.A.9(a) of Annexure I of the Circular No. CIR/CFD/CMD/16/2015 dated 30th November 2015 issued by Securities and Exchange Board of India ("SEBI"), in respect of the Scheme duly certified by the Statutory Auditors of the Company i.e., M/s S. R. Batliboi & Co., LLP, Chartered Accountants (Firm Registration No. 301003E), as placed before the Board be and is hereby noted and approved.

RESOLVED FURTHER THAT the BSE Limited be and is hereby chosen as the designated stock exchange for coordinating with SEBI and for obtaining SEBI's comments / approval on the Scheme.

RESOLVED FURTHER THAT the consent of the Board be and is hereby accorded for giving consent as a shareholder and/or creditor of ZFCL, ZRSFL and ZASL (its wholly-owned subsidiaries) (collectively referred to as "Transferor Companies") (i) to the draft Scheme, and (ii) for seeking dispensation from the Hon'ble High Court from convening/holding the meeting of the shareholders (equity and preference, as applicable) and/or creditors of the Transferor Companies for the purpose of considering and approving the Scheme, and (iii) for making any change(s) in the Scheme as may be required/approved by the shareholders and/or creditors and/or any authority and/or the Hon'ble High Court while granting their consent/approval to the Scheme and which may be acceptable to the Board of all the respective companies;

RESOLVED FURTHER THAT that Mr. Kapil Mehan, Managing Director, Mr. V. Seshadri, Vice President-Finance, Mr. R. Y. Patil, Chief General Manager & Company Secretary and Ms. Simonea Furtado, Manager (Legal) be and are hereby jointly and severally authorized to take all such steps as are necessary in connection with the Scheme, including:

to take decisions in connection with the Scheme and to carry out such modifications to the draft Scheme, as may be required;

ZUARI AGRO CHEMICALS LIMITED

(Formerly known as Zuari Holdings Limited)

Registered Office: Jai Kisaan Bhawan, Zuarinagar, Goa - 403 726, India. Telephone: (0832) 2592180, 2592181, Fax: (0832) 2555279, CIN-L65910GA2009PLC006177

Website: www.zuari in

- b. to file the Scheme finalized as aforesaid with the relevant stock exchanges, SEBI and the High Court of Bombay at Goa, if required, and for such purpose to take all necessary steps including but not limited to engagement of advisors including lawyers, advocates and other agents;
- c. to provide the consent/ approval on behalf of the Company as a shareholder and/ or creditor of ZFCL, ZRSFL and ZASL in relation to the Scheme, as may be necessary;
- d. to do all such lawful acts, deeds and things as they may deem necessary and desirable in connection with the approval and sanction of the said Scheme by the High Court of Bombay at Goa. If the dispensation from filing separate proceedings by the Company is not granted by the High Court then to take all steps for calling and holding shareholders' and creditors' meetings and / or obtaining dispensation thereof, and filing confirmation petitions, vakalatnamas, affidavits, pleadings and other applications, documents etc. with such High Court;
- e. to provide all relevant information that may be required by the advisors;
- f. to withdraw, alter, amend, modify or abandon the Scheme at any stage and to do all such lawful acts, deeds and things as they may deem necessary and desirable in connection therewith and incidental thereto;
- g. to approve such actions as may be considered necessary for implementation of the said Scheme after the same is sanctioned by the said High Court including but not limited to authorisation of entries to be made in the books of account in terms of the Scheme, making filings with the Registrar of Companies, and to approve all other actions required for full and effective implementation of the sanctioned Scheme and to remove and resolve all doubts and difficulties and to do all such lawful acts, deeds and things as they may deem necessary and desirable in connection therewith and incidental thereto;
- h. to settle any question or difficulty arising under the Scheme or in regard to its implementation or in any matter connected therewith and may also in their full and absolute discretion, withdraw or abandon the Scheme and/or carry out any modification therein, at any stage of the proceedings; and
- i. to do all such lawful acts, deeds and things as may be necessary or expedient in connection with the Scheme and to sign, execute and deliver all such documents as may be necessary for filing, sanction and implementation of the Scheme with the relevant High Court, if and as required, or the relevant stock exchanges or SEBI or any other governmental or other authority or any person and to comply with directions that may be received from them.

RESOLVED FURTHER THAT the aforesaid persons be and are hereby also jointly and severally authorised for affixation of Common Seal of the Company on any documents, as may be required, to be executed under the Common Seal of the Company."

Certified true copy, For ZUARI AGRO CHEMICALS LIMITED

R.Y. PATIL

Chief General Manager & Company Secretary



SCHEME OF AMALGAMATION

UNDER SECTIONS 391 TO 394 AND OTHER PROVISIONS OF THE COMPANIES ACT, 1956 AND/OR COMPANIES ACT, 2013, AS MAY BE APPLICABLE

OF

ZUARI FERTILISERS AND CHEMICALS LIMITED

(The First Transferor Company)

AND

ZUARI SPECIALITY FERTILISERS LIMITED (formerly known as Zuari Rotem Speciality Fertilisers Limited)

(The Second Transferor Company)

AND

ZUARI AGRI SCIENCES LIMITED

(The Third Transferor Company)

WITH

ZUARI AGRO CHEMICALS LIMITED

(The Transferee Company)

For Zuari Agro Chemicals Ltd.

R.Y. Patil Chief General Manager & Company Secretary

SCHEME OF AMALGAMATION

PREAMBLE

This scheme of amalgamation (hereinafter referred to as the "Scheme") provides for the amalgamation of Zuari Fertilisers and Chemicals Limited, Zuari Speciality Fertilisers Limited and Zuari Agri Sciences Limited with Zuari Agro Chemicals Limited pursuant to the provisions of Sections 391 to 394 of the Companies Act, 1956 and other applicable provisions of the Companies Act, 1956/ Companies Act, 2013. The Scheme also provides for other matters consequential thereto and/or otherwise integrally connected therewith.

A. <u>Description of Companies</u>

- 1.1 Zuari Fertilisers and Chemicals Limited ("ZFCL"), the First Transferor Company
- (a) Incorporation: Zuari Fertilisers and Chemicals Limited (CIN: U24120GA2009PLC006158), an unlisted public company, was incorporated on 11th August 2009 under the Companies Act, 1956. Its registered office is situated at Jai Kisaan Bhawan, Zuarinagar, Goa-403726, India.
- (b) Wholly-owned subsidiary of the Transferee Company: ZFCL is a wholly owned subsidiary of Zuari Agro Chemicals Limited ("ZACL"), the Transferee Company.
- (c) **Business:** ZFCL owns and operates a single super phosphate manufacturing facility at Mahad Industrial Area, District Raigad, Mahad, Maharashtra with a manufacturing capacity of 600 Metric Tonnes per day.
- 1.2 Zuari Speciality Fertilisers Limited (formerly known as Zuari Rotem speciality Fertilizers Limited) ("ZSFL"), the Second Transferor Company
- (a) **Incorporation:** Zuari Speciality Fertilisers Limited (CIN: U01409GA2007PLC005489), an unlisted public company, was incorporated on 15th November 2007 under the Companies Act, 1956. Its registered office is situated at Jai Kisaan Bhawan, Zuarinagar, Goa-403726, India.
- (b) Wholly-owned subsidiary of the Transferee Company: ZSFLis a wholly owned subsidiary of ZACL, the Transferee Company. As on the Appointed Date (as defined hereinafter), ZACL held 50% of the total subscribed, issued and paid up capital of ZSFL. On 11th December 2015, ZSFL has become a wholly owned subsidiary of ZACL.
- (c) **Business**: ZSFL owns and operates a water soluble fertilisers manufacturing facility at Baramati, Maharashtra with manufacturing capacity of 24,000 Metric Tonnes per annum.
- 1.3 Zuari Agri Sciences Limited ("ZASL"), the Third Transferor Company
- (a) Incorporation: Zuari Agri Sciences Limited (CIN: U01122GA1995PLC001751), an unlisted public company, was incorporated on 12th January 1995 under the Companies Act, 1956. Its registered office is situated at Jai Kisaan Bhawan, Zuarinagar, Goa-403726, India.
- (b) Wholly-owned subsidiary of the Transferee Company: ZASL is a wholly owned subsidiary of ZACL, the Transferee Company.



(c) **Business**: ZASL is engaged in production and trading of hybrid seeds and trading in pesticides.

1.4 Zuari Agro Chemicals Limited ("ZACL"), the Transferee Company

- (a) Incorporation: Zuari Agro Chemicals Limited (CIN: L65910GA2009PLC006177), a listed public company, was incorporated on 10th September 2009 under the Companies Act, 1956. Its registered office is situated at Jai Kisaan Bhawan, Zuarinagar, Goa-403726, India.
- (b) **Business**: ZACL produces and trades in urea, complex fertilizers of various grades and also trades in seeds, micro nutrients and speciality fertilisers and has a manufacturing facility for producing urea and complex fertilisers at Zuarinagar, Goa.

B. Purpose and Rationale of the Scheme

- 2FCL, ZSFL and ZASL (collectively referred to as the "Transferor Companies") are wholly owned subsidiaries of ZACL, the Transferee Company. All the companies are part of the same group. ZFCL, ZSFL and ZACL are all engaged in the business relating to fertilisers and ZASL is engaged in the business of production & trading of seeds and trading of pesticides, i.e., all these four companies are engaged in agricultural support businesses which cater to the agricultural sector.
- 1.2 Accordingly, the Board of Directors of the Transferor Companies and the Transferee Company have decided to merge the three Transferor Companies together with their business and undertakings, with the Transferee Company, so as to achieve the following:
- (a) Consolidation of businesses of the Transferor Companies (all of which are wholly-owned subsidiaries of the Transferee Company and all engaged in agricultural support businesses) and the Transferee Company into a single entity which would result in the business activities to be carried out with greater focus and specialisation thus, leading to the objective of achieving sustained growth;
- (b) Enable the shareholders of ZACL to get direct participation in the businesses of its present wholly owned subsidiaries (being ZFCL, ZSFL and ZASL);
- (c) Simplified group and business structure;
- (d) Elimination of multiplicity of the companies leading to synergies in operations, achieving efficiencies and economies of scale and reduction in operational costs, overheads, administrative and other expenditure.
- (e) Enable one consolidated company to provide all agri-inputs to the farmers/ who are the common end-users of products of all four companies, thus, resulting in better marketability of these products which should also assist the farmers to enhance their productivity.
- 1.3 Thus, as a whole, amalgamation of the three Transferor Companies with the Transferee Company in terms of the Scheme will be beneficial for all the four companies, their shareholders, their creditors, employees, customers and all others concerned with the four companies.



C. Parts of the Scheme

The Scheme is divided into following parts:

Part I : Definitions and Interpretations

Part II : Capital Structure

Part III : Amalgamation of the three Transferor Companies with the Transferee

Company

Part IV : Cancellation of Shares of Transferor Companies & Increase of

Authorised Share Capital of Transferee Company

Part V: Accounting treatment in the books of the Transferee Company

Part VI : General terms and conditions



PART I

DEFINITIONS AND INTERPRETATIONS

1.1 <u>Definitions</u>

In addition to the words and expressions defined elsewhere in this Scheme, unless it is contrary or repugnant to the subject, context or meaning thereof, the following words and expressions shall have the meanings as set out hereunder:



- 1.1.1 "Appointed Date" means 1st April 2015 or such other date as the Hon'ble High Court of Bombay at Goa may direct, which shall be the date with effect from which this Scheme shall become effective and with effect from which date the three Transferor Companies shall amalgamate with the Transferee Company in terms of the Scheme, upon the order sanctioning this Scheme becoming effective.
- 1.1.2 **"Board of Directors"** in relation to ZFCL or ZSFL or ZASL or ZACL, as the case may be, means the Board of Directors of the respective companies for the time being and shall include a committee of directors or any person authorised by the Board of Directors or such committee of directors.
- 1.1.3 "Companies Act" means the Companies Act, 1956 or the Companies Act 2013, as the case may be, the rules and regulations made thereunder and include any statutory modifications, re-enactments and amendments thereof.
- 1.1.4 "Effective Date" shall mean the last of the dates on which a certified copy of the order passed by the High Court sanctioning the Scheme, is filed by ZFCL, ZSFL, ZASL and ZACL, respectively, with the Registrar of Companies, Goa, Daman & Diu in terms of Section 394(3) of the Companies Act.
- 1.1.5 **"Financial Statements"** include standalone and consolidated accounts, i.e., balance sheet, statement of profit & loss, cash flow statement and notes to accounts of the Transferor Companies and the Transferee Company, as the context may require.
- 1.1.6 **"Governmental Authority"** means any applicable central, state or local government, legislative body, regulatory or administrative authority, agency or commission or committee or any court, tribunal, board, bureau, instrumentality, judicial or quasi-judicial or arbitral body having jurisdiction over the territory of India.
- 1.1.7 "High Court" means the Hon'ble High Court of Bombay at Goa that has jurisdiction over ZFCL, ZSFL, ZASL and ZACL, and shall include the National Company Law Tribunal or such other forum or authority, that may be vested with requisite powers under the Companies Act, in relation to provisions of sections 391 to 394 of the Companies Act/ corresponding provisions of the Companies Act, 2013 as and when enforced and made applicable, in place of the High Court.
- 1.1.8 "Scheme" means this Scheme of Amalgamation of Zuari Fertilisers and Chemicals Limited, Zuari Speciality Fertilisers Limited and Zuari Agri Sciences Limited with Zuari Agro Chemicals Limited, in its present form, or with any modification(s) made under paragraph 6.4hereof.
- 1.1.9 **"Transferor Companies"** means collectively all the three companies merging into ZACL i.e. ZFCL, ZSFL and ZASL, in terms of the Scheme.
- 1.1.10 "Transferee Company" means Zuari Agro Chemicals Limited.
- (a) "Transferred Undertaking" means and includes the whole of the undertaking of the respective Transferor Companies together, as on the Appointed Date (further details of which are set out in Paragraph 3.2.1hereof), and includes:
 - (i) all assets of the respective Transferor Companies, wherever situated, as are movable in nature, whether present, future or contingent, tangible or intangible, in possession or reversion, corporeal or incorporeal, including without limitation current assets, capital work in progress including any capital expenditure on projects pending commencement of operations



and project expenditure incurred, furniture, fixtures, appliances, accessories, office equipment, communication facilities, installations, vehicles, utilities, actionable claims, earnest monies, security deposits and sundry debtors, bills of exchange, inter corporate deposits, financial assets and accrued benefits thereto, insurance claims recoverable, prepaid expenses, outstanding loans and advances recoverable in cash or in kind or for value to be received (including capital advances), provisions, receivables, funds, cheques and other negotiable instruments, cash and bank balances and deposits including accrued interests thereto with Governmental Authority, other authorities, bodies, customers and other persons, benefits of any bank guarantees, performance guarantees, corporate guarantees, letters of credit and tax related assets (including service tax, input credits, CENVAT credits, value added tax, sales tax, entry tax credits or set-offs and any other tax benefits, exemptions and refunds);

- (ii) all immovable properties (i.e., land together with the buildings and structures standing thereon or under construction) (whether freehold, leasehold, leave and licensed or otherwise) including any tenancies in relation to office space, guest houses and residential premises including those provided to/occupied by the Transferred Employees (as defined hereinafter) and documents of title, rights and easements in relation thereto and all plant and machineries constructed on or embedded or attached to any such immovable properties and all rights, covenants, continuing rights, title and interests in connection with the said immovable properties;
- (iii) all investments of the respective Transferor Companies including in the form of shares, scrips, stocks, bonds, debentures, debenture stock, units or pass through certificates and other securities and instruments, including all rights, interest and entitlement in relation thereto and rights and options exercised and application or subscription made for or in relation thereto ("Investments");
- (iv) all permits, licenses, permissions, approvals, consents, municipal permissions, benefits, registrations, rights, entitlements, certificates, clearances, authorities, allotments, quotas, no-objection certificates and exemptions of the respective Transferor Companies including those relating to privileges, powers, facilities of every kind and description of whatsoever nature and the benefits thereof, including applications made in relation thereto ("Licenses");
- (v) all benefits, entitlements, incentives and concessions under incentive schemes and policies including under customs, excise, service tax, VAT, sales tax and entry tax and income tax laws, subsidy receivables from Government, grants from any Governmental Authority, benefit availed under any incentives scheme of the Government including Package Scheme of Incentives-2013 of the Government of Maharashtra, all other direct tax benefit/ exemptions/ deductions, sales tax deferrals, to the extent statutorily available to the respective Transferor Companies, alongwith associated obligations;
- (vi) all contracts, agreements, memoranda of understanding, bids, tenders, expressions of interest, letters of intent, commitments including to clients, and other third parties, hire and purchase arrangements, other arrangements, undertakings, deeds, bonds, investments and interest in projects undertaken by the respective Transferor Companies, insurance covers and claims, clearances and other instruments of whatsoever nature and description, whether written, oral or otherwise, to which



either of the Transferor Companies are a party, or to the benefit of which the respective Transferor Companies may be eligible ("Contracts"):

- (vii) all intellectual property rights of the respective Transferor Companies, including pending applications (including hardware, software, source codes, parameterization and scripts), registrations, goodwill, logos, trade names, trademarks, service marks, copyrights, patents, technical knowhow, trade secrets, domain names, computer programmes, moral rights, development rights, finished and ongoing research and development programs and all such rights of whatsoever description and nature, whether or not registered, owned or licensed, including any form of intellectual property which is in progress ("Intellectual Property");
- (viii) all employees of the respective Transferor Companies, whether permanent or temporary, engaged in or in relation to the respective Transferor Companies as on the Effective Date and whose services are transferred to the Transferee Companies ("Transferred Employees") and contributions, if any, made towards any provident fund, employees state insurance, gratuity fund, staff welfare scheme or any other special schemes, funds or benefits, existing for the benefit of such Transferred Employees ("Funds"), together with such of the investments made by these Funds, which are referable to such Transferred Employees;
- (ix) all loans, debts, borrowings, obligations, duties, forward contract liability, cash credits, bills discounted, deferred income, contingent liability and liabilities (including present, future and contingent liabilities) pertaining to or arising out of activities or operations of the respective Transferor Companies, including obligations relating to guarantees in respect of borrowings and other guarantees ("Transferred Liabilities");
- all legal (whether civil or criminal), taxation or other proceedings or investigations of whatsoever nature (including those before any Governmental Authority) that pertain to either of the Transferor Companies, initiated by or against the respective Transferor Companies or proceedings or investigations to which either of the Transferor Companies are party to, whether pending as on the Appointed Date or which may be instituted any time in the future ("**Proceedings**");
- (xi) all taxes, duties, cess, etc., that are allocable, referable or related to the respective Transferor Companies, including all credits under Income tax Act, including MAT credit, book losses (if any), all or any refunds, interest due thereon, credits and claims relating thereto; and
- (xii) all books, records, files, papers, engineering and process information, databases, catalogues, quotations, advertising materials, lists of present and former credit, and all other books and records, whether in physical or electronic form, of the respective Transferor Companies.



- 1.1.11 "ZACL" means Zuari Agro Chemicals Limited (CIN: L65910GA2009PLC006177), a listed public company, which was incorporated on 10th September 2009 under the Companies Act having its registered office at Jai Kisaan Bhawan, Zuarinagar, Goa-403726, India.
- 1.1.12 "ZASL" means Zuari Agri Sciences Limited (CIN: U01122GA1995PLC001751), an unlisted public company, which was incorporated on 12th January 1995 under the Companies Act having its registered office at Jai Kisaan Bhawan, Zuarinagar, Goa-403726, India.
- 1.1.13 "ZFCL" means Zuari Fertilisers and Chemicals Limited (CIN: U24120GA2009PLC006158), an unlisted public company, which was incorporated on 11th August 2009 under the Companies Act having its registered office at Jai Kisaan Bhawan, Zuarinagar, Goa-403726, India.
- 1.1.14 "ZSFL" means Zuari Speciality Fertilisers Limited (CIN: U01409GA2007PLC005489), an unlisted public company, which was incorporated on 15th November 2007 under the Companies Act having its registered office at Jai Kisaan Bhawan, Zuarinagar, Goa-403726, India.

1.2 Interpretations

In this Scheme, unless the context otherwise requires:

- 1.2.1 references in this Scheme to "upon this Scheme becoming effective" or "effectiveness of this Scheme" shall mean the Effective Date of the Scheme;
- 1.2.2 references to the singular includes a reference to plural and vice versa and reference to any gender includes a reference to all other genders;
- 1.2.3 reference to persons shall include individuals, bodies corporate (wherever incorporated or un-incorporated), associations and partnerships;
- 1.2.4 headings are inserted for ease of reference only and shall not affect the construction or interpretation of this Scheme;
- 1.2.5 references to a paragraph shall be deemed to be a reference to a paragraph or Schedule of this Scheme;
- 1.2.6 reference to the words 'hereof', 'herein' and 'hereby' and derivatives or similar words refer to this entire Scheme;
- 1.2.7 references to the words "including", "inter alia" or any similar expression, shall be construed as illustrative and shall not limit the sense of the words preceding those terms; and
- 1.2.8 any reference to any statute or statutory provision shall include:
 - (i) all subordinate legislations made from time to time under that provision (whether or not amended, modified, re-enacted or consolidated from time to time) and any retrospective amendment; and
 - (ii) such provision as from time to time amended, modified, re-enacted or consolidated (whether before or after the filing of this Scheme) to the extent such amendment, modification, re-enactment or consolidation applies or is capable of applying to the matters contemplated under this Scheme and (to the extent liability there under may exist or can arise) shall include any past statutory provision (as amended, modified, re-enacted or consolidated from time to time) which the provision referred to has directly or indirectly replaced.



PART II

CAPITAL STRUCTURE

2.1. The capital structure of ZFCL as on 15th December 2015 is set out below:

Share Capital	Amount in Rs.
Authorised share capital comprising of:	dominal distribution di proprieta di construire di constru
2,00,00,000 equity shares of Rs. 10 each	20,00,00,000
2,00,00,000 preference shares of Rs. 10 each	20,00,00,000
Total	40,00,00,000
Issued, Subscribed & Paid-up share capital	
comprising of:	
1,53,50,000 equity shares of Rs. 10 each	15,35,00,000
Total	15,35,00,000

2.2. The capital structure of ZSFL as on 15th December 2015 is set out below:

Total	6,91,50,020
69,15,002 equity shares of Rs. 10 each	6,91,50,020
Issued, Subscribed & Paid-up share c comprising of:	
Total	7,00,00,000
70,00,000 equity shares of Rs. 10 each	7,00,00,000
Authorised share capital comprising of:	
Share Capital	Amount in Rs.

2.3. The capital structure of ZASL as on 15th December 2015 is set out below:

Share Capital	Amount in Rs.
Authorised share capital comprising of:	APLA MARKATARIO INVERTIDAD ARTIGICAS CAM
3,05,00,000equity shares of Rs. 10 each	30,50,00,000
1,45,00,000 preference shares of Rs. 10 each	14,50,00,000
Total	45,00,00,000
Issued, Subscribed & Paid-up share capit comprising of:	
3,04,24,162equity shares of Rs. 10 each	30,42,41,620
75,00,000 preference shares of Rs. 10 each	7,50,00,000
Total	37,92,41,620

2.4. The capital structure of ZACL, the Transferee Company as on 15^{th} December 2015 is set out below:

Share Capital	Amount in Rs.
Authorised share capital comprising of:	
6,50,00,000 equity shares of Rs. 10 each	65,00,00,000
Total	65,00,00,000
Issued, Subscribed & Paid-up share ca	pital
comprising of:	
4,20,58,006 equity shares of Rs. 10 each*	42,05,80,060*
Total	42,05,80,060

^{*} Pursuant to a previous Scheme of Arrangement and Demerger between Zuari Agro Chemicals Limited and Zuari Global Limited ("Demerger Scheme") approved by the Hon'ble High Court of Bombay at Goa, ZACL had issued equity shares as per the share exchange ratio provided in the Demerger Scheme to the



then shareholders of Zuari Global Limited during the financial year ending 31st March, 2013, which is included in the issued, subscribed and paid-up share capital of ZACL mentioned above. Out of these shares, entitlements in respect of 8,051 equity shares have been kept in abeyance pursuant to Section 206A of the Companies Act in accordance with instructions from the Special Court (Trial of Offences relating to Transactions in Securities) Act, 1992 and in respect of shareholders who could not exercise their rights in view of disputes, mistakes, discrepancy in holdings, etc.

2.5. Upto and as on the date of approval of the Scheme by the Board of Directors of ZFCL, ZSFL, ZASL and ZACL respectively, there is no change in the authorised, issued, subscribed and paid-up share capital of the respective companies.



PART III

AMALGAMATION OF TRANSFERORCOMPANIES WITH TRANSFEREE COMPANY

3.1 Transfer & Vesting of the Transferor Companies

Upon the order of the High Court sanctioning the Scheme becoming effective, on and from the Appointed Date, the Transferred Undertaking of each of the Transferor Companies shall, together with all its properties, assets, rights, benefits, interests, liabilities and obligations, subject to the provisions of Paragraph 3.2 hereof in relation to the mode of vesting, and without any further deed or act and in accordance with Sections 391 to 394 of the Companies Act and all other applicable provisions of law, be transferred to and vested in and be deemed to have been transferred to and vested in, the Transferee Company, as a going concern.

3.2 Without prejudice to the generality of the foregoing and to the extent applicable, unless otherwise stated herein, upon the order of the High Court sanctioning this Scheme becoming effective, on and from the Appointed Date:

3.2.1 **Assets**

- (a) In respect of such assets of the respective Transferor Companies as are moveable in nature or are otherwise capable of transfer by delivery of possession, payment or by endorsement and delivery, the same shall stand transferred to and be vested in the Transferee Company and shall become the property of the Transferee Company. The vesting pursuant to this paragraph shall be deemed to have occurred by manual delivery or endorsement, as appropriate to the property being vested and title to the property shall be deemed to have been transferred accordingly, without requiring execution of any deed or instrument of conveyance for the same.
- (b) In respect of such assets of the respective Transferor Companies as are or represent Investments registered and/or held in any form by or beneficial interest wherein is owned by the respective Transferor Companies, the same shall stand transferred/transmitted to and be vested in and/or be deemed to have been transferred/transmitted to and vested in the Transferee Company, together with all rights, benefits and interest therein or attached thereto, without any further act or deed and thereupon the concerned Transferor Company shall cease to be the registered and/or the beneficial owner of such investments. The concerned Transferor Company shall be deemed to be holding such investments for and on behalf of and in trust for and for the benefit of the Transferee Company and all profits or dividends and other rights or benefits accruing/paid/distributed on such investments and all taxes thereon, or losses arising or expenses incurred relating to such investments, shall, for all intent and purposes, be treated as the profits, dividends, rights, benefits, taxes, losses or expenses, as the case may be, of the Transferee Company.
- (c) In respect of such of the moveable assets belonging to the respective Transferor Companies other than those specified in paragraph 3.2.1(a) and (b)hereof, including sundry debtors, outstanding loans and advances, if any, recoverable in cash or in kind or value to be received, bank balances and deposits, if any, the same shall (notwithstanding whether there is any specific provision for transfer of credits, assets or refunds under the applicable laws, wherever applicable), without any further act, instrument or deed by the concerned Transferor Company or the Transferee Company or the need for any endorsements, stand transferred from the concerned Transferor Company to and in favour of the Transferee Company. Any security, lien, encumbrance or charge created over any assets in relation to the loans, debentures or



borrowings or any other dues of the respective Transferor Companies, shall, without any further act or deed, stand transferred to the benefit of the Transferee Company and the Transferee Company will have all the rights of the respective Transferor Companies to enforce such security, lien, encumbrance or charge, by virtue of this Scheme.

(d) All immovable properties of the respective Transferor Companies(i.e., land together with the buildings and structures standing thereon or under construction) (whether freehold, leasehold, leave and licensed or otherwise) including any tenancies in relation to warehouses, office space, guest houses and residential premises including those provided to/occupied by the Transferred Employees and all documents of title, rights and easements in relation thereto and all plant and machineries constructed on or embedded or attached to any such immovable properties and all rights, covenants, continuing rights, title and interest in connection with the said immovable properties, shall stand transferred to and be vested in and be deemed to have been transferred to and vested in the Transferee Company, without any further act or deed done/executed or being required to be done/executed by the respective Transferor Company or the Transferee Company or both. The Transferee Company shall be entitled to exercise and enjoy all rights and privileges attached to the immovable properties and shall be liable to pay the ground rent and taxes and fulfill all obligations and be entitled to all rights in relation to or as applicable to such immovable properties.

3.2.2 Licenses

All Licenses relating to the respective Transferor Companies shall stand transferred to and be vested in the Transferee Company, without any further act or deed done by the concerned Transferor Companies or the Transferee Company and be in full force and effect in favour of the Transferee Company, as if the same were originally given to, issued to or executed in favour of the Transferee Company and the Transferee Company shall be bound by the terms thereof, the obligations and duties thereunder, and the rights and benefits under the same shall be available to the Transferee Company.

3.2.3 Benefits, Entitlements, Incentives and Concessions

All benefits, entitlements, incentives and concessions under incentive schemes and policies that the respective Transferor Companies is entitled to, including under customs, excise, service tax, VAT, sales tax and entry tax and income tax laws, subsidy receivables from Government, grants from any governmental authority, benefit availed under Package Scheme of Incentives-2013 of Government of Maharashtra, direct tax benefit/ exemptions/ deductions, shall, to the extent statutorily available and alongwith associated obligations, stand transferred to and be available to the Transferee Company as if the Transferee Company was originally entitled to all such benefits, entitlements, incentives and concessions.

3.2.4 Contracts

(a) All Contracts of the respective Transferor Companies which are subsisting or having effect immediately before the Effective Date, shall stand transferred to and vested in the Transferee Company and be in full force and effect in favour of the Transferee Company and may be enforced by or against it as fully and effectually as if, instead of the concerned Transferor Companies, the Transferee Company had been a party or beneficiary or obligee thereto.



- (b) Any *inter-se* contracts between any of the Transferor Companies on one hand and the Transferee Company on the other hand shall stand cancelled and cease to operate upon the coming into effect of this Scheme.
- (c) All guarantees provided by any bank in favour of the respective Transferor Companies outstanding as on the Effective Date, shall vest in the Transferee Company and shall enure to the benefit of the Transferee Company and all guarantees issued by the bankers of the respective Transferor Companies at the request of the concerned Transferor Company favouring any third party shall be deemed to have been issued at the request of the Transferee Company and continue in favour of such third party till its maturity or earlier termination.

3.2.5 Intellectual Property

All Intellectual Property of the respective Transferor Companies shall stand transferred to and be vested in the Transferee Company and be in full force and effect in favour of the Transferee Company and may be enforced by or against it as fully and effectually as if, instead of the concerned Transferor Company, the Transferee Company had been a party or beneficiary or obligee thereto.

3.2.6 Transferred Employees

- (a) All Transferred Employees of the respective Transferor Companies shall be deemed to have become the employees and staff of the Transferee Company with effect from the Appointed Date, and shall stand transferred to the Transferee Company without any interruption of service and on terms and conditions no less favourable than those on which they are engaged by the respective Transferor Companies, as on the Effective Date, including in relation to the level of remuneration and contractual and statutory benefit, incentive plans, terminal benefits, gratuity plans, provident plans and any other retirement benefits.
- (b) The Transferee Company agrees that the services of all Transferred Employees with the respective Transferor Companies prior to the transfer, shall be taken into account for the purposes of all benefits to which such Transferred Employees may be eligible, including in relation to the level of remuneration and contractual and statutory benefits, incentive plans, terminal benefits, gratuity plans, provident plans and other retirement benefits and accordingly, shall be reckoned from the date of their respective appointment in the respective Transferor Companies. The Transferee Company undertakes to pay the same, as and when payable under applicable laws.

For avoidance of doubt, in relation to those Transferred Employees for whom the concerned Transferor Company is making contributions to the Government provident fund, the Transferee Company shall stand substituted for the respective Transferor Companies for all purposes whatsoever, including in relation to the obligation to make contributions to such funds in accordance with the provisions of such funds, bye-laws, etc. in respect of the Transferred Employees.

(c) All contributions made by the respective Transferor Companies on behalf of the Transferred Employees and all contributions made by the Transferred Employees including the interests arising thereon, to the Funds and standing to the credit of such Transferred Employees' account with such Funds, shall, upon this Scheme becoming effective, be transferred to the funds maintained by the Transferee Company along with such of the investments made by such Funds which are referable and allocable to the Transferred Employees and the Transferee Company shall stand substituted for the concerned Transferor Company with regard to the obligation to make the said contributions.



- (d) The contributions made by the respective Transferor Companies under applicable law in connection with the Transferred Employees, to the Funds, for the period after the Appointed Date shall be deemed to be contributions made by the Transferee Company.
- (e) The Transferee Company shall continue to abide by the agreement(s) and settlement(s) entered into with the employees by the respective Transferor Companies, if any, in terms of such agreement(s) and settlement(s) subsisting on the Effective Date, in relation to the Transferred Employees.

3.2.7 Transferred Liabilities and Security

- (a) All Transferred Liabilities of the respective Transferor Companies, shall, to the extent they are outstanding as on the Effective Date, without any further act, instrument or deed, stand transferred to and be deemed to be the debts, liabilities, contingent liabilities, duties and obligations, etc., as the case may be, of the Transferee Company and shall be exercised by or against the Transferee Company, as if it had incurred such Transferred Liabilities.
- (b) The Transferee Company alone shall be liable to meet, discharge and satisfy the Transferred Liabilities as the borrower/creditor in respect thereof.
- (c) This Scheme shall not operate to enlarge or extend the security for any of the Transferred Liabilities and the Transferee Company shall not be obliged to create any further or additional securities after the Effective Date, unless otherwise agreed to by the Transferee Company with such secured creditors and subject to the consent and approval of the existing secured creditors of the Transferee Company, if any. Further, this Scheme shall not operate to enlarge or extend the security for any loan, deposit, credit or other facility availed by the Transferee Company, in as much as the security shall not extend to any of the assets forming part of the Transferred Undertakings.
- (d) In so far as the existing security in respect of the Transferred Liabilities is concerned, such security shall, without any further act, instrument or deed, be modified and shall be extended to and shall operate only over the assets forming part of the Transferred Undertakings of the respective Transferor Companies, which have been charged and secured and subsisting as on the Effective Date, in respect of the Transferred Liabilities. Provided that if any of the assets forming part of the Transferred Undertakings of the concerned Transferor Company have not been charged or secured in respect of the Transferred Liabilities, such assets shall remain unencumbered and the existing security referred to above shall not be extended to and shall not operate over such assets.
- (e) It shall not be necessary to obtain the consent of any third party or other person, who is a party to any contract or arrangement by virtue of which such Transferred Liabilities have arisen in order to give effect to the provisions of this paragraph.
- (f) It is expressly provided that, save as mentioned in this paragraph 3.2.7, no other term or condition of the Transferred Liabilities is modified by virtue of this Scheme, except to the extent that such amendment is required by necessary implication.
- (g) The Transferred Liabilities, if any, due or which may at any time in the future become due only *inter-se* the respective Transferor Companies and the Transferee Company, shall stand discharged and there shall be no liability in that behalf on either company and corresponding effect shall be given in the



books of account and records of the Transferee Company, in accordance with Part V of this Scheme.

3.2.8 Legal and other such Proceedings

All Proceedings transferred to the Transferee Company pursuant to the Scheme, shall not abate or be discontinued or in any way be prejudicially affected by reason of the amalgamation of the Transferor Companies or by anything contained in this Scheme and the proceedings shall continue and any prosecution shall be enforced by or against the Transferee Company in the same manner and to the same extent as it would or might have been continued, prosecuted or enforced by or against the respective Transferor Companies, as if this Scheme had not been made. The Transferee Company undertakes to have such Proceedings relating to or in connection with the respective Transferor Companies, initiated by or against the said Transferor Companies, transferred in the name of the Transferee Company as soon as possible, after the Effective Date, and to have the same continued, prosecuted and enforced by or against the Transferee Company. The Transferee Company also undertakes to pay all amounts including interest, penalties, damages, etc., which the respective Transferor Companies may be called upon to pay or secure in respect of any liability or obligation relating to the respective Transferor Companies for the period from the Appointed Date up to the Effective Date and any costs incurred by the respective Transferor Companies in respect of such proceedings started by or against it relatable to the period from the Appointed Date up to the Effective Date upon submission of necessary evidence by the said Transferor Companies to the Transferee Company for making such payment.

3.2.9 Tax Treatment

All taxes, duties, cess, MAT credit, tax related assets (including service tax, input credit, CENVAT, value added tax, sales tax, entry tax etc that are allocable, referable or related to the respective Transferor Companies and payable, whether due or not, upto a day immediately preceding the Appointed Date, including all advance tax payments, tax deducted at source, tax liabilities or any refunds, tax obligations, credit and claims, shall, for all intent and purposes, be treated as the liability or refunds, credit and claims, as the case may be, of the Transferee Company.

3.2.10 Books and Records

All books, records, files, papers, engineering and process information, catalogues, quotations, advertising materials, if any, lists of present and former clients and all other books and records, whether in physical or electronic form, of the respective Transferor Companies, to the extent possible and permitted under applicable laws, be handed over by them to the Transferee Company.

3.3 Conduct of Business

- 3.3.1 With effect from the Appointed Date and upto the Effective Date:
- (a) The respective Transferor Companies shall carry on their respective businesses with reasonable diligence and commercial prudence and in the same manner as it had been doing hitherto;
- (b) The respective Transferor Company shall carry on and shall be deemed to have carried on all their respective business activities and shall hold and stand possessed and shall be deemed to have held and stood possessed of all the said



assets, rights, title, interests, authorities, Contracts, investments and decisions, benefits for and on account of and in trust for the Transferee Company;

- (c) All obligations, liabilities, duties and commitments attached, related or pertaining to the respective Transferor Companies shall be undertaken and shall be deemed to have been undertaken for and on account of and in trust for the Transferee Company; and
- (d) All the profits and incomes accruing or arising to the respective Transferor Companies and all expenditure or losses arising or incurred by the respective Transferor Companies shall, for all purposes, be treated and be deemed to be the profits and incomes or expenditures and losses, as the case may be, of the Transferee Company.
- 3.3.2 All assets acquired, leased or licensed, Licenses obtained, benefits, entitlements, incentives and concessions granted, Contracts entered into, Intellectual Property developed or registered or applications made thereto, Transferred Liabilities incurred and Proceedings initiated or made party to, between the Appointed Date and till the Effective Date by the respective Transferor Companies shall be deemed to be transferred and vested in the Transferee Company. For avoidance of doubt, where any of the Transferred Liabilities as on the Appointed Date (deemed to have been transferred to the Transferee Company) have been discharged by either of the Transferor Companies on or after the Appointed Date but before the Effective Date, such discharge shall be deemed to have been for and on behalf of the Transferee Company for all intent and purposes and under all applicable laws. Further, in connection with any transactions between any of the Transferor Companies and the Transferee Company between the Appointed Date and upto the Effective date, if any service tax has been paid by the Transferor Companies, then upon the Scheme coming into effect, the Transferee Company shall be entitled to claim refund of such service tax paid by the Transferor Companies.
- 3.3.3 With effect from the Effective Date, the Transferee Company shall carry on and shall be authorised to carry on the business of the respective Transferor Companies and till such time as the name of account holder in the respective bank accounts of the respective Transferor Companies is substituted by the bank in the name of the Transferee Company, the Transferee Company shall be entitled to operate such bank accounts of the respective Transferor Companies, in its name, in so far as may be necessary.
- 3.3.4 Without prejudice to the other provisions of this Scheme and notwithstanding the fact that vesting of the respective Transferor Companies occurs by virtue of Part III of this Scheme itself, the Transferee Company may, at any time after the Effective Date, in accordance with the provisions hereof, if so required under applicable law or otherwise, give notice in such form, as may be required or as it may deem fit and proper or enter into or execute deeds (including deeds of adherence), confirmations, novations, declarations or other writings or documents as may be necessary and carry out and perform all such formalities and compliances, for and on behalf of the concerned Transferor Company, including, with or in favour of and required by (i) any party to any Contract to which the respective Transferor Companies is a party; or (ii) any Governmental Authority or non-government authority, in order to give formal effect to the provisions of this Scheme. Provided however, that execution of any confirmation or novation or other writings or arrangements shall in no event postpone the giving effect to this Scheme from the Effective Date.
- 3.3.5 To the extent possible, pending sanction of this Scheme, the respective Transferor Companies or the Transferee Company shall be entitled to apply to the relevant Governmental Authorities and other third parties concerned, as



may be necessary under any law or contract for transfer or modification of such consents, approvals and sanctions which the Transferee Company may require to own and carry on the business of the respective Transferor Companies with effect from the Effective Date and subject to this Scheme being sanctioned by the High Court.

3.3.6 For the purpose of giving effect to the order passed under Sections 391 to 394 of the Companies Act in respect of this Scheme by the High Court, the Transferee Company shall, upon the Scheme becoming effective, be entitled to get the record of the change in the legal right(s) standing in the name of the respective Transferor Companies, in its favour in accordance with such order and the provisions of Sections 391 to 394 of the Companies Act.

3.4 Saving of Concluded Transactions

The transfer and vesting of the Transferor Companies with and into the Transferee Company under Part III of the Scheme, shall not affect any transaction or proceedings already completed or liabilities incurred by each of the Transferor Companies, either prior to or on or after the Appointed Date till the Effective Date, to the end and intent that the Transferee Company shall accept and adopt all acts, deeds and things done and executed by or on behalf of the respective Transferor Companies in respect thereto as acts, deeds and things done and executed by and on behalf of itself.

3.5 <u>Dissolution of Transferor Companies</u>

Upon this Scheme becoming effective, ZFCL, ZSFL and ZASL shall stand dissolved without being wound-up.



PART IV

CANCELLATION OF SHARES OF TRANSFEROR COMPANIES& INCREASE OF AUTHORISED SHARE CAPITAL OF TRANSFEREE COMPANY

4.1 <u>Cancellation of Shares of Transferor Companies</u>

4.1.1 The Transferor Companies are wholly owned subsidiaries of Transferee Company and therefore upon amalgamation of Transferor Companies with Transferee Company in terms of the Scheme becoming effective, the entire paid-up share capital (i.e., equity share capital and preference share capital, if any) of the Transferor Companies held by the Transferee Company shall without any act or deed stand automatically cancelled and be extinguished and in lieu thereof and the Transferee Company shall not be required to issue and / or allot any shares to the members of the Transferor Companies.

4.2 Increase of authorised share capital of the Transferee Company

- 4.2.1 Upon this Scheme becoming effective and upon the transfer and vesting of ZFCL, ZSFL and ZASL into ZACL pursuant to this Scheme, the entire authorised share capital of ZFCL equal to Rs. 40,00,00,000 (divided into 2,00,00,000 equity shares of Rs. 10 each and 2,00,00,000 preference shares of Rs. 10 each), the entire authorised share capital of ZSFL equal to Rs. 7,00,00,000 (divided into 70,00,000 equity shares of Rs. 10 each) and that of ZASL equal to Rs. 45,00,00,000 (divided into 3,05,00,000 equity shares of Rs. 10 each and 1,45,00,000 preference shares of Rs. 10 each) shall stand merged with the authorised share capital of the Transferee Company.
- 4.2.2 Thus, the authorised share capital of the Transferee Company of Rs.65,00,00,000 comprising of Equity Share Capital of Rs.65,00,00,000 divided into 6,50,00,000 Equity Shares of the face value of Rs.10/- each shall stand increased by Rs.92,00,00,000 to Rs.157,00,000 (divided into Equity Share Capital of Rs.122,50,00,000 consisting of 12,25,00,000 Equity Shares of the face value of Rs.10 each and Preference Share Capital of Rs. 34,50,00,000 consisting of 3,45,00,000 Preference Shares of the face value of Rs.10/- each.)
- 4.2.3 Accordingly, the authorised share capital of the Transferee Company shall stand increased by an amount of Rs. 92,00,00,000 and Clause V of the Memorandum of Association of ZACL (relating to the authorized share capital) shall, without any further act, instrument or deed, be and stand altered, modified and amended pursuant to Sections 13 and 61 of the Companies Act, 2013 and Section 394 and other applicable provisions of the Companies Act as the case may be and be replaced by the following clause:

"The Authorised Share Capital of the Company is Rs.157,00,00,000 (Rupees One hundred and fifty seven crores) divided into Equity Share Capital of Rs.122,50,00,000 (Rupees One hundred and twenty two crores fifty lakhs) consisting of 12,50,00,000 (Twelve crores fifty lacs) Equity Shares of the face value of Rs.10 (Rupees Ten) each and Preference Share Capital of Rs. 34,50,00,000 (Rupees Thirty four crores fifty lakhs) consisting of 3,45,00,000 (Three crores forty five lakhs) Preference Shares of the face value of Rs.10/-(Rupees Ten) each with power to increase and reduce the capital of the Company and to divide the shares in the capital for the time being into several classes and attach thereto respectively such preferential qualified or special rights, privilege or conditions as may be determined by or in accordance with the Articles of the Company for the time being and to vary, modify or abrogate any such rights, privileges or conditions in such manner as may be permitted by the Act or provided by the Articles of the Company for the time being."



4.2.4 The stamp duty or filing fees paid on the authorised share capital of each of the Transferor Companies is permitted to be utilized and applied towards the increase in the authorised share capital of the Transferee Company in accordance with this paragraph 4.2and no additional stamp duty shall be payable and no additional fee shall be payable to any regulatory authorities in relation to such increase in the authorised share capital of the Transferee Company. The Transferee Company shall file the requisite documentation with the relevant Registrar of Companies, which has jurisdiction over the Transferee Company, for the increase of the authorised share capital of the Transferee Company as aforesaid. It is hereby clarified that for the purposes of increasing the authorised share capital in accordance with this paragraph 4.2, the sanction of the High Court shall be deemed to be sufficient for the purposes of effecting this amendment and that no further approval or resolution under any applicable provisions of the Companies Act, 2013 would be required to be separately passed.



PART V

ACCOUNTING TREATMENT IN THE BOOKS OF TRANSFEREE COMPANY

- 5.1 Accounting treatment in respect of amalgamation of ZSFL, the Second Transferor Company, with ZACL, the Transferee Company
- 5.1.1 Accounting for the amalgamation of ZSFL (the "Second Transferor Company") and treatment of goodwill/ reserves, if any, in the Financial Statements of the Transferee Company shall be as per "purchase method" in accordance with the provisions of Accounting Standard 14 "Accounting for Amalgamations" (AS-14) as notified under the Companies Act, 1956 (which continue to be applicable in respect of Section 133 of the Companies Act, 2013 in terms of General Circulars 15/2013 dated September 13, 2013 of the Ministry of Corporate Affairs). Accordingly, upon the Scheme coming into effect, with effect from the Appointed Date:
- (a) The Transferee Company shall record the assets and liabilities relating to Transferred Undertaking of ZSFL, the Second Transferor Company, vested in it pursuant to this Scheme, at their existing carrying amounts at the close of the business of the day immediately preceding the Appointed Date.
- (b) Any inter-company payables or receivables (including loans, advances, debtors, investment in ZSFL, the Second Transferor Company) shall be and stand cancelled.
- (c) The difference, if any, between the value of assets and value of the liabilities pertaining to Transferred Undertaking of ZSFL, the Second Transferor Company, after making adjustments as mentioned in Clause 5.1.1 (b) above, shall be treated as "Goodwill" in case of debit balance and "Capital Reserve" in case of a credit balance.
- (d) In case of any differences in the accounting policies between ZSFL, the Second Transferor Company, and ZACL, the Transferee Company, the impact of the same till the Appointed Date will be quantified and the same shall be appropriately adjusted and reported in accordance with applicable accounting standards notified under the Companies Act, 1956 or Companies Act, 2013, as applicable, so as to ensure that the financial statements of Transferee Company reflect the financial position on the basis of consistent accounting policies.
- 5.1.2 Notwithstanding anything mentioned in Paragraph 5.1.1 above, the Board of Directors of Transferee Company, is authorised to account for any of the above mentioned transactions balances in accordance with the applicable accounting standards and generally accepted accounting principles.
- 5.2 Accounting treatment in respect of amalgamation of First Transferor Company and Third Transferor Company with Transferee Company
- 5.2.1 Accounting for the amalgamation of ZFCL (the "First Transferor Company"), and ZASL (the "Third Transferor Company"), and treatment of reserves, if any, in the Financial Statements of the Transferee Company shall be as per "pooling of interest method" in accordance with the provisions of Accounting Standard 14 "Accounting for Amalgamations" (AS-14) as notified under the Companies Act, 1956 (which continue to be applicable in respect of Section 133 of the Companies Act, 2013 in terms of General Circulars 15/2013 dated September 13, 2013 of the Ministry of Corporate Affairs). Accordingly, upon the Scheme coming into effect, with effect from Appointed Date:



- (a) Transferee Company shall record the assets, liabilities and reserves relating to Transferred Undertaking of First Transferor Company and Third Transferor Company vested in it pursuant to this Scheme, at their respective carrying amounts at the close of the business of the day immediately preceding the Appointed Date.
- (b) Any inter-company payables or receivables (including loans, advances, debtors, etc) shall be and stand cancelled.
- (c) The difference between the investment in the financial statements of the Transferee Company in the First Transferor Company and the Third Transferor Company and the amount of paid-up share capital of the First Transferor Company and Third Transferor Company, respectively, shall be adjusted against the business reconstruction reserve in the books of the Transferee Company.
- (d) In case of any differences in the accounting policies between First Transferor Company and/or Third Transferor Company as compared to ZACL, the impact of the same till the Appointed Date will be quantified and the same shall be appropriately adjusted and reported in accordance with applicable accounting standards notified under the Companies Act, 1956 or Companies Act, 2013, as applicable, so as to ensure that the financial statements of Transferee Company reflect the financial position on the basis of consistent accounting policies.
- 5.2.2 Notwithstanding anything mentioned in Paragraph 5.2.1 above, the Board of Directors of the Transferee Company are authorised to account for any of the above mentioned transactions balances in accordance with the applicable accounting standards and generally accepted accounting principles.



PART VI

GENERAL TERMS AND CONDITIONS

6.1. Application(s) to the High Court

6.1.1 The respective Transferor Companies shall make, as applicable, joint or separate applications/petitions under Section 391 to 394 and other applicable provisions of the Companies Act to the High Court, as necessary, inter alia, to seek orders for dispensing with or for convening, holding or conducting of the meetings of their respective shareholders and creditors, sanctioning of this Scheme and for consequent actions including for dissolution of the Transferor Companies without winding up and further applications/petitions under Sections 391 to 394 and other applicable provisions of the Companies Act including for sanction/confirmation/clarification of the Scheme or connected therewith, as necessary.

6.2. Revision of accounts and tax filings, modification of charge

- 6.2.1 Upon this Scheme becoming effective and from the Appointed Date, the Transferee Company is expressly permitted to revise and file its income tax returns and other statutory returns, including tax deducted at source returns, services tax returns, excise tax returns, sales tax and value added tax returns, as may be applicable and has expressly reserved the right to make such provisions in its returns and to claim refunds or credits etc, if any. Such returns may be revised and filed notwithstanding that the statutory period for such revision and filing may have lapsed.
- 6.2.2 Filing of the certified copy of the order of the High Court sanctioning this Scheme with the relevant Registrar of Companies shall be deemed to be sufficient for creating or modifying the charges in favour of the secured creditors, if any, of the respective Transferor Companies, as required as per the provisions of this Scheme.

6.3. Tax neutrality

- 6.3.1 The amalgamation in accordance with this Scheme shall be pursuant to and in compliance with the provisions of Section 2(1B) of the Income-tax Act, 1961, or any modification or re-enactment thereof.
- 6.3.2 If any terms or provisions of this Scheme are found to be or interpreted to be inconsistent with any of the said provisions at a later date, whether as a result of any amendment of law or any judicial or executive interpretation or for any other reason whatsoever, the Scheme shall then stand modified to the extent determined necessary to comply with the said provisions. Such modification will, however, not affect other parts of this Scheme.

6.4. Modifications and Amendments to the Scheme

- 6.4.1 Notwithstanding anything to the contrary contained in this Scheme, the respective Transferor Companies and the Transferee Company (acting through their respective Board of Directors or a committee thereof or authorised representatives) may make or assent, from time to time, to any modifications, amendments, clarifications or confirmations to this Scheme, which they deem necessary and expedient or beneficial to the interests of the stakeholders and the High Court.
- 6.4.2 The respective Transferor Companies and the Transferee Company (acting through their respective Board of Directors or a committee thereof or authorised



representatives) shall be authorised to take all such steps and give such directions, as may be necessary, desirable or proper, to resolve any doubts, difficulties or questions that may arise in regard to and of the meaning or interpretation of this Scheme or implementation thereof or in any manner whatsoever connected therewith, whether by reason of any directive or orders of the High Court or any other authorities or otherwise, howsoever arising out of or under or by virtue of this Scheme or any matter concerned or connected therewith and to do and execute all acts, deeds, matters and things necessary for giving effect to this Scheme.

6.4.3 For the purpose of giving effect to this Scheme or to any modifications or amendments thereof or additions thereto, the delegate of the respective Transferor Companies and the Transferee Company may give and are hereby authorised to determine and give all such directions as are necessary and such determination or directions, as the case may be, shall be binding on all parties, in the same manner as if the same were specifically incorporated in this Scheme.

6.5. Conditionality of the Scheme

- 6.5.1 This Scheme is conditional upon and subject to the following:
 - (a) this Scheme being sanctioned by the High Court; and
 - (b) certified copies of the orders of the High court sanctioning the Scheme being filed by the respective Transferor Companies and the Transferee Company, with the Registrar of Companies, Goa, Daman & Diu.
- 6.5.2 Notwithstanding anything to the contrary contained herein, the non-receipt of any sanctions or approvals for transfer of a particular asset or liability forming part of either of the Transferor Companies to the Transferee Company pursuant to this Scheme, shall not affect the effectiveness of this Scheme, if the Board of Directors of the respective Transferor Companies and the Transferee Company so decide.
- 6.5.3 On the sanction of this Scheme and upon this Scheme becoming effective, the following shall be deemed to have occurred on the Appointed Date and become effective and operative only in the sequence and in the order mentioned hereunder:
 - (a) amalgamation of ZFCL, ZSFL and ZASL and transfer and vesting thereof in ZACL;
 - (b) transfer of the authorised share capital of ZFCL, ZSFL and ZASL to ZACL and consequential increase in the authorised share capital of the Transferee Company (in accordance with paragraph 4.2 hereof).

6.6. Revocation and withdrawal of this Scheme

The Board of Directors of the respective Transferor Companies and the Transferee Company shall be entitled to revoke, cancel, withdraw and declare this Scheme to be of no effect at any stage, but before the Effective date, and where applicable re-file, at any stage in case (a) this Scheme is not approved by the High Court or if any other consents, approvals, permissions, resolutions, agreements, sanctions and conditions required for giving effect to this Scheme are not received or delayed; (b) any condition or modification imposed by the High Court and/or any other authority is not acceptable; (c) the coming into effect of this Scheme in terms of the provisions hereof or filing of the drawn up order(s) with any Governmental Authority could have adverse implication on



either of the Transferor Companies and/or the Transferee Company; or (d) for any other reason whatsoever, and do all such acts, deeds and things as they may deem necessary and desirable in connection therewith and incidental thereto. On revocation, cancellation or withdrawal, this Scheme shall stand revoked, cancelled or withdrawn and be of no effect and in that event, no rights and liabilities whatsoever shall accrue to or be incurred *inter se* between the respective Transferor Companies and the Transferee Company or their respective shareholders or creditors or employees or any other person, save and except in respect of any act or deed done prior thereto as is contemplated hereunder or as to any right, liability or obligation which has arisen or accrued pursuant thereto and which shall be governed and be preserved or worked out in accordance with the applicable law and in such case, each party shall bear its own costs, unless otherwise mutually agreed.

6.7. Severability

If any part of this Scheme is held invalid, ruled illegal by any court of competent jurisdiction, or becomes unenforceable for any reason, whether under present or future laws, then it is the intention of both the Transferor Companies and the Transferee Company that such part of the Scheme shall be severable from the remainder of this Scheme and this Scheme shall not be affected thereby, unless the deletion of such part of the Scheme shall causes this Scheme to become materially adverse to either the Transferoe Company or the Transferor Companies, in which case the respective Transferor Companies and the Transferee Company shall attempt to bring about a modification in this Scheme, as will best preserve for the parties the benefits and obligations of this Scheme, including but not limited to such part of the Scheme.

6.8. Stamp Duty

The registered office of each of the Transferor Companies and the Transferee Company is located in Goa, where The Indian Stamp (Goa, Daman and Diu Amendment) Act, 1968, as amended, ("Stamp Act") would be applicable. The Stamp Act had been amended in 2013 to include the order made by the High Court under section 394 of the Companies Act in respect of amalgamation or reconstruction of companies by which property, whether, movable or immovable, or any estate or interest in any property is transferred to, or vested in, any other person within the ambit of conveyance clause.

The corresponding clause of conveyance in the Stamp Act levies stamp duty based on the amount or value of the consideration for such conveyance as set forth therein.

Since the underlying Scheme involves amalgamation of wholly owned subsidiaries (Transferor Companies) with its parent (Transferee Company) no consideration is issued/ paid. Hence, no stamp duty is payable in respect of transfer of properties as a part of this Scheme.

6.9. Mutation of property

Upon the Scheme coming into effect and with effect from the Appointed Date, the title to the immovable properties of the Transferred Undertakings shall be deemed to have been mutated and recognised as that of the Transferee Company and the mere filing of the certified true copy of the vesting order of the Court sanctioning the Scheme with the appropriate Registrar or Sub-registrar of Assurances or with the relevant Government agencies shall suffice as record of continuing title of the immovable properties of the Transferred Undertakings with the Transferee Company pursuant to the Scheme becoming effective and shall constitute a deemed mutation and substitution thereof.



6.10. Dividend

- 6.10.1. The respective Transferor Companies and the Transferee Company shall be entitled to declare and pay dividends, whether interim or final, to their respective shareholders, as may be decided by their respective Board of Directors, in respect of the accounting period prior to the Effective Date.
- 6.10.2. It is clarified that the aforesaid provisions in respect of declaration of dividends is an enabling provision only and shall not be deemed to confer any right on any shareholder of either of the Transferor Companies or the Transferee Company to demand or claim any dividends, which subject to the provisions of the Companies Act (or Companies Act, 2013, as applicable), shall be entirely at the discretion of the Board of Directors of the respective Transferor Companies and the Transferee Company, as the case may be, subject to such approval of the respective shareholders, as may be required.

6.11. Costs and expenses

All costs, expenses, charges, taxes, fees and all other expenses, if any, including stamp duty and registration charges, if any, arising out of or incurred in carrying out and implementing the terms of this Scheme and the incidentals thereto shall be borne and paid by the Transferee Company.





REPORT OF THE AUDIT COMMITTEE OF ZUARI AGRO CHEMICALS LIMITED RECOMMENDING THE DRAFT SCHEME OF AMALGAMATION OF ZUARI FERTILISERS AND CHEMICALS LIMITED, ZUARI ROTEM SPECIALITY FERTILIZERS LIMITED AND ZUARI AGRI SCIENCES LIMITED WITH ZUARI AGRO CHEMICALS LIMITED

Members present:

Mr. Marco Wadia - Chairman

Mr. J.N. Godbole - Member

Mr. N. Suresh Krishnan- Member

In Attendance:

Mr. R.Y. Patil - Chief General Manager & Company Secretary

Invitees:

Mr. Kapil Mehan- Managing Director

Mr. V. Seshadri - Vice President-Finance

1. Preamble and Background

A draft scheme of amalgamation of Zuari Fertilisers and Chemicals Limited ("ZFCL"), Zuari Rotem Speciality Fertilizers Limited ("ZRSFL") and Zuari Agri Sciences Limited ("ZASL") with Zuari Agro Chemicals Limited ("ZACL" or "Company") under Sections 391 to 394 of the Companies Act, 1956, as amended, and the corresponding provisions of the Companies Act, 2013 upon their notification (including any statutory modifications(s) or re-enactment(s) thereof) and other applicable legal provisions ("Draft Scheme") was placed before the Audit Committee of the Board of Directors of ZACL ("Audit Committee"), at their meeting held on 29th December, 2015, by the management of ZACL for consideration and, if thought fit, to recommend the Draft Scheme to the Board of Directors of ZACL.

The Securities and Exchange Board of India ("SEBI") vide its Circular No. CIR/CFD/CMD/16/2015 dated 30th November, 2015 ("SEBI Circular"), has amongst other requirements, sought a report from the Audit Committee of listed companies recommending the draft scheme.

Pursuant to and in compliance of the SEBI Circular, the Audit Committee at their meeting held on 29th December, 2015 has examined the following documents, amongst others:

1. Draft Scheme;

2. Fairness Opinion by ICICI Securities Limited (Category I SEBI registered Merchant

Banker); and

3. Certificate from M/s. S. R. Batliboi& Co. LLP, Statutory Auditors of the Company, in terms of Regulation 37 of the SEBI (Listing Obligations and Disclosure Requirements) Regulations, 2015 read with Para 5.a of Annexure I of the SEBI Circular confirming that the accounting treatment contained in the Draft Scheme is in compliance with SEBI (Listing Obligations and Disclosure Requirements) Regulations, 2015 and





1 | 3

ZUARI AGRO CHEMICALS LIMITED

(Formerly known as Zuari Holdings Limited)

Registered Office: Jai kisaan Bhawan, Zuarinagar, Goa - 403 726, India.

Telephone: (0832) 2592180, 2592181 CIN - U65910GA2009PLC008177

circulars issued there under and all the applicable Accounting Standards notified by the Central Government under the Companies Act, 2013.

Since ZFCL, ZRSFL and ZASL are wholly owned subsidiaries of the Company, the Company owns 100% of the paid up capital of ZFCL, ZRSFL and ZASL and as a result of amalgamation, the shares held by the Company in ZFCL, ZRSFL and ZASL will stand cancelled, with no issue of shares or payment of other consideration by the Company to the shareholders of ZFCL, ZRSFL and ZASL (which is the Company itself).

Since there will be no change in the shareholding pattern (pre and post amalgamation) of the Company, thus, valuation report pursuant to the Para I.A.4 of Annexure I of SEBI Circular from an independent Chartered Accountant will not be required.

The recommendation of the Audit Committee is given below in this report.

2. Salient features of the Draft Scheme

The following points were noted by the Audit Committee at its meeting held on 29th December, 2015:

1. The Draft Scheme provides for the merger of ZFCL, ZRSFL and ZASL (wholly-owned subsidiaries of the Company) with the Company ("Merger").

2. The appointed date of the Merger is 1st April, 2015 or such other date as may be

decided by the High Court.

3. ZFCL, ZRSFL and ZASL being the wholly-owned subsidiaries of the Company, no shares to be issued pursuant to the amalgamation and the shares held by the Company will be

4. Pursuant to the Merger coming into effect, ZFCL, ZRSFL and ZASL will get merged into the Company and all the assets, liabilities, contracts, licenses, benefits, employees and entire undertaking of ZFCL, ZRSFL and ZASL will get transferred to the Company.

5. Upon the Scheme coming into effect, ZFCL, ZRSFL and ZASL will get dissolved without

6. The Draft Scheme does not adversely affect any of the rights of the shareholders or employees or creditors of the Company.

3. Rationale of the Scheme

The Audit Committee at its meeting held on 29th December, 2015 noted the background and rationale for the said Scheme. The rationale of the Scheme is as under:

- 1. ZFCL, ZRSFL and ZASL (collectively referred to as the "Transferor Companies") are wholly owned subsidiaries of ZACL, ("Transferee Company"). All the companies are part of the same group. ZFCL, ZRSFL and ZACL are all engaged in the business relating to fertilisers and ZASL is engaged in the business of production & trading of seeds and trading of pesticides, i.e., all these four companies are engaged in agricultural support businesses which cater to the agricultural sector.
- 2. Accordingly, the merger of the Transferor Companies with the Transferee Company will have, amongst others, the following benefits:

- (a) Consolidation of businesses of the Transferor Companies (all of which are wholly-owned subsidiaries of the Transferee Company and are all engaged in agricultural support businesses) and the Transferee Company into a single entity which would result in the business activities to be carried out with greater focus and specialization thus, leading to the objective of achieving sustained growth;
- (b) Enable the shareholders of ZACL to get direct participation in the businesses of its present wholly owned subsidiaries (being ZFCL, ZRSFL and ZASL);
- (c) Simplified group and business structure;
- (d) Elimination of multiplicity of the companies leading to synergies in operations, achieving efficiencies and economies of scale and reduction in operational costs, overheads, administrative and other expenditure.
- (e) Enable one consolidated company to provide all agri-inputs to the farmers/ who are the common end-users of products of all four companies, thus, resulting in better marketability of these products which should also assist the farmers to enhance their productivity.
- 3. Thus, as a whole, amalgamation of the three Transferor Companies with the Transferee Company in terms of the Scheme will be beneficial for all the four companies, their shareholders, their creditors, employees, customers and all others concerned with the four companies.

4. Recommendation of the Audit Committee

Place: Gurgaon

Date: 29-12-2015

The Audit Committee, after perusal, deliberation and review of the provisions of the Draft Scheme along with the Fairness Opinion and other documents listed above do hereby unanimously recommend the Draft Scheme (inter-alia, taking into consideration that there would not be any issuance of shares and consequently no valuation process is required) for favorable consideration by the Board of Directors of the Company, SEBI, the BSE Limited and National Stock Exchange of India Limited.

For ZUARI AGRO CHEMICALS LIMITED

M. Q. Q. Mosp

Marco Wadia Chairman Of the Audit Committee



PICICI Securities

December 28, 2015

To.

The Board of Directors
Zuari Agro Chemicals Limited
5th Floor, Global Business Park, Tower A,
M. G. Road, Sector 26, Gurgaon - 122 002, Haryana

Sub: Fairness opinion on the proposed emalgamation of Zuari Fertilisers and Chemical Limited, Zuari Rotem Speciality Fertilizers Limited and Zuari Agri Sciences Limited with Zuari Agro Chemicals Limited

This has reference to our engagement letter wherein Zuari Agro Chemicals Limited (hereinafter referred to as "you" or "the Company" or "ZACL") has requested ICICI Securities ("I-Sec") to provide fairness opinion on its proposed amalgamation of Zuari Fertilisers and Chemical Limited (hereinafter referred to as "ZFCL"), Zuari Rotem Speciality Fertilizers Limited (hereinafter referred to as "ZRSFL") and Zuari Agri Sciences Limited (hereinafter referred to as "ZASL") with Zuari Agro Chemicals Limited.

BACKGROUND, PURPOSE AND USE OF THIS REPORT

We understand that the managements of Zuari Fertilisers and Chemical Limited, Zuari Rotem Speciality Fertilizers Limited, Zuari Agri Sciences Limited and Zuari Agro Chemicals Limited (referred to as "Companies") are proposing a Scheme of Amalgamation between ZACL, ZFCL, ZRSFL, ZASL and their respective shareholders, with effect from the Appointed Date of April 1,2015. This is proposed to be achieved by a Scheme of Amalgamation under the provisions of Sections 391-394 and other provisions of the Companies Act, 1956 and/or companies act, 2013 as may be applicable (hereinafter referred to as the "Scheme of Amalgamation"). As part of the proposed scheme ZFCL, ZRFSL and ZASL would be amalgamated with ZACL and cease to exist. As stated in the draft scheme of amalgamation, the entire issued, subscribed and paid up share capital of ZFCL, ZRFSL and ZASL shall stand cancelled and extinguished pursuant to the implementation of this scheme and ZACL would not be required to issue and allot any shares to the shareholders of ZFCL, ZRFSL and ZASL

This report is intended only for the sole use and information of the Company, and only in connection with the Amalgamation including for the purpose of obtaining judicial and regulatory approvals for the Amalgamation. We are not responsible in any way to any other person / party for any decision of such person or party based on this report. Any person / party intending to provide finance / invest in the shares / business of any of the Companies or their subsidiaries/joint ventures/associates shall do so after seeking their own professional advice and after carrying out their own due diligence procedures to ensure that they are

Member of National Stock Exchange of India Ltd. 6 Bombay Stock Exchange Etd.
Capital Market: NSE Regn. No. INB 230773037, BSE Regn. No. INB 010773035
Currency Derivatives: NSE Regn. No. INF 230773037
CIN No.: U67120MH1995PLC085241

ICICI Securities Limited Registered Office (Institutional); ICICI Centre, H. T. Parekh Marg, Churchgate, Mumbal 400 020, India. Tel (91 22) 2288 2460/70 Fax (91 22) 2282 6580

Corporate Office (Retall); Shree Sawan Knowledge Park, Plot No. D-507, T.T.C. Ind. Area, M.(D.C.Turbhe, Navi Mumbel - 400 708 Tel. (91 22) 4070 1000 Fax (91 22) 4070 1022

Name of Compliance Officer (Broking Operations): Ms. Memta Jayaram Shetty Email Address: complianceofficer@icicisecurities.com / Tel (91 22) 4070 1000 Website Address: www.icicisecurities.com / www.icicidirect.com





making an informed decision. It is hereby notified that any reproduction, copying or otherwise quoting of this report or any part thereof, other than in connection with the Amalgamation as aforesaid can be done only with our prior permission in writing. We acknowledge that this report will be shared to the extent as may be required, with the relevant High Court, stock exchanges, advisors of the Companies in relation to the Scheme, as well as with the statutory authorities.

SOURCES OF INFORMATION

In arriving at the opinion set forth below, we have relied on:

- (a) Discussions with management of Companies regarding the Draft Scheme of Amalgamation, Capital Structure and shareholding
- (b) Information, discussions (including orally) and documents as provided by Companies for purpose of this engagement
- (c) Financial Statements of ZASL for the year ended 31 March 2015
- (d) Shareholding pattern of ZASL as on 24 December 2015
- (e) Financial Statements of ZFCL for the year ended 31 March 2015, 31 March 2014 and 31 March 2013
- (f) Shareholding pattern of ZFCL as on 24 December 2015
- (g) Financial Statements of ZRSFL for the year ended 31 March 2015, 31 March 2014 and 31 March 2013
- (h) Shareholding pattern of ZRFSL
- (i) Financial information to the extent available in the public domain

SCOPE LIMITATIONS

Our report is subject to the scope limitations detailed hereinafter. As such the report is to be read in totality, and not in parts, in conjunction with the relevant documents referred to therein.

Our work does not constitute an audit, due diligence or certification of the historical financial statements including the working results of the Companies or their businesses referred to in this report. Accordingly, we are unable to and do not express an opinion on the accuracy of any financial information referred to in this report.

Our analysis and results are specific to the purpose of the exercise of giving our fairness opinion for the consideration under the Proposed Amalgamation. It may not be valid for any other purpose or if done on behalf of any other entity.

Our analysis and results are also specific to the date of this report and based on information as at December 28, 2015. An exercise of this nature involves consideration of various factors. This report is issued on the understanding that the Companies have drawn our attention to all the matters, which they are aware of concerning the financial position of the Companies, their businesses, and any other matter, which may have an impact on our opinion for the Proposed Amalgamation, including any significant changes that have taken place or are likely to take place in the financial position of the Companies or their businesses subsequent to the proposed Appointed Date for the Proposed Amalgamation. We have no responsibility to update this report for events and circumstances occurring after the date of this report.



LANDER A ZUBITER

Page:2 of 4

A ICICI Securities

- 1-5ec

In the course of the present exercise, we were provided with both written and verbal information, including financial data. The terms of our engagement were such that we were entitled to rely upon the information provided by the Companies without detailed inquiry. With respect to the financial forecasts relating to ZACL, ZFCL, ZRFSL and ZASL we have assumed, that they have been reasonably prepared on bases reflecting the best currently available estimates and good faith judgments of the managements of ZACL, ZFCL, ZRFSL and ZASL respectively, as to the future financial performance of each of the company. Also, we have been given to understand by the managements of the Companies that they have not omitted any relevant and material factors. Accordingly, we do not express any opinion or offer any form of assurance regarding its accuracy and completeness. We assume no responsibility whatsoever for any errors in the above information furnished by the Companies and their impact on the present exercise.

We express no opinion whatever and make no recommendation at all to ZACL, ZFCL, ZRFSL and ZASL's underlying decision to effect the Proposed Amalgamation or as to how the holders of equity shares or preference shares or secured or unsecured creditors of the Companies should vote at their respective meetings held in connection with the Proposed Amalgamation. We do not express and should not be deemed to have expressed any views on any other term of the Proposed Amalgamation. We also express no opinion and accordingly accept no responsibility or as to the prices at which the equity shares of the Companies will trade following the announcement of the Proposed Amalgamation or as to the financial performance of ZACL following the consummation of the Proposed Amalgamation.

No investigation of the Companies' claim to title of assets has been made for the purpose of this exercise and the Companies' claim to such rights has been assumed to be valid. No consideration has been given to liens or encumbrances against the assets, beyond the loans disclosed in the accounts. Therefore, no responsibility whatsoever is assumed for matters of a legal nature. Our report is not and should not be construed as our opining or certifying the compliance of the Proposed Amalgamation with the provisions of any law including company, taxation and capital market related laws or as regards any legal implications or issues arising from such proposed amalgamation.

We have not conducted or provided an analysis of due diligence or appraisal of the assets and liabilities of the Companies and have wholly relied on information provided by the Companies in that regard.

In the ordinary course of business, ICICI Securities Limited and its affiliates is engaged in securities trading, securities brokerage and investment activities, as well as providing investment banking and investment advisory services. In the ordinary course of its trading, brokerage and financing activities, any member of the ICICI Securities Limited may at any time hold long or short positions, and may trade or otherwise effect transactions, for its own account or the accounts of customers, in debt or equity securities or senior losss of any company that may be involved in the Scheme.

It is understood that this letter is for the benefit of and confidential use by the Board of Directors / shareholders of ZACL for the purpose of this Proposed Amalgamation and may









not be relied upon by any other person and may not be used or disclosed for any other purpose without obtaining our prior written consent.

RATIONALE & CONCLUSION

We are given to understand by the Companies that the management of ZACL is proposing an internal restructuring by merging ZFCL, ZRFSL and ZASL with ZACL for sustained growth and development of the respective businesses of ZACL, ZFCL, ZRFSL and ZASL and to reap the benefits of operational synergy, enhance shareholder value and simplify business and group structure. In this regard, we have been requested to give an opinion on Fairness of the proposed amalgamation.

As stated in the draft scheme of amalgamation, the entire issued, subscribed and paid up share capital of ZFCL, ZRFSL and ZASL shall stand cancelled and extinguished pursuant to the implementation of this scheme and ZACL would not be required to issue and allot any shares to the shareholders of ZFCL, ZRFSL and ZASL.

The aforesaid Amalgamation shall be pursuant to the Draft scheme of amalgamation and shall be subject to receipt of approval from the Jurisdictional High Court and relevant stock exchanges and other statutory approvals as may be required. The detailed terms and conditions of the Amalgamation are more fully set forth in the Draft Scheme of Amalgamation shall not be materially altered and the parties hereto agree that the Fairness Opinion would not stand good in case the Final scheme of Amalgamation alters the Transaction.

Based on the information, data made available to us; to the best of our knowledge and belief, the above consideration proposed under the Draft scheme of Amalgamation is fair in our Opinion.

Yours faithfully,

For ICICI Securities Limited,

Prepr Dounna

Senior Vice President

Investment Banking

ICICI Securities



Shareholding Pattern under Regulation 31 of SEBI (Listing Obligations and Disclosure Requirements) Regulations, 2015

1	Name	of Listed Entity: Zuari Fertilisers and Chemicals Limited (ZFCL)
2	Scrip	Code/Name of Scrip/Class of Security: N.A
3	Share	Holding Pattern Filed under: N.A as the Company is Unlised Public Company
	a.	If under 31(1)(b) then indicate the report for Quarter ending
	b.	If under 31(1)(c) then indicate date of allotment/extinguishment

Particulars	Yes*	No*
1 Whether the Listed Entity has issued any partly paid up sha	ares?	N.A
2 Whether the Listed Entity has issued any Convertible Secu	rities or Warrants?	N.A
3 Whether the Listed Entity has any shares against which de	pository receipts are issued?	N.A
4 Whether the Listed Entity has any shares in locked-in?		N.A
5 Whether any shares held by promoters are pledge or othe	rwise encumbered?	N.A

^{*} If the Listed Entity selects the option 'No' for the questions above, the columns for the partly paid up shares, Outstanding Convertible Securities/Warrants, depository receipts, locked-in shares, No of shares pledged or otherwise encumbered by promoters, as applicable, shall not be displayed at the time of dissemination on the Stock Exchange website. Also wherever there is 'No' declared by Listed Entity in above table the values will be considered as 'Zero' by default on submission of the format of holding of specified securities.

GENERATED ON: N.A

NSDL: N.A



Zuari Fertilisers and Chemicals Limited

Table I - Summary Statement holding of specified securities

- [Catego	Category of shareholder	Number	No. of fully	No. of	No. of	Total nos.	Sharehold	Muss	hor	of Vet	ina	No. of	lch	1		T		1
	ry	_	1	paid up	Partly		shares held						1						Numbe
.]			sharehol	l	paid-up	underl		of total			ecuriti		Under	-	Lock		Shar		r of
			ders	shares held	equity	ying		no. of	L					1	share	25	pled	ged or	equity
				shares held	shares held	Depos itory Receip ts		shares (calculate d as per SCRR,	Righ Class eg: X	Cla	Tota	Total as a % of (A+B +C)	conver tible securit ies (includ	conversion of convertible securities (as a percentage of diluted share	No. (a)	As a % of total Share s held(b	No. (a)	Silare	shares held in demate rialised form
	(1)	(11)	(111)	(IV)	(V)	(VI)	(VII) = (IV)+(V)+ (VI)	(VIII)As a % of (A+B+C2)		<u> </u> - 	 (IX)	<u> </u>	(x)	(Xi)= (Vii)+(X) As a % of (A+B+C2)	O	KII)	(X	(III)	(XIV)
(,		Promoter & Promoter Group	1	1,53,50,000	0	0	1,53,50,000	100	0	0	0	0	0	0	0	0	0	0	0
(1		Public	0	0	0	0	0	0	0	0	0	0	0	0	0		_		
<u>م</u> [ر		Non Promoter - Non Public	0	0		0	0	0	0	0	0	0	0	0	U	0	0	0	0
/ <u>(</u>		Shares Underlying DRs	0	0	0	0	0	0	0	0	0	0	0	0	0	0	0	0	0
(0	(2)	Shares Held By Employee Trust	0	0	0	0	0	0	0	0	0	0	0	0	0	0	0	0	0
L		Total	1	1,53,50,000	0	0	1,53,50,000	100	0	0	0	0	0	0	0	0	0	0	0
					···					<u>-</u>						<u> </u>	v		U

GENERATED ON: N.A

NSDL: N.A

CDSL: N.A

don



Zuari Fertilisers and Chemicals Limited

Table II (I)(a)- Statement showing shareholding pattern of the Promoter and Promoter Group

ateg	Category & Name of	PAN	Nos. of	No. of fully		No.	1	Share					No. of	Share	Numbe		Numb	er	Num
ry	shareholders		shareholders	paid up	of	of	1		Rights				Shares	holdin	Locked	in	of Sha	res	er of
	·			equity	Partly	shar	share	-	class o	of sec	uritie	es ·		g , as	shares		pledge	ed⊹	equi
	'			shares held	1.	es	1	a %					ying	a %			or		У
					1 '	und	held	of					Outsta	assum			other		1
					equit	erlyi		total	816	Madia	_	Tabal	nding	ing	25- (-)	10	encun		
					у	ng		no. of	INO OT	VOTIN	g	Total	convert		No. (a)	1	No.		in
					share			share	Rights	i		as a %	ible	conve		% of	(a)	a	den
					s held	osito	1	s				of	securiti	1		total		%	teri
	•			ļ		гу		(calcu			Tota	(A+B+	es	of		Shar		of	sed
		,				Rece		lated	eg: X	s	I	(C)	(includi			es held(l .	tot	forn
						ipts		as		eg:			ng	rtible		1 -		al Sh	
			•	· .		l		per		у			Warran			b)		ar	
		'						SCRR,					ts)	ties (es	
	:					1		1957)						as a				hel	
														perce				d(
														ntage				b)	
							-							of				,	
						'								dilute	1				
										İ				d					
												<u> </u>	ŀ	share].				
										i		<u> </u>		capita	<u> </u>		 	L	
													1	(XI)=					
							(VII)	(VIII)					ļ	(VII)+(
							=	As a						X) As					
	(1)	(H)	(111)	(IV)	(V)	(VI)	(IV)+(1		(1	IX)		(X)	a % of	(XI	II)	(XII	I)	(XI)
							V)+	(A+B					ļ	(A+B+					
							(VI)	+C2)						C2)					
														,					ļ
1	Indian																		
	Individuals / Hindu																		
	Undivided Family	() (ol (0 0	0	0	0	0	o	0	0	0	ا ا		lo	lo	0	
															T				
	Central Government /																1	-	IEΛ
	State Government(s)	1 (o[o	l o	l o	0	0	o	0	o	o	o	o	o	1/28	٣.	

for

	Financial Institutions /			<u> </u>	Γ	I -	T	T	l	Γ		Τ	<u> </u>	_	T .	•	T	_	r —
(c)	Banks	0	0	0	0	0	0	0	0	0	0	0 .	0	0	0	0	0	0	0
(d)	Any Other (Specify)		0	0	0	0	0	0	0	0	0	0	-	0	0	0	0	_	<u> </u>
	Bodies Corporate					 				 	-		"	-	-	"	U	0	0
	Zuari Agro Chemicals Limited (ZACL)	AAACZ3924H	9 (ZACL is holding share jointly with 8 Individual Shareholders	1,53,50,000	0	0	1,53,50,0 00	100	0	0	0	0	0	0	0	0	0	0	0
ļ																	· -		
-	Sub Total (A)(1)		9	1,53,50,000	0	0	1,53,50,0 00	100	0	0	0	0	0	0	0	0	0	0	0
2	Foreign	0	0	0			0	0	0	0	0	0	0	0	0	0	0	0	. 0
(a)	Individuals (Non- Resident Individuals / Foreign Individuals)	0	0	0	0	0	0	0	0	0	0	0	0	0	0	0	0	0	0
(b)	Government	0	0	0	- 0	0	0	0	0 .	0	0	0	0	0	0	0	0	0	0
(c)	Institutions	0	0	0	0	0	0	0	0	0	0	0	0	0	0	0	0	0	0
(d)	Foreign Portfolio Investor	О	0	0	0	0	0	0	0	0	0	0	0	0	0	0	0	0	0
(e)	Any Other (Specify)	0	0	0	0	0	0	0	0	0	0	0	0	0	0	0	0	0	0
	Bodies Corporate	0	0	0	0	0	0	0	0	0	0	0	0	0	0	0	0	0	0
					-								,		<u> </u>	U	U	U	
<u> </u>	Sub Total (A)(2)	0																	
	Total Shareholding Of	<u> </u>	00	0	0	0	0	0	0	0	0	0	0	0	0	0	0	0	0
	Promoter And	AAACZ3924H	9	1,53,50,000	0	0	1,53,50,0 00	100	0	0	0	0	0	. 0	0	0	0	0	0

Note:

(1) PAN would not be displayed on website of Stock Exchange(s)

(2) The term 'Encumbrance' has the same meaning as assigned under regulation 28(3) of SEBI (Substantial Acquisition of Shares and Takeovers) Regulations.

GENERATED ON: N.A

NSDL: N.A



Zuari Fertilisers and Chemicals Limited

Table III - Statement showing shareholding pattern of the Public shareholder

Categ	Category & Name of	PAN	Nos.	No. of	No. of	No. of	Total	Shareho	Number	of Vo	ting Dig	htc	No. of	Shareholdi	Numba		Numbe		Jan
ory	shareholders		of share	fully paid	Partly	shares underlyi	nos.	Iding as	held in	each cl		iics	Shares	ng , as a % assuming			Shares		Num er of
			holde		equity	ng	held	total no.	Securiti	5 3			ying	full			pledge otherw		equit share
	-		rs		shares	Deposit		of					Outsta	conversion			encum	bered	held
				held	held	ory Receipts		shares (calculat ed as	No of V	oting R	ights	of	tible	of convertibl e	No. (a)	of total Shares	No. (a)	% of total	in dema erialis
								per SCRR, 1957)	Class eg: X	Class eg: y	Total	(A+B+ C)	ies (includ ing	securities (as a percentag e of diluted share capital)		held(b)		Share s held(b)	ed form
	(1)	(11)	(IH)	(IV)	(V)	(VI)	(VII) = (IV)+(V) + (VI)	(VIII) As a % of (A+B+C		(1)) X)	<u> </u>	(x)	(X!)= (VII)+(X) As a % of (A+B+C2)	()	(II)	(XI	11)	(XIV)
1	montacions													IA+B+CZI				<u> </u>	
(a)	Mutual Fund	0	0	0	0	0	0	0	0	0	0	0	0	0	0	0	0	0	- (
(b)	Venture Capital Funds	0	0	0	0	0	0	0	O	0									-
·	Alternate Investment Funds	. 0		0		. 0	0			0	0		0	0		0	0	0	
	Foreign Venture Capital Investors	0		0		0	0			. 0			0	o	0	0	0	0	(
	Foreign Portfolio Investor	0	0	0	0		0			0		,	0	0		0	. 0	0	(
	Financial Institutions / Banks	0	0	0	0	0	o	0	0	0	0	0	0	0		0	0	0	
	Insurance Companies	0	0	0	0	0	0			0	0		0	0	//3	genineu.		0	. (



	· · · · · · · · · · · · · · · · · · ·	1		——т	I	<u> </u>			<u>-</u>	1		-			1	1			
	Provident Funds/													<u>.</u>	-				
	Pension Funds	0	0	o	o	o	0	. 0	. 0	o	0	0	o	. 0	0	lo	o	0	0
<u></u>	, ·	-		_		-													
(i)	Any Other (Specify)	0	0	0	o	0	0	0	0	0	0	0	0	0	0	0	o	0	0
	Foreign Bank	0	0	0	0	0	0	0	0	0	0	0	0	0	0	0	0	0	0
	Foreign																		
	Institutional											:							
<u> </u>	Investors	0	0	0	0	0	0	0	0	.0	0	0	0	0	0	0	0	0	0
						-													
<u> </u>	Sub Total (B)(1)	0	0	0	0	0	0	0	0	0	0	0	0	0	0	0	0	0	0
	<u> </u>					:													
·	Central					:											:		
	Government/ State				ļ							,							
	Government(s)/		_		_	_		_		_	_			_					_
2	President of India	0	0	0	0	0	0	0	0	0	0	0	0	. 0	0	0	0	0	0
	Cambuni						,								-				
	Central Government / State																1		
	Government(s)	0	0	0	٥	o	٥	0	0	0	0	0	o		0	0	o	0	^
	Sub Total (B)(2)	0	0	0	0	0		0		0	0			0		 	1	0	
3		0	0	0	0	0		0		0	0			0				0	
	Individuals	0	0	0	0	0		0		0				0	 	1		0	
	i. Individual	Ť													-				
	shareholders																	:	
	holding nominal			÷							·			·					
	share capital up to						!												1
	Rs. 2 lakhs.	0	. 0	0	o	0	o	0	o	0	0	0	o	0	o	0	o	0	0
	ii. Individual																		
	shareholders						į į												
	holding nominal																		
	share capital in																		
l	excess of Rs. 2																		
	lakhs.	0	0	0	0	0	0	0	0	0	0	0	0	0	· 0	. о	0	0	0
	NBFCs registered																		
(b)	with RBI	0	. 0	0	0	0	0	. 0		0				0		<u> </u>		0	
(c)	Employee Trusts	0	0	0	0	0	0	0	0	0	0	0	0	. 0	Ó	0	0	0	0





	Financial Institutions /	1		<u> </u>	·		ı —		<u> </u>		-	r		 	<u> </u>	1			
(c)	Banks	0	0	o	0	o	o	0	O	0	0	۰ ا	0	o	0	0	0	0	٥
(d)	Any Other (Specify)		0	0	o	_				_		0						_	
	Bodies Corporate								 	Ť	1	Ť				- 0		۳	
	Zuari Agro Chemicals Limited (ZACL)	AAACZ3924H	9 (ZACL is holding share jointly with 8 individual Shareholders	1,53,50,000	0	O	0	0	0	0	0	0	0	0	0	0	0	0	0
	Sub Total (A)(1)		0	. 0	0	0	0										٠,		
2	Foreign	0		0		띡	0	0				0	0	0					
	Individuals (Non-		- 0					U	0	0	0	0	0	0	0	0	0	0	0
(a)	Resident Individuals / Foreign Individuals)	0	0	0	0	o	0	0	0	0	0	0	O	. 0	0	0	0	0	
(b)	Government	0	0	0	0	0	0	0	0	0		0	0	0	0	0	0	0	
(c)	Institutions	0		0	0	0	0		0	0		0	0		0	0	0	0	0
(d)	Foreign Portfolio Investor	0	0	. 0	0	0	0		0	0		0	0	0	. 0	0	0	0	0
	Any Other (Specify)	0	0	0	0	0	0	0	0	0	0	0	0	0	0	0	0	0	0
<u> </u>	Bodies Corporate	0	0	0	0	0	0	0	0	0	0	0	0	0	0	0	0	0	0
				:"-						T									
·																			
	Sub Total (A)(2)	0	0	0	0	0	0	0	0	0	0	0	0	0	0	0	0	0	0
	Total Shareholding Of Promoter And Promoter Group (A)=	АААСZ3924Н																	
	(A)(1)+(A)(2)		9	1,53,50,000	0	0	0	0	0	0	0	0	0	0	0	0	o	0	0

Note:

(1) PAN would not be displayed on website of Stock Exchange(s)

(2) The term 'Encumbrance' has the same meaning as assigned under regulation 28(3) of SEBI (Substantial Acquisition of Shares and Takeovers) Regulations, 2011.

GENERATED ON: N.A

NSDL: N.A

CDSL: N.A

don



Zuari Fertilisers and Chemicals Limited

Table IV - Statement showing shareholding pattern of the Non Promoter- Non Public shareholder

Cate	ı • ·	PAN	Nos. of	1		No. of	Total	Sharehol	E .		_	_	No. of	Shareholdi	Number	of	Numb	er of	Numb
gory	shareholders		4	fully paid		shares	nos.	ding as a	1		lass (of	Shares	ng , as a %	Locked is	n shares	Shares	i	er of
			olders	up equity		underlyin	ı	% of	securit	ies			Underlyin	assuming			pledge	d or	equity
				shares		g	held	total no.					g	full			otherv	vise	shares
				held		Deposito		of shares					Outstandi	conversion			encum	bered	held in
				İ	held	ry		(calculat	No of V	(_ <u> </u>		Total	ng	of	81 - (-)		•••	اء مر	demat
1					٠,	Receipts		ed as per	1	oting		as a %	convertibl	convertibl	No. (a)	As a %		As a %	erialis
								SCRR,	Rights				e	е		of total	(a)	of total	ed
	•							1957)				of		securities (Shares		Shares	form
i									Class	Class	Tot	(A+B+C	١	as a		held(b)		held(b)	
						[eg: X	eg: y	al	ľ	Warrants)	E					
														e of	į.			İ	
		ŀ												diluted					
1								·						share					
1														capital)					1
		1																	
							(VII) =	(VIII) As			·			(XI)=				•	
	(1)	(11)	(111)	(IV)	(V)	(VI)	(IV)+(V	a%of		(IX	()		(x)	(VII)+(X)	(xi	ın	Ó	(III)	(XIV)
	1	(,	(,	(3)	(-,	``'')+ (Vi)	(A+B+C2			•		(.,	As a % of	"	,	1,	,	(,,,,,
		 				<u> </u>	7. (4.7	· · · · · · · · · · · · · · · · · · ·		1	l .	1						1	
	Custodian/DR																		
	1 Holder	0	0	0	0	0	. 0	0	0	0	0	0	- 0	0	0	0	0	. 0	o
	Employee Benefit		}																
	Trust (under SEBI																	ĺ	
	(Share based																		
	Employee Benefit)																		
	2 Regulations, 2014)	0	0	0	0	0	0	0	0	0	0	0	0	0	0	0	0	0	0
	Total Non-Promoter-			1															
	Non Public			1														-	
	Shareholding (C)=			1															
	(C)(1)+(C)(2)	0	0	0	o	l 0	o	ا ا	0	0	٥	٥	o	۰ ا	ا ا	0	a	۰ ا	
Note	-		<u> </u>					<u> </u>	<u>_</u>			<u> </u>				· · · · · · · · · · · · · · · · · · ·			

Note:

- (1) PAN would not be displayed on website of Stock Exchange(s).
- (2) The above format needs to disclose name of all holders holding more than 1% of total number of shares
- (3) W.r.t. the information pertaining to Depository Receipts, the same may be disclosed in the respective columns to the extent information available

GENERATED ON: N.A

NSDL: N.A



Shareholding Pattern under Regulation 31 of SEBI (Listing Obligations and Disclosure Requirements) Regulations, 2015

	Code/Name of Scrip/Class of Security: NA		
3 Shar	e Holding Pattern Filed under: Reg. 31(1)(a)/Reg. 31(1)(b)/Reg.31(1)(c)		
a.	If under 31(1)(b) then indicate the report for Quarter ending		
b.	If under 31(1)(c) then indicate date of allotment/extinguishment		

Particulars	Ye	s*	No*
1 Whether the Listed Entity has issued any partly paid up shares?		NA	NA
2 Whether the Listed Entity has issued any Convertible Securities or Warrants?		NA ·	NA.
3 Whether the Listed Entity has any shares against which depository receipts are issued?		NA	NA NA
4 Whether the Listed Entity has any shares in locked-in?		NA	NA NA
5 Whether any shares held by promoters are pledge or otherwise encumbered?		NA	NA NA

* If the Listed Entity selects the option 'No' for the questions above, the columns for the partly paid up shares, Outstanding Convertible Securities/Warrants, depository receipts, locked-in shares, No of shares pledged or otherwise encumbered by promoters, as applicable, shall not be displayed at the time of dissemination on the Stock Exchange website. Also wherever there is 'No' declared by Listed Entity in above table the values will be considered as 'Zero' by default on submission of the format of holding of specified securities.

	Statement holding of specified securities

Category		of	paid up equity shares held	No. of Partly paid-up equity	No. of shares underlyin	Total nos. shares held	Sharehold ing as a % of total	of securiti	es	hts held in	each class	Shares Underlyin	ing, as a %	Number of Loci shares	ked in	Number of Sha pledged or oth encumbered		Number of equity shares held in
			ŀ	I .	Depositor y Receipts		no. of shares (calculate d as per SCRR, 1957)	No of Voti Class eg: X	ng Rights Class eg: γ	Total	(A+B+C)	ng convertibl e securities	conversio n of convertibl e		As a % of total Shares held(b)	No. (a)	As a % of total Shares held(b)	dematerialise d form
(1)	(11)	(111)	(IV)	(V)	(VI)	(VII) = (IV)+(V)+ (VI)	(VIII)As a % of (A+B+C2)		[x) .		(including	securities (XI)= (VII)+(X) As a % of	(XII)	<u> </u>	- (XIII)	(XIV)
	Promoter & Promoter Group	9	6,915,002	0	0	6,915,002	100.00	O	n		1 0		0.0					
	Public	0	O	0	0	0	0.00		. 0		2	-		0.0		0.0		
(C)	Non Promoter - Non Public				0		3.55	- 0	0		0	U	0.0	0.0		0.0		
(C1)	Shares Underlying DRs	0	0	. 0	0	0	0.00				0	. 0	0.0		0.0	0.0		
(C1)	Change II day and a	-					0.00		0		, 0	0	. 0.0	0.0	0.0	0,0	0.0	0
(C2)	Shares Heid By Employee Trust Total	0	0	0	. 0	0	0.00		0	<u></u>	0	0	0.0	0.0	0.0	0.0	0.0	٥
	Total	9	6,915,002	. 0	0	6,915,002	200 DO	0	0	- 0	0	0	0.0	0.0	0.0	0.0		

Table II (I)(a)- Statement showing shareholding pattern of the Promoter and Promoter Group

Category	Category & Name of shareholders	PAN	Nos. of	No. of fully		No. of	Total nos.	Shareholdi	Number of	Voting Rig	hts held in e	ach class of	No. of	Shareholdi	Number of Loc	keď in	Number of Sha	res pledged	Number of
		}	shareholde	paid up equity	Partly paid	shares	shares held	ng as a %	securities	-			Shares	ng,asa%			or otherwise e		
]	rs	shares held	up equity	underlying		of total					1	assuming					held in
						Depositor		no. of				1		full					dematerialised
					held	y Receipts		shares	No of Voti	ng Kights		Total as a	Outstandi	conversio	No. (a)	As a % of	No. (a)	As a % of	form
		1			1	,	,	(calculate	ļ			% of	ng	n of		total		total	ioini
		j]	i		d as per	Į			(A+B+C)	convertibl			Shares		Shares	
		1				1		SCRR,	Class eg: X	Class eg: y	y Total	1	CONVENTION	convertibi		held(b)		held(b)	
								1957)					securities	e					1
	•							1337	Ì					securities					1
							 	440					(including	(as a					
	(i)	ren.	aux	40.0			(VII) =	(VIII) As a						(XI)=					
	{ "	(11)	(111)	(IV)	(V)	(VI)	(IV)+(V)+ (VI)	% of			(IX)		(X)	(VII)+(X)	(XII)	}	(XII	()	(XIV)
			<u> </u>				4.1.4.1.4	(A+B+C2)						As a % of	1				
1	Indian				<u> </u>].							-		T.	
	Individuals / Hindu Undivided		1.	i								1	1						
(a)	Family								1	ĺ		1							
	Central Government / State	1							1			ĺ				1	ĺ	 	
(b)	Government(s)	<u> </u>							1						·	[1		
(c)	Financial Institutions / Banks								i					· · · · · ·		1			
(d)	Any Other (Specify)															<u> </u>	<u> </u>		1
	Bodies Corporate			i .		(1				Τ			T		Γ		
	Zuari Agro Chemicals Limited joint shareholders	AAACZ3924H	ZACL jointly with 8 individual shareholde rs	6,915,002	o	0	6,915,002	100.00	0		0	0.0000	o	100.0000	0	0.0000	c	0.0000	3457431
	Sub Total (A)(1)		9	6,915,002	0	0	6,915,002	100.00	ō	· ·	<u> </u>	0.0000	0	0.0000	0	0.0000		0.0000	3457431
2	Foreign									<u> </u>				0,000		0.0000		0.0000	3437431
(a)	Individuals (Non-Resident Individuals / Foreign Individuals)											*******		:					
(b)	Government			~															
(c)	institutions																		
(d)	Foreign Portfolio Investor																	1	
(e)	Any Other (Specify)									-									
	Bodies Corporate										1	i —						 	
	Sub Total (A)(2)		0	0	0	0.	0	0.00	0		0	0.0000	0	0.0000	0	0.0000	0	0.0000	n
	Total Shareholding Of Promoter		1								† Ť	T		5.5550		0.000		3.0000	
	And Promoter Group (A)=		1					i			' '	1	,						
	(A)(1)+(A)(2)		9	6,915,002	c	n	6,915,002	100.00	n	، ا	م اد	0.0000	0	0.0000	o	0.0000	c	0.0000	3457431

Details of Shares which remain unclaimed may be given hear along with details such as number of shareholders, outstanding shares held in demat/unclaimed suspense account, voting rights which are frozen etc.

Note

(1) PAN would not be displayed on website of Stock Exchange(s)

(2) The term 'Encumbrance' has the same meaning as assigned under regulation 28(3) of SEBI (Substant) According to the same meaning as assigned under regulation 28(3) of SEBI (Substant) According to the same meaning as assigned under regulation 28(3) of SEBI (Substant) According to the same meaning as assigned under regulation 28(3) of SEBI (Substant) According to the same meaning as assigned under regulation 28(3) of SEBI (Substant) According to the same meaning as assigned under regulation 28(3) of SEBI (Substant) According to the same meaning as assigned under regulation 28(3) of SEBI (Substant) According to the same meaning as assigned under regulation 28(3) of SEBI (Substant) According to the same meaning as assigned under regulation 28(3) of SEBI (Substant) According to the same meaning as assigned under regulation 28(3) of SEBI (Substant) According to the same meaning as assigned under regulation and the same meaning as assigned under regulation and the same meaning as a same mean

and Takeovers) Regulations, 2011.

Table III - Statement showing shareholding	

12.		· · · · · · · · · · · · · · · · · · ·							-										J
Category	Category & Name of shareholders	PAN	Nos. of sharehold ers	No. of fully paid up equity shares held	paid-up	No. of shares underlyin	Total nos. shares held	ing as a % of total	Number o of securiti	f Voting Rig es	hts held in	each class	No. of Shares Underlyin	ing, as a	Number of Loc shares	cked in	Number of Sh pledged or ot encumbered		Number of equity shares held in
					equity shares held	g Depositor y Receipts		no. of shares (calculate d as per	No of Voti	ing Rights		Total as a % of (A+B+C)	g Outstandi ng convertibl	conversio	No. (a)	As a % of total Shares	<u> </u>	As a % of total Shares	dematerialise d form
								SCRR, 1957)	Class eg: X	Class eg: y	Total		e securities	convertibl		held(b)		held(b)	
	(1)	(11)	(00)	(IV)	(V)	(VI)	(VII) = (IV)+(V)+ (VI)	(VIII) As a % of (A+B+C2)		(1)X)		(x)	(XI)= (VII)+(X) As a % of	(XII	1	(XII	1)	(XIV)
	Institutions		<u> </u>													T		ή	
(a) (b)	Mutual Fund					<u> </u>						1				+		+	
	Venture Capital Funds	 	-		ļ					i						 		 	
(c)	Alternate investment Funds																	 	
(d)	Foreign Venture Capital Investors																	ļ	
(e)	Foreign Portfolio Investor									· ·			 			+	 	 	
(f)	Financial Institutions / Banks					,					-					 			
(g)	Insurance Companies					-								-		<u> </u>		<u> </u>	
(h)	Provident Funds/ Pension Funds]							ļ		1	-			1	i		1
(i)	Any Other (Specify)									 			 			<u> </u>			
-	Foreign Bank																		ļ
	Foreign Institutional Investors					1													
	Sub Total (B)(1)					<u> </u>						<u></u>							l .
	Central Government/ State		-					<u> </u>											
1 2	Government(s)/ President of India						_												
	Central Government / State Government(s)												,	<u> </u>					ļ
	Sub Total (B)(2)					 - 													l
3	Non-Institutions		-	P		<u> </u>													
(a)	Individuals		 		Not Appli	icable													
	i. Individual shareholders holding				MOT Within	Capie													
	nominal share capital up to Rs. 2 lakhs.				/														;
	ii. Individual shareholders holding nominal share capital in	,,,,,,								-		·	-						
	excess of Rs. 2 lakhs.	-	;											·					
(b)	NBFCs registered with RBI		 / 															<u> </u>	
(c)	Employee Trusts																	<u>_</u>	
2	Overseas Depositories(holding							-											
TANK THE	DRs) (balancing figure)			1					1			1	. [. [
	Any Other (Specify)																		•
1 13	Trusts	/																	
	Hindu Undivided Family																		
7	Foreign Companies																		
1/8/	Non Resident Indians (Non Repat)	·																	
The state of the s	Non Resident Indians (Repat)																		
	Clearing Member																		
	Bodies Corporate				·														
	Sub Total (B)(3)	<u>-</u> -								<u>_</u>								 	
	Total Public Shareholding (B)=	<u> </u>						<u>.</u>											177
	(B)(1)+(B)(2)+(B)(3)			·									-						

Details of the shareholders acting as persons in Concert including their Shareholding (No. and %):

Details of Shares which remain unclaimed may be given hear along with details such as number of shareholders, outstanding shares held in demat/unclaimed suspense account, voting rights which are frozen etc.

 Statement showing shareholding patter 	

Category & Name of shareholders	PAN	sharehol ders	1 -	Partly paid-up	No. of shares underlying Depository Receipts	Total nos. shares held	ing as a % of total	Number o of securiti		hts held in	each class	No. of Shares Underlyin	ing , as a %		ked in	Number of She pledged or oth encumbered	erwise	Number of equity shares held in
				shares held	neceipts		John,	No of Voti	ng Rights Class eg: y	Total	Total as a % of (A+B+C)	outstandi ng convertibi e	conversio n of convertibl		As a % of total Shares held(b)	No. (a)	1 C 2 C 2 C 1	dematerialise d form
(1)	(11)	(111)	(IV)	(V)	(VI)	(VII) = (IV)+(V)+ (VI)	(VIII) As a % of (A+B+C2)		(I	x)		securities (including (X)	e securities (XI)= (VII)+(X) As a % of	(XII))	(XIII)	(XIV)
Custodian/DR Holder Employee Benefit Trust (under SEBI (Share based Employee Benefit) Regulations, 2014)		0	0	0	0	0	0.0000	0	0		0 0.0000		0.0000		0.0000	0	3.5000	
Total Non-Promoter- Non Public Shareholding (C)= (C)(1)+(C)(2)			0.	0	0	0	0.0000	0	0		0.0000		0.0000	0	0.0000		0.0000	

(1) PAN would not be displayed on website of Stock Exchange(s).

(2) The above format needs to disclose name of all holders holding more than 1% of total number of shares
(3) W.r.t. the information pertaining to Depository Receipts, the same may be disclosed in the respective polymore to the extent information available

Shareholding Pattern under Regulation 31 of SEBI (Listing Obligations and Disclosure Requirements) Regulations, 2015

1	Name	of Listed Entity: Zuari Agri Sciences Limited (ZASL)
2	Scrip (ode/Name of Scrip/Class of Security: N.A
3	Share	Holding Pattern Filed under: N.A as the Company is Unlised Public Company
	a.	If under 31(1)(b) then indicate the report for Quarter ending
	b.	If under 31(1)(c) then indicate date of allotment/extinguishment

Yes*	No* N.A N.A
	
	N.A
	N.A

* If the Listed Entity selects the option 'No' for the questions above, the columns for the partly paid up shares, Outstanding Convertible Securities/Warrants, depository receipts, locked-in shares, No of shares pledged or otherwise encumbered by promoters, as applicable, shall not be displayed at the time of dissemination on the Stock Exchange website. Also wherever there is 'No' declared by Listed Entity in above table the values will be considered as 'Zero' by default on submission of the format of holding of specified securities.

GENERATED ON: N.A

NSDL: N.A



Zuari	Agri	Sciences	Limited

Table I - Summary Statement holding of specified securities

Catego ry	Category of shareholder	r of shareh	equity shares held	Partly paid-	of shai es	shares held	Sharehold ing as a % of total no. of shares	Right class No o	ts he of so f Vot	eld in e ecuriti	each es Total	Shares Underl	assuming	Lock share No.	ed in es As a	Shar pled No.	es ged or As a	Number of equity
			ì		erlying Dep osit ory Rec eipt		(calculate d as per SCRR, 1957)	Class eg: X	Cla	Tota	+C)	nding conver tible securit ies (includ ing Warra nts)	conversion of convertible securities (as a percentage of diluted share	(a)	% of total Share s held(b	(a)	% of total Share s held(b)	held in demate rialised form
(1)	(11)	(III)	(IV)	(V)	(VI)	(VII) = (IV)+(V)+ (VI)	(VIII)As a % of (A+B+C2)		((X)	(XI)= (VII)+(X) As a % of	()	KII)	(X	III)	(XIV)
	Promoter & Promoter																	
	Group	1	37924162	0	0	37924162	100	o	0		. 0	0		اړ		اء	_	
	Public Non Promoter - Non	0	0	0	0	0	0	0	0		0	- 0	0	0 0	0	0	0	0
	Public	0	0		0	0	0	0	0	0	0	0	0	\dashv				0
	Shares Underlying DRs	0	0	0	0	0	0	0	0		0	0	0	0	0	0	- 0	0
	Shares Held By Employee Trust	o	o	0	0	0	0	0	0	-	0	0	0			-4	_ 0	0
	Total													01	0	0	ol	

GENERATED ON: N.A

NSDL: N.A



Zuari Agri Sciences Limited

Table II (I)(a)- Statement showing shareholding pattern of the Promoter and Promoter Group

	Category & Name of	PAN	Nos. of	No. of fully	No.	No.	Total	Share	Numb	er o	f Voti	ng	No. of	Share	Numbe	r of	Numb)er	Num
ory	shareholders		shareholders	paid up	of	of	nos.		Rights				Shares		Locked		of Sha		
	1			equity	Partly	shar	share	ng as	class o	of sec	curitie	2S	Underl	g, as	shares	•••	pledg		equi
				shares held	paid-	es -	s	a %					ying	a %			or		v
•				•	up	und	held	of					Outsta	assum			other	wise	shar
				·	equit	erlyi		total					nding	ing			encun		
					У	ng		no. of					convert	full			ed		in
					share			share					ible	conve					dem
	ļ .	•			s held	1		s	No of	Votir	ng	Total	securiti	rsion	No. (a)	As a	No.	As	teria
	ľ				ľ	ry		(calcu	Rights		7	as a %	es	of		% of			sed
						Rece		lated				of	(includi	conve		total	1-7		form
						ipts		as	Class	Cla-	T-4-	(A+B+	ng	rtible	1	Shar		of	
							ļ	per	ciass	cias	lota	(c)		securi		es		tot	
						İ		SCRR,	eg. A	oa. 2	'		ts)	ties (held(al	
				1				1957)		eg:			Ī	as a		b) `		Sh	
										y				perce				ar	1
														ntage				es	
							İ							of				hel	
				[dilute				d(
														d				b)	
									·					share					
							Ĭ							capital					
														(XI)=				-	
						١.	(VII)	(VIII)						(NI)= (VII)+(
	113	4					=	As a	,					(VII)∓(X) As					
	(1)	(II) ·	(111)	(IV)	(V)	(VI)	(IV)+((IX)		(X)	a % of	(XII)	(XII	1)	(XIV
							V)+	(A+B						(A+B+					
							(VI)	+C2)											
														· C2)					
1	Indian																		
	Individuals / Hindu	0	0	0								-							
a)	Undivided Family				0	0	0	0	0	0	0	. 0	0	. 0	0	0	0	ا ا	
																		H	
	Central Government /	0	0	0	0	0	0	0	0	0	0.	0	0.	0	SINGCA	[9]	0	0	0
b)	State Government(s)														SULT	~~~	115	أآا	-

	T=	·						,											
(c)	Financial Institutions / Banks	0	0	0	0	.0	0	0	0	0	ō	0	0	0	0	0	0	0	0
(d)	Any Other (Specify)		0	0	0	0	0	0	0	0	0	0	0	0	. 0	0	0	0	0
	Bodies Corporate					۳			<u> </u>	Ľ		<u> </u>	<u> </u>	-	 -	<u>' </u>	U	U	<u> </u>
	Zuari Agro Chemicals Limited (ZACL)	АААСZ3924Н	10 (ZACL is holding shares jointly with 9 Individual Shareholders)	37924162	0	0	37924162	100	0	0	0	0	0	0	0	0	0	0	0
	Sub Total (A)(1)		10	37924162	0	0	37924162	100	0	0	0 '	0	0	0	0	0	0	0	0
2	ТОТСТВИ	0	0	0			0	0	0	0	0	0	0	0	0	0	0	0	0
	Individuals (Non- Resident Individuals / Foreign Individuals)	o	0	,O	- 0	0	0	0	0	0	0	0	0	0	0	0.	0	0	0
(b)	Government	0	0	. 0	0	0	0	0	0	0	0	0	0	0	0	0	0	0	0
(c)	Institutions	. 0	0	0	0	0	0	0	0	0	0	0	0	0	0	0	0	0	0
	Foreign Portfolio Investor	0	- 0	0	0	0	0	0	0	0	0	0	0	. 0	0	0	0	0	0
(e)	Any Other (Specify)	0	0	0	0	0	0 .	0	0	0	0	0	0	0	. 0	0	0	0	0
	Bodies Corporate	0	0	0	0	0	0	0	0	0	0	0	0	0	0	0	0	0	0
									l							_			
	Sub Total (A)(2)	0	0	0	0	0	0	0	0	0	O	0	0	0	0	0	0	0	0
	Total Shareholding Of Promoter And Promoter Group (A)= (A)(1)+(A)(2)	AAACZ3924H	10	37924162	0	0	37924162	100	0	0	0	0	0	0	0	0	0	0	0

Note:

(1) PAN would not be displayed on website of Stock Exchange(s)

(2) The term 'Encumbrance' has the same meaning as assigned under regulation 28(3) of SEBI (Substantial Acquisition of Shares and Takeovers) (2) The term 'Encumbrance' has the same meaning as assigned under regulation 28(3) of SEBI (Substantial Acquisition of Shares and Takeovers)

GENERATED ON: N.A

NSDL: N.A

Zuari Agri Sciences Limited

Table III - Statement showing shareholding pattern of the Public shareholder

	Category & Name of	PAN				No. of	Total	Shareho	Numbe	r of Vo	ting Rig	hts	No. of	Shareholdi	Numbe	гof	Numbe	r of	Numb
ory	shareholders			fully paid		shares	nos.		held in					ng, as a %					er of
					paid-up	underlyi	shares	a % of	securiti	es				assuming			pledge	d or	equity
			holde	equity	equity	ng	held	total no.					ying	full			otherw		shares
					shares	Deposit	1	of						conversion	f.		encum		held
				held	held	ory		shares	No of V	oting R	ights	Total	nding		No. (a)	As a %	No. (a)		in
						Receipts		(calculat		_	•	ı	_	convertibl	"",	of total		% of	demat
	,						·	ed as				of	l	e		Shares		total	erialis
]							per	-		T=	(A+B+	securit	securities (held(b)		Share	
		,]					SCRR,	Class		Total	(c)		as a				S	form
								1957)	eg: X	eg: y	İ			percentag				held(
														e of				b)	
								•					1 -	diluted				²	
														share					
	4.4												I ' I	capital)					
														,,					
					ĺ									·					[·
										<u> </u>									<u> </u>
	4-5						(VII) =	(VIII) As						(XI)=					
	(1)	(11)	(111)	(IV)	(V)	. (VI)	(IV)+(V)	a% of		(D	K)		(X)	(VII)+(X)	()	(II) j	(XI	II)	(XIV)
				<u></u>			+ (VI)	(A+B+C						As a % of			-		, ,
1	Institutions																		
a)	Mutual Fund	0	0	0	0	0	0	0	0	0	0	0	0	. 0	0	0	0	0	0
	Venture Capital																··		
b)	Funds	0	0	0	0	0	0	0	0	0	0	0	o	o	0	o	o	0	o
	Alternate		l	•								<u> </u>							<u> </u>
	Investment Funds	0	0	0	0	0	. 0	0	0	0	0	0	o	0	0	o	0	0	0
	Foreign Venture																		
	Capital Investors	0	0	0	0	0	0	0	0	0	0	o	o	o	0	o	0	0	0
	Foreign Portfolio																		
e)	Investor	0	0	0	0	0	0	0	0	0	0	0	o	o	0	o	0	0	0
ļ			T												-	-		<u>.</u>	— <u> </u>
ī	Financial					ļ													
f)	Institutions / Banks	0	o	0	.0	. 0	0	0	o	0	0	: o	ol	o	0	o		0	٨
	Insurance										·						CALS		
g)	Companies	ol	ol	ol	ol	o	0	0	o	o	0	ا ا	اه	0	0		0	(3)	à o

							Γ	1	Т"					····		T			
	Provident Funds/									,					ļ <u>,,,,</u>				
(h)	Pension Funds	اما				_	_												1.
(11)	rension runas	0	0	0	0	0	0	0	. 0	0	0	0	0	0	0	0	0	. 0	0
/:\	Anu Other (Consilla)																		
(i)	Any Other (Specify)					0		0						0	0	0	0	0	0
	Foreign Bank	0	0	0	0	0	0	0	0	0	0	0	0	. 0	0	0	0	0	0
j	Foreign																		·
	Institutional			İ]				l		ļ		
-	Investors	0	. 0	0	0	0	0	0	0	0	о	0	0	0	o	·o	O	0	0
	Sub Total (B)(1)	0	0	0	0	0	0	0	0	0	O	0	0	0	0	0	0	0	0
	'			1															
	Central												·						
1	Government/ State																		Ī
1	Government(s)/			ļ												1			
2	President of India	0	0	. 0	ol	. 0	0	0	0	. 0	0	0	0	0	0	o	0	_	١.,
			-														U	0	U
	Central		- 1										ı						Ī
ı	Government / State			ļ						,									
	Government(s)	0	o	o	o	o	0	O	0						_	_			
	Sub Total (B)(2)	0	0	0	0	0	0	0	0	0		0	-0	0				0	
3		0	0	0	0	0	0	0	0				0	0				0	
(a)	Individuals	0	0	0	- 0		0	0		0		0	0	0				0	
	i. Individual			U	- 0		U	U	0	0	0	0	0	0	0	0	0	0	0
-	shareholders					İ													
	holding nominal			·	Ī														
	share capital up to																		
	Rs. 2 lakhs.		_		· .		ĺ						-						
		0	0	0	0	0	0	0	0	0	0	0	0	0	0	0	0	Q	0
	ii. Individual								•				T						
	shareholders	İ			ļ									•	:				
. [holding nominal				-						· .								
	share capital in												.		-				
1	excess of Rs. 2				.		·							i					
	lakhs.	0	0	0	o	О	o	o	О	ol	0	o	o	0	0	o	0	0	0
	NBFCs registered																		U
(b)	with RBI	0	0	О	o	o	o	o	0	o	o	o	o	0	0	0	_	0	_
(c)	Employee Trusts	0	0	. 0	0	0	0	0	0	0	0	0	- 0	0		0	- 0		0
									· <u>V</u>	<u> </u>						U		TS.	0

	Overseas								l		ı		<u> </u>		r -	1		Τ	
	Depositories(holdin								-					,		-			
	g DRs) (balancing				•														
(d)	figure)	0	0	0	^	١ ۾	ا ا	٠,		_	١ ۾	١ .	۔ ا		_ ا	٠ _	_	٠ _	_
(u)	ilguie)		U	U	.0	0	0	0	0	0	0	0	0	. 0	0	0	0	0	0
(e)	Any Other (Specify)	0	0	0	0	0	ا	0	0		0	o	0	0	۰ ا	0	0	0	_
	Trusts	0			0	0	0	0											
	Hindu Undivided								<u>_</u>	_	 		-		├		⊢ ັ	- 0	-
	Family	0	0	0	0	ه ا	ا ا	0	۰ ا	0	0	0	0	0	٥	۰ ا	ا ه	0	0
						-			<u>*</u>		<u> </u>					·		<u></u>	
	Foreign Companies	0	0	0	0	0	- 0	0	0	0	0	0	0	0	0	0	0	0	0
	Non Resident										l .								
	Indians (Non Repat)	0	0	0	0	0	0	0	о	0	о	о	0	0	о	0	0	0	0
	Non Resident																		
	Indians (Repat)	0	0	0	0	0	o	0	о	0	о	0	o	. 0	o	0	l o	0	0
	Clearing Member	0	0	0	0	0	0	0	0	0	0	0	0	0	0	0	0	0	0
	Bodies Corporate	0	0	0	0	0	0	. 0	0	0	0	0	0	0	0	0	0	0	0
	Sub Total (B)(3)	0	0	0	0	0	0	0	0	0	0	. 0	0	.0	0	0	. 0	0	0
					÷						i			-					
	Total Public																		
	Shareholding (B)=		:																
	(B)(1)+(B)(2)+(B)(3)	0	0	0	0	0	0	0	0	0	0	0	o	0	0	0	0	0	0

Details of the shareholders acting as persons in Concert including their Shareholding (No. and %):

Details of Shares which remain unclaimed may be given hear along with details such as number of shareholders, outstanding shares held in demat/unclaimed suspense account, voting rights which are frozen etc.

Note:

(1) PAN would not be displayed on website of Stock Exchange(s).

(2) The above format needs to be disclosed along with the name of following persons:Institutions/Non Institutions holding more than 1% of total number of shares

(3) W.r.t. the information pertaining to Depository Receipts, the same may be disclosed in the respective columns to the extent information available and the balance to be disclosed as held by custodian.

GENERATED ON: N.A

NSDL: N.A

Zuari Agri Sciences Limited

Table IV - Statement showing shareholding pattern of the Non Promoter- Non Public shareholder

Cate	Category & Name of	PAN	Nos. of	No. of	No. of	No. of	Total	Sharehol	Numbe	er of Vo	nting	Rights	No. of	Shareholdi	Number	of.	Numbe	or of	Numb
gory	shareholders		I	fully paid		shares		ding as a					Shares	ng , as a %		-			er of
			1	up equity		1		% of	securit				I	assuming	LOCKEU II	ii siiai es	pledge		equity
					1	1 .	held	total no.					g	full			otherv		shares
	· ·			held		Deposito		of shares	1				Outstandi	conversion			encum		held in
					held	ry		(calculat					ng	of	<u></u>		Cilouin		demat
					l	Receipts		ed as per	No of \	oting/		Total	convertibl	convertibl	No. (a)	As a %		As a %	erialis
								SCRR,	Rights			as a %	e	e .		of total	(a)	of total	ed
								1957)				of	securities	securities (Shares		Shares	form
,									Class	Class	Tot	(A+B+C		as a		held(b)		held(b)	
				•					eg: X	eg: y	ı)	Warrants)	percentag				·	
														e of				-	
				ľ						İ				diluted					
]		ļ									share					
										· .				capital)					
]													
					Ì		(VII) =	(VIII) As				1		(XI)=		<u> </u>			
	(1)	(11)	(111)	(IV)	(v)	(VI)	(IV)+(V	a%of		(IX	3		(x)	(VII)+(X)	(x	II)	/v	(III)	(XIV)
	``	`	` ′	``'	`-'	[``')+ (VI)	(A+B+C2		(***	,		\^,	As a % of	'^'	,	\ \ \ \ \ \ \ \ \ \ \ \ \ \ \ \ \ \ \	,	(AIV)
	Controller /DD							•		<u> </u>									_
	Custodian/DR Holder		_ ا		_				l _	_	_								
· +	Employee Benefit	0	0	0	0.	0	0	0	0	0	0	. 0	0	0	0	0	0	0	0
	Trust (under SEBI																		
	(Share based											·							-
	Employee Benefit)																	١.	l ·
2	Regulations, 2014)	0	Ö	۰ ا	۰ ا	ه ا	0	0	۰ ا	٥	٨	؍ ا	_ ا	_ ا				١ .	_
		0			"		U	<u>_</u>	<u>u</u>	 	0	0	0	0	0	0	0	0	0
	Total Non-Promoter-									·									
	Non Public												-						
	Shareholding (C)=																		
	(C)(1)+(C)(2)	0	0	0	0	о	0	0	o	0	0	0	o	о	0	0	0	Ιo	o

Note

(1) PAN would not be displayed on website of Stock Exchange(s).

(2) The above format needs to disclose name of all holders holding more than 1% of total number of shares

(3) W.r.t. the information pertaining to Depository Receipts, the same may be disclosed in the respective columns to the extent information available

GENERATED ON: N.A

NSDL: N.A



Shareholding Pattern under Regulation 31 of SEBI (Listing Obligations and Disclosure Requirements) Regulations, 2015

<u> </u>	1 1	Name of Listed Entity: Zuari Agro Chemicals Limited				 	
	2 S	Scrip Code/Name of Scrip/Class of Security: 534742				 	
	3 S	Share Holding Pattern Filed under: Reg. 31(1)(a)/Reg. 31(1)(b)/Reg.31(1)(c)				 	
	a.	if I madatities a second		-	••		
-	b				77.00	 	

 Particulars	Yes*	No*
 1 Whether the Listed Entity has issued any partly paid up shares?		No
2 Whether the Listed Entity has issued any Convertible Securities or Warrants?		
 3 Whether the Listed Entity has any shares against which depository receipts are issued?		No No
4 Whether the Listed Entity has any shares in locked-in?		
 5 Whether any shares held by promoters are pledge or otherwise encumbered?	Yes	No

* If the Listed Entity selects the option 'No' for the questions above, the columns for the partly paid up shares, Outstanding Convertible Securities/Warrants, depository receipts, locked-in shares, No of shares pledged or otherwise encumbered by promoters, as applicable, shall not be displayed at the time of dissemination on the Stock Exchange website. Also wherever there is 'No' declared by Listed Entity in above table the values will be considered as 'Zero' by default on submission of the format of holding of specified securities.

GENERATED ON :06/01/2016

NSDL: 31/12/2015



Zuari Agro Chemicals Limited
Table I - Summary Statement holding of specified securities

Category		of	paid up equity shares held	paid-up	No. of shares underlyin		Sharehold Ing as a % of total			ıts heid ir	each		Shares Underlyin	ing, as a %	Number of Loc shares	ked in	Number of Sha pledged or oth encumbered		Number of equity shares held in
1.		e15	·	equity shares held	B Depositor y Receipts	7	shares (calculate d as per	No of Voti			1%	+B+C)	Outstandi	conversio	No. (a)	total Shares		Shares	dematerialise d form
							SCRR, 1957)	Class eg: X	Class eg: y	Total				convertibl e		held(b)		held(b)	-
(1)	(u)	(111)	(IV) ·	(V)	(VI)	{VII} = {IV}+{V}+{VI}	(VIII)As a % of (A+B+C2)	÷.	(C	0			(X)	(X()= (VII)+(X) As a % of	(XII)		(XIII)	-	(xiv)
(A)	Promoter & Promoter Group	20	31056802	0		31056802	73.8428	0	. 0		0	0.0000	0	0.0000	0	0.0000	1815000	5,8441	31056802
	Public	32781	11001204	0	0	11001204	26.1572	0	0		0	0.0000	0	0.0000	. 0	0,0000			10617458
	Non Promoter - Non Public	•			. 0			. 0	0		이	0.0000	. 0	0.0000		0,0000			20027750
(C1)	Shares Underlying DRs	. 0	0	Ð	0	0	0.0000	0	0		0	0.0000	0	0.0000	0	0.0000		0.0000	0
	Shares Held By Employee Trust Total	0 32801	0 42058006	0	0	0 42058006	0.0000	0	0		0	0.0000	0	0.0000		0.0000	0	0.0000	0
		J2001.	42038000		U	42058006	100.0000	0			<u> </u>	0.0000	0	0.0000	0	0.0000	1879766	4.4694	41674260

GENERATED ON:06/01/2016

NSDL: 31/12/2015



Zuari Agro Chemicals Limited
Table II (I)(a)- Statement showing shareholding pattern of the Promoter and Promoter Group

Category	Category & Name of shareholders	PAN	1	No. of fully paid up equity shares held	No. of Partly paid	1 .	Total nos. shares held	Shareholdi ng as a %	Number of securities	Voting Righ	ts held in e	ach class of	Shares	Shareholdi		cked in	Number of Sha or otherwise e		Number of equity shares
· .			ers	snares neio	up equity shares	underlying Depositor	<u> </u>	of total					Underlyin						held in
				ł	heid	y Receipts		no of shares	No of Votin	ıg Rights		Total as a	g .	full	No. (a)	As a % of	No. (a)	As a % of	dematerialise
						,	:	(calculate	ľ			% of	Outstandi	conversio		total		total	form
								d as per	ļ			(A+B+C)	convertibl	n of convertibl		Shares	1	Shares	
			1		ĺ		ĺ	SCRR.	Class eg: X	Class eg: y	Total		e	CONVELCION		held(b)		held(b)	
ļ ·					1	1	ļ	1957)	ļ ·	İ			securities	securities					ŀ
					 	<u> </u>	<u> </u>			<u> </u>		<u> </u>	(including	(as a		i			
	(0)	(11)	1				(VII) =	(VIII) As.a	i .					(XI)=			1		
	"	(11)	(10)	(iv)	(v)	· (VI)	(IV)+(V)+ (VI)	% of		(1	X)		(X)	(A11)+(X)	(XI	1)	(XIII)	(XIV)
1	Indian		 		ļ			(A+B+C2)						As a % of	<u>.</u>				
	Individuals / Hindu Undivided		-		 											I			
(a)	Family		ј з	231027	ا ا	o	231027	0.5493											
·	Saroj Kumar Poddar	AFTPP2386N	1	129406	ŏ	0			0	. 0		0.0000		0.0000		0.0000	0	0.0000	23102
	Jyotsna Poddar	AFGPP2539E	1	71621	0	0				0		0.0000	0	0.0000		0,0000		- D20000	12940
	Basant Kumar Birla	AEKPB3110L	1	30000	0.	0	30000			0				0.0000		0.0000	0		7162
(b)	Central Government / State							T				3.000	 	5.0000	<u> </u>	0.0000	- 0	0.0000	3000
(c)	Government(s) Financial Institutions / Banks		0	0	0	0	0	0.0000	0	0	. 0	0.0000	0	0.0000	: (0.0000	۱ ،	0.0000	
(d) .	Any Other (Specify)	<u> </u>	0		0	0		0.0000	0		0	0.0000	0	0.0000			0	0.0000	
, <i>i</i>	Bodies Corporate		15 15	23334025	0	0		55.4806	0	0	0		0	0.0000		0.0000	1815000	7.7783	2333402
	Zuari Global Limited	AAACZ0306P	15	23334025 8411601	0	0		55,4806	. 0	0			0	0.0000		0.0000	1815000	7.7783	2333402
	Zuari Management Services	AAACE0300t		8411601	"	- 4	8411601	20.0000	. 0	0	0	0.0000	0	0.0000		0.0000	0	0.0000	841160
	Limited	AAACZ2903Q	1 1	5078909	ا	٥	5078909	40.0300		_									
	Sil Investments Limited	AABCS2899H	1	3208000	0	- 0	3208000	12.0760 7.6276	0	0	0	0.0000		0.0000	·	0.0000	0	0.0000	5078909
	Texmaco Infrastructure &		 	V			3208000	7,0276		0	. 0	0.0000	0	0.0000		0.0000	1815000	56.5773	3208000
	Holdings Limited	AABCT0814B	1	3000125	0	اه	3000125	7.1333	o	ام	. 0	0.0000							
								7.220		- 4		0.0000		0.0000		0,0000	0	0.0000	3000125
	Adventz Finance Private Limited	AABCB3016H	1	1424201	0	0	1424201	3.3863	. 0	o	0	0.0000	, n	0.0000		0.0000			
	New Eros Tradecom Limited	AADCN1278M	1	1196767	0	. 0	1196767	2.8455	Ö	0	. 0	0.0000	0	0.0000	0		U	0.0000	1424201
	Pilani investment And Industries Corporation Ltd.	AADOD76499	. 1													0.0000		0.0000	1196767
	Jeewan Jyoti Medical Society	AABCP7642R AAATJ1956E	1	434000	0		434000	1.0319	0	0	. 0	0.0000	0	0.0000	0	0.0000	o	0.0000	434000
	Duke Commerce Limited	AABCD0343F	1	138550 111000	0	0	138550	0.3294	0	0	0	0.0000	0	0.0000	0		0	0.0000	138550
	Rtm Investment And Trading Co.		-	111000	- 4	- 0	111000	0.2639	. 0	0	0	0.0000	0	0.0000	0	0.0000	0	0.0000	111000
	Ltd.	AABCR3995D	1	110768	a	اه	110768	0.2634	ا	ا]					
	Adventz Securities Enterprises						220700	0.2054		- 0		0.0000	- 0	0.0000	0	0.0000	0	0.0000	110768
	Limited	AACCP4398M	1	98804		0	98804	0.2349	0	0	.0	0.0000		0.0000	•	0.0000	اء		
	Ronson Traders Limited	AABCR3999R	1	63200	0	0	63200	0.1503	0	0	0	0.0000	0	0.0000	0	0.0000	0	0.0000	98804
	Scm Investment & Trading Co. Ltd.				1									******		0.0000		0.0000	63200
	Adventz Investment Company	AAECS1S69D	1	35000	. 0	- 0	35000	0.0832	0	0	0	0.0000	0	0.0000	. 0	0.0000		0.0000	35000
	1 1	AACCA1707B	4	15000	اء	ا۔						·	-	. 1		1			
		AABCR3996A	1	8100	0	0	15000 8100	0.0357 0.0193	0	0	0	0.0000	0	0.0000	·- D	0.0000	0	0.0000	15000
	Sub Total (A)(1)		18	23565052		0	23565052	56.0299	.0	0	. 0	0,0000	0	0.0000	0	0.0000	0	0.0000	8100
2	Foreign			220000	- 1	- 4	23303032	30,0239		. 0		0.0000	0	0.0000	. 0	0.0000	1815000	7.7021	23565052
ĺ			1.								· · · · ·		 			-			
	Individuals (Non-Resident			ŀ	ļ	i		Į						. [.	· .	
	Individuals / Foreign Individuals)		0	0	0	0		0.0000	0	a	٥	0.0000	0	0.0000		0.0000		0.000	_
	Government		0	0	0	0	0	0.0000	0	0	0		- 0	0.0000	0	0.0000	0	0.0000	
a	Institutions Foreign Portfolio Investor		0	. 0	0	0	0	0.0000	0	0	. 0		0	0.0000	0	0.0000	- 0	0.0000	0
	Foreign Portfolio Investor Any Other (Specify)		0	7/04750	0	. 0	0	0.0000	. 0	0	0	0.0000	0	0.0000	0	0.0000	0	0.0000	- 0
157	Bodies Corporate	·	2	7491750 7491750	0	<u> </u>	7491750	17.8129	. 0	. 0	0	0.0000	0	0.0000	0	0.0000	0	0.0000	7491750
XX III	Globalware Trading And Holdings		4	7491/50	· · · · · · ·	- 0	7491750	17.8129	0	. 0	0	0.0000	0	0.0000	0	0.0000	0	0.0000	7491750
		AECG3666K	1	7012000	0	ام	7012000	15 6727			_[·
	Coltrane Corporation Limited	ACCC0961F	1	479750	0	- 0	479750	16.6722 1.1407	0	0	0	0.0000	0	0.0000	0	0.0000	0	0.0000	7012000
	Sub Total (A)(2)		2	7491750	0	0	7491750	17.8129		0	0	0.0000	0	0.0000	. 0	0.0000	0	0.0000	479750
1:7/1	Total Shareholding Of Promoter								·		4	2.0000		0.0000	0	0.0000	- 0	0.0000	7491750
	And Promoter Group (A)= (A)(1)+(A)(2)			1	i			- 1			1	· 1							1
	CUTANICI		20	31056802	0	oi	31056802	73.8428	ام	· 0	0	0.0000	اه	0.0000	ام	0.0000	1815000	5.8441	31056802

Zuari Agro Chemicals Limited

Table III - Statement showing shareholding pattern of the Public shareholder

Category	Category & Name of shareholders	PAN	Nos. of sharehold ers	No. of fully paid up equity shares held	No. of Partly paid-up equity	No. of shares underlyin	Total nos. shares held	Sharehold ing as a % of total no. of	Number o of securiti	es	thts held in	ergining Personal	No. of Shares Underlyin	ing , as a	Number of shares		Number of Sh pledged or otl encumbered	ierwise	Number of equity share held in
					shares held	Depositor y Receipts		shares (cafculate d as per SCRR, 1957)		Class eg: y	Total	Total as a % of (A+B+C)	Outstandi ng convertibl e securities	conversio n of convertibl		As a % of total Shares held(b)	No. (a)	As a % of total Shares held(b)	demateriali d form
	(0)	(11)	(m)	(IV)	(v)	(VI)	(VII) = (IV)+(V)+ (VI)	(VIII) As a % of		(1) (X)	<u> </u>	(including	(XI)= (VII)+(X)		(XII)	(XIII	<u> </u>	(XIV)
1	Institutions			 		 		(A+8+C2)		· .				As a % of					1
a)	Mutual Fund		 	3090050	0	-			<u> </u>		<u> </u>							1	
	Reliance Capital Trustee Co Ltd		 	3030030	<u>-</u>	0	3090050	7.3471	0	0		0.0000	0	0.0000		0.0000	0	0.0000	30900
	A/C-Reliance Regular Savings															:			
	Fund-Equity Option	AAATR0090B		1200000	0	0	1200000	2.8532	. 0.	٥	c	0.0000		0.0000		0.0000	٥		l
	icici Prudential Value Fund Series 3	AAAAI0038F		761284	a	0	761284	1.8101	0	ç			<u> </u>			-		0.0000	12000
•			T				701204	1,6101	Ų.	v		0.0000	0	0.0000	1	0.0000	0	0.0000	7612
· · · · · · · · ·	Kotak Emerging Equity Scheme	AAATK4475F		512327	0	اما	512327	1.2181	ا ا	o	١.]	1 1			
)	Venture Capital Funds		0	0	0	0	0		0	0	0	0.0000	<u> </u>	0.0000		0.0000	0	0.0000	5123
)	Alternate Investment Funds		0	0	0	0	0		0				0			0 0.0000	-0	0.0000	
	Foreign Venture Capital]									0.0000	0	0.0000		0.0000	0	0.0000	
()	Investors		. 0	0	0	l ol	. 0	0.0000	e e	. n		0.0000	اما	0.0000					
)	Foreign Portfolio Investor		0	0	0	0	0	0.0000	0	- 0	- 0		- 0	0.0000		0.0000	0	0.0000	
1	Financial Institutions / Banks		32	4640	0	0	4640	0.0110	0	0	0		0	0.0000		0.0000	<u> </u>	0.0000	
	Insurance Companies		- 6	2281393	0	0	2281393	5.4244	0		0		0	0.0000		0.0000	0	0.0000	67
	Life Insurance Corporation Of India	AAACL0582H		1350526	. 0		4250000							0.0000		0 0.0000	0.	0.0000	228124
	General Insurance Corporation Of India						1350526	3.2111	0	0	0	0.0000	0	0.0000		0.0000	0	0.0000	135052
	IIIdia	AAACG0615N		565972	0	0	565972	1.3457	o	0	′. 0	0.0000	_ 0	0.0000		0.0000	0	0.0000	56597
a l	Provident Funds/ Pension Funds		l .							"						1 0.0000		0.0000	26597
	Any Other (Specify)		0	0	- 0	0	C	0.0000	0	. 0	0	0.0000	o	0.0000		0 0.0000		0.0000	
	Foreign Bank		19		0		1300276	3.0916	0	0	0	0.0000	0	0.0000		0.0000	217	0.0167	129987
	- ordigit burit	<u></u>	1	217	- 0	0	217	0.0005	. 0	0	0	0.0000	0	0.0000		0.0000	217	100.0000	123307
	Foreign Institutional Investors	•	18	1300059	0		1300059	3.0911	٥	n		0.0000							- 21
	Deutsche Securities Mauritius									- 4		0.0000		0.0000		0.0000	0	0.0000	129965
	Limited	AABCD9580C		899027	_ 0	. 0	899027	2.1376	0	أه	'n	0.0000	ا م	0.0000		اا	į	J	
	Sub Total (B)(1)		64	6676359	0	0	6676359	15.8742	0	n	0	0.0000		0.0000	- 12	0.0000	0	0.0000	89902
	Central Government/ State Government(s)/ President of		,						- 1	_ 1		0.0000		0.0000	. <i>:</i>	0.0000	217	0.0033	667179
	India					.		İ					,						
	Central Government / State									 									
	Government(s)		1	10655	0	0	10655	0.0253	اه	o	0	0.0000		0.0000		0.0000	ا۔		
	Sub Total (B)(2) Non-Institutions		1	10655	0	0	10655	0.0253	0	0	0	0.0000	0	0.0000		0 0.0000	0	0.0000	
	Individuals		 										- 1			- V.VVVV	- 0	0.0000	
_	Individual shareholders holding	 -		0	0	0	c	0.0000	0	0	0	0.0000	. 0	0.0000		0.0000		0.0000	
(C)	nominal share capital up to Rs. 2			- 1	. :	Ī			1					- 1	*****	- 550000		0.0000	
XXIV	akhs.	:			- 1		- 1			ļ	- 1	1]		1 1	ĺ	,	-
1 NOV	i. Individual shareholders		31786	2629699	0	. 0	2629699	6.2526	0	0	0	0.0000		0.000.0		0.0000	33968	1.2917	227065
3	olding nominal share capital in							-		T	i .						33308	1,2317	22/000
/0//	excess of Rs. 2 lakhs.	. 1	4	175752	n		175752	0.4179	n n		اه	0.0000		0.0000		1 1	í		

(b)	NBFCs registered with RBI		0	o	0	0	o	0.0000	0			0.0000		0.0000		0.0000		 	
(c)	Employee Trusts		G	0	0	0	0	0.0000								0.0000		0.0000	. 0
			- 1			<u>~</u>		0.0000	<u>'</u>			0.0000	<u> </u>	0.0000	0	0.0000	0	0.0000	0
ł	Overseas Depositories(holding		- 4	1								ļ.					. 1		
(d)	DRs) (balancing figure)	·	. 0	o	. 0	0	ام	0.0000	اما			0.0000	.	0.0000	_	l			
(e)	Any Other (Specify)		926	1508739	0	0	1508739	3.5873						0.0000	0	0.0000	0	0.0000	0
	Trusts			993					U U	<u>U</u>		0.0000		0.0000	0	0.0000	30581	2.0269	1499256
	Hindu Undivided Family	 -	292			U	993	0.0024	0	0	- 0	0.0000		0.0000	0	0.0000	0	0.0000	943
	Foreign Companies		292	153179	. 0	0	153179	0.3642	- 0	G.	0	0.0000	0	0.0000	0	0.0000	1000	0.6528	153179
			1	450	0	0	450	0.0011	0	0	. 0	0.0000	0	0.0000	0	0.0000	0	0.0000	1334.3
Į	Non Resident Indians (Non												<u> </u>			0.0000	<u>`</u>	0.0000	<u>υ</u>
	Repat)		103	22541	٥	o t	22541	0.0536	أم ا	a		0.0000	۱ .	0.0000	_		_		
	Non Resident Indians (Repat)		104	25009	0	n	25009	0.0595	0					0.0000	. 0	0.0000	0	0.0000	22541
	Clearing Member		106	102688					- 0	U		0.0000		0.0000	0	0.0000	0	0.0000	22172
	Bodies Corporate		316				102688	0.2442	0	0	0	0.0000	0	0.0000	··· 0	0.0000	5338	5.1983	102688
	Sub Total (B)(3)			1203879	0	C	1203879	2.8624	0	. 0	0	0.0000	0	0.0000	0	0.0000	24243	2.0137	1197733
			32716	4314190	0	. 0	4314190	10.2577	0	0	. 0	0.0000	0	0.0000	n	0.0000	64549	1.4962	
	Total Public Shareholding (8)=		1								-		 	2.0000		0.000	94349	1.4962	3945664
L	(B)(1)+(B)(2)+(B)(3)	3	32781	11001204	o	o	11001204	26.1572				0.0000	اما	A 5000	_	i		. }	
								-014312				0.0000	<u> </u>	0.0000	. 0	0.0000	64766	0.5887	10617458

Details of the shareholders acting as persons in Concert including their Shareholding (No. and %):

Details of Shares which remain unclaimed may be given hear along with details such as number of shareholders, outstanding shares held in demat/unclaimed suspense account, voting rights which are frozen etc.

(1) PAN would not be displayed on website of Stock Exchange(s).

(2) The above format needs to be disclosed along with the name of following persons:Institutions/Non institutions holding more than 1% of total number of shares

(3) W.r.t. the information pertaining to Depository Receipts, the same may be disclosed in the respective columns to the extent information available and the balance to be disclosed as held by custodian.

GENERATED ON :06/01/2016

NSDL: 31/12/2015



Zuari Agro Chemicals Limited

Table IV - Statement showing shareholding pattern of the Non Promoter- Non Public shareholder

	-	PAN	Nos. of	No. of fully	No. of	No. of shares	Total nos.	Sharehold	Number of	Voting Rig	hts held in o	each class	No. of	Sharehold	Number of Lo	cked in	Number of Sh	ares	Number of
огу	shareholders		sharehol		Partly	underlying	shares held		of securitie				Shares	ing , as a	shares		pledged or oth		equity shares
]			ders	equity		Depository	[of total					Underlyin				encumbered		held in
	1			shares held	1	Receipts		no. of	No of Voti	ng Rights		Total as a	g	assuming	No. (a)	As a % of	No. (a)	As a % of	dematerialise
l					shares held		İ	shares	1			% of	Outstandi	full :		total	1.0.(0)	total	d form
	1 .				neia		·	(calculate	,			JULI DICI	ng	conversio		Shares		Shares	
ļ] .	ŀ		d as per SCRR,	Class eg: X	Class eg: y	Total	1	convertibl	4		held(b)	1	held(b)	
					Ì			1957)					securities	convertible	·				
<u> </u>								,	j .	,	l	1	,	securities					1
				1			0.00	(Viii) As a	-		·			(XI)=				·	
l	(1)	(11)	(111)	(IV)	(V)	(VI)	(VII)= (IV)+(V)+ (VI)	% of	l ·	(1	X)		(x)	(VII)+(X)	(XI	1)	_{{XIII}	1}	(XIV)
							(10)1(0)1	(A+B+C2)	İ.,					As a % of	,	•		•	1
	1 Custodian/DR Holder		0	0	0	0	0	0.0000	0	0	0	0.0000	0	0.0000	: (0.0000	-	0.0000	
	Employee Benefit Trust (under										l								
	SEBI (Share based Employee	·			1	1							·			1	İ		1
	2 Benefit) Regulations, 2014)		0	o			,	0.0000			١.,	0.0000				.]		į	
				· ·	ا ا			0.0000	- "		U	0.0000		0.0000		0.0000		0.0000	
	Total Non-Promoter- Non Public							1										ł	
	Shareholding (C)= (C)(1)+(C)(2)		0	0	0	0	o	0.0000	ا ا	0	0	0.0000	0	0.0000		0.0000	. 0	0.0000	

Note:

(1) PAN would not be displayed on website of Stock Exchange(s).

(2) The above format needs to disclose name of all holders holding more than 1% of total number of shares

(3) W.r.t. the information pertaining to Depository Receipts, the same may be disclosed in the respective columns to the extent information available

GENERATED ON:06/01/2016

NSDL: 31/12/2015



Shareholding Pattern under Regulation 31 of SEBI (Listing Obligations and Disclosure Requirements) Regulations, 2015

 2 Scrip	Code/Name of Scrip/Class of Security: 534742		· ·
3 Share	Holding Pattern Filed under: Reg. 31(1)(a)/Reg. 31(1)(b)/Reg.31(1)(c)		
a.	If under 31(1)(b) then indicate the report for Quarter ending		
b.	If under 31(1)(c) then indicate date of allotment/extinguishment	 	

•	Particulars	Yes	* N
1	Whether the Listed Entity has issued any partly paid up shares?		N
2	Whether the Listed Entity has issued any Convertible Securities or Warrants?		No
3	Whether the Listed Entity has any shares against which depository receipts are issued?		Ne
	Whether the Listed Entity has any shares in locked-in?		No
5	Whether any shares held by promoters are pledge or otherwise encumbered?	Yes	

* If the Listed Entity selects the option 'No' for the questions above, the columns for the partly paid up shares, Outstanding Convertible Securities/Warrants, depository receipts, locked-in shares, No of shares pledged or otherwise encumbered by promoters, as applicable, shall not be displayed at the time of dissemination on the Stock Exchange website. Also wherever there is 'No' declared by Listed Entity in above table the values will be considered as 'Zero' by default on submission of the format of holding of specified securities.

GENERATED ON :06/01/2016

NSDL: 31/12/2015



Zuari Agro Chemicals Limited
Table I - Summary Statement holding of specified securities •

Category	Category of shareholder	of	paid up equity shares held	No. of Partly paid-up equity	No. of shares underlyin	Total nos. shares held	ing as a % of total	of securitie		nts held in	each dass .	No. of Shares Underlyin	ing, as a %]		Number of Sha pledged or oth encumbered		Number of equity shares held in
				shares held	Depositor y Receipts		no. of shares (calculate d as per	No of Voti	ng Rights Class eg: y	T-1-3	Total as a % of (A+B+C)	g Outstandi ng convertibl	conversio	1	As a % of total Shares held(b)		As a % of total Shares held(b)	dematerialise d form
· .	-						SCRR, 1957)	Class eg. A	Crass eg: y	TOLA		securities	convertible e securities				,	
(I)	(0)	(111)	(iv)	ક	(VI)	(VII) = (IV)+(V)+ (VI)	(VIII)As a % of (A+B+C2)		(6)	() -		(x)	(XI)= {VII}+{X} As a % of	(XII))IIIX)	}.	(XIV)
A)	Promoter & Promoter Group	20	31056802	0	0	31056802	73.8428	0	C		0.0000	. 0	0.0000	0	0.0000	1815000	5.8441	3105680
8)	Public	32781	11001204	0	0	11001204	26.1572	0	0	• (0.0000	0			0.0000	64766		
g	Non Promoter - Non Public	1			0			0	0		0.0000	: 0	0.0000		0.0000	0	0.0000	
C1)	Shares Underlying DRs	0	0	0	0		0.0000	0	0		0.0000	'0	0.0000	Ó	0.0000	0	0.0000	
C2)	Shares Held By Employee Trust	0	0	0	0	0	0.0000		0		0.0000		0.0000	0	0.0000	0	0.0000	1
	Total	32801	42058006	0	0	42058006	100.0000	0	0	- (0.0000	0	0.0000	0	0.0000	1879766	4.4694	4167426

GENERATED ON :06/01/2016

NSDL: 31/12/2015

COSL :31/12/2015



Zuari Agro Chemicals Limited
Table II (1)(a)- Statement showing shareholding pattern of the Promoter and Promoter Group

		•		,															~
Category	Category & Name of shareholders	PAN	Nos. of	No. of fully	No. of	No. of	Total nos.	5hareholdi	Number of	Voting Righ	ts held in ea	ch class of	No. of	Shareholdi	Number of Lo	rked in	Number of Shar	res pledged	Number of
			sharehold	paid up equity	Partly paid	shares	shares held	ng as a %	1	voung mgn	- 11010 III 60	2.1 2(033 0)	Shares	ng,asa%	F	CKCO III			1
1	1		3	shares held		1	Silates Held		I					1	snares		or otherwise encumbered		equity shares
ł	ļ		ers	snares Reid	up equity	underlying		of total	Ĺ				Underlyin	assuming				:	held in
1			i	1	shares	Depositor		no. of	No of Votin	ng Rights	7	Total as a	g	full	No. (a)	As a % of	No. (a)	As a % of	dematerialise
1	i	-		1	held	y Receipts		shares			,	% of	Outstandi	conversio	,,,,,,	total		total	form
	ļ			1	1.	1		(calculate	i		ŀ	(A+B+C)	ng	n of	1	1	1	1	Ì
				1	I .			d as per				(A+B+C)	1	convertibl		5hares	1	Shares	ŀ
1.	1	1	ı	1.		1	i i	SCRR.	Class eg: X	Class eg: y	Total	1	-	_	1	held(b)	1	held(b)	
		1	i	1					1.	1 7.	(!	1	e	e]	!	i
1		1		1				1957)	1 '	1 '	f !	1	securities	securities		ŀ		i '	
	<u> </u>			<u> </u>	ļ			<u> </u>			<u> </u>	l	(including	(asa	<u> </u>				
1	1 .		i	İ		1		(VIII) As a	1				1	(XI)=	1				
1	(0)	(11)	(10)	(iv)	(v)	(VI).	(VII) =	% of	1	(6)	χì		(x)	(VII)+(X)	رم ا	ar)	(XII)	, '	/www
	"	77	,,	""	l '''	1 100	(IV)+(V)+ (VI)	(A+B+C2)	ł	,,,	4		\ \^,	As a % of	l "	,	(/////	, ,	. (XIV)
 				<u> </u>		1		[A+B+CZ]	↓					732 7001					<u> </u>
	1 Indian					<u> </u>	-	<u> </u>		L	1	<u> </u>	1	1	ł.	1		1	
i	Individuals / Hindu Undivided														1				1
(a)	Family	1 .	3	231027	d o	0	231027	0.5493	s n		ا م	0,0000	ا ا	0.0000		0.0000	d d	0.0000	231027
	Saroj Kumar Poddar	AFTPP2386N	1	 	·		129406						·						
<u> </u>		†	+			<u> </u>		-1			_	0.0000				0.0000		0.0000	·
	Jyotsna Poddar	AFGPP2539E	1	71621	 	0	71621					0.0000				0.0000	0	0.0000	71621
L	Basant Kumar Birla	AEKPB3110L	1	30000	0	0	30000	0.0713	0	0	0	0.0000	0	0.0000	ļ:	0.0000	0	0.0000	30000
1	Central Government / State	1	1	.)	1			1		1	1		1		ł				
(b)	Government(s)		0	ol o	0	0	n	0.0000) o	0	0	0.0000	ا ا	0.0000	l i	0.0000	, 6	0.0000	
(c)	Financial Institutions / Banks	t	1 0			0	<u>~</u>	0.0000		0	·		 						.
(d)		 					7							-		0.0000		0.0000	1 0
140	Any Other (Specify)		15			. 0	-			0		0.0000		0.0000		0.0000		7,7783	
ļ	Bodies Corporate		15	23334025	0	0	23334025	55.4806	5 0	0	0	0.0000	.] 0'	0.0000		0.0000	1815000	7,7783	23334025
	Zuari Global Limited	AAACZ0306P	1 1	8411601	. 0	0	8411601	20.0000	0	0	0	0.0000	0	0.0000		0.0000	0	0,0000	8411601
	Zuari Management Services	· · · · · ·						1	1				1		<u> </u>				
1	Limited	AAACZ2903Q	1 .	5078909	ه ا		5078909	12.0760	ا ا	'ما	ا ما	0.0000	لم ال	0.0000	.		ا ا		
 	Sil Investments Limited			+			****			ļ <u>.</u>	<u> </u>			0.0000	 	0.0000		0.0000	
 		AABCS2899H	1	3208000	0	0	3208000	7.6276	0	0	O	0.0000	0	0.0000		0.0000	1815000	56.5773	3208000
	Texmaco Infrastructure &		1	1	1			1	1]	1 1	1 ' '		í '	ľ]		[]	
L	Holdings Limited	AABCT0814B] 1	3000125	. 0	0	3000125	7.1333	s] o	0'	. 0	0.0000	· 0	0.0000	1 .	0.0000	ol al	0.0000	3000125
			1				·		1							-	-		1
i i	Adventz Finance Private Limited	AABCB3016H	1 1	1424201	٥		1424201	3.3863		ا	ا ما	0.0000	ا ا	0.0000	j	0 0000	ا ا		
···	New Eros Tradecom Limited	AADCN1278M	1 1		1 0	_			1							0.0000		0.0000	
	Pilani Investment And Industries	AADCN1276W	-	1130/0/	 . 	<u> </u>	1130/0/	2.8455	ļ		0	0.0000	0	0.0000	 	0.0000	0	0.0000	1196767
l				1	i			1	1	,	i l] /	4 '	1	ì	1	i 1	!
	Corporation Ltd.	AABCP7642R	1	434000	0	0	434000	1.0319	0	0	0	0.0000	o'	0.0000	ł	0.0000	l ol	0.0000	434000
	Jeewan Jyoti Medical Society	AAATJ1956E	1	138550	0	0	138550	0.3294	0	0	0	0.0000	0	0.0000		0.0000	o	0.0000	
	Duke Commerce Limited	AABCD0343F	1	111000	0	.0	111000	0:2639	0	0	n	_		0.0000		0.000.0			
	Rtm Investment And Trading Co.	· · · · ·	†					1	 -		·	0.0000	 	0.0000		0.0000		0.0000	111000
1	Ltd.	AABCR3995D	ـ ا	440700	١ .	ا ا			' ا						ı		i I	ı l	1
		AABCK3995U	1	110768		. 0	110768	0.2634	0	0	. 0	0.0000	0	0.0000		0.0000	0	0,0000	110768
[Adventz Securities Enterprises]	ł			1 '	,		i l	('	!	į !	l		1	. 1	
'	Limited	AACCP4398M	1	98804	0	0	98804	0.2349	0	0	. 0	0.0000	0	0.0000	į .	0.0000	l o	0.0000	98804
	Ronson Traders Limited	AABCR3999R	1	63200	0	. 0	63200	0.1503	0	0	0	0.0000	0	0.0000		0.0000			
	Scm Investment & Trading Co.		1	1									 			7 5.555	 	0,0000	03200
1	Ltd.	AAECS1569D	1	35000		0	35000	0.0832	, ,		اما	0.0000	ا ا	0.0000	1				l
 	Adventz Investment Company		+	33000	- <u> </u>	<u>"</u>	33000	0.0032	 "	ļ		0.0000	<u> </u>	0.0000		0.0000	0	0.0000	35000
l .			I	i _				1 . '	1 !	1 1	1. 1	1 !		1	1	1. '	1 1	, 1	1
<u> </u>	Private Limited	AACCA1707B	1	15000	0	0	15000			0	0	0.0000	[0	0.0000		0.0000	0	0,0000	15000
	Ricon Commerce Ltd.	AABCR3996A	1	8100	0	0	8100	0.0193	0	0	0	0.0000	0	0,0000		0.0000	o	0.0000	8100
l -	Sub Total (A)(1)		18	23565052	0	0	23565052	56.0299	0	0	n	0.0000	-	0,0000	<u> </u>	0.0000		7.7021	23565052
	2 Foreign		†	1	<u>-</u>	<u> </u>		T	<u> </u>	<u> </u>			<u> </u>	0000		- 5.0000	1017000	1.7021	23303032
		<u> </u>			 	-		 	 	 	,	 		 	⊢—	 	<u> </u>		ļ
	Lauren au		1	ŀ	1			1 '	1 /	1 1	, I	, ,		ı l	ł .	1 '	1 . 1	. 1	1
	Individuals (Non-Resident			ľ				l '	'	1 1	i	1 4			1	1 '	1 1	. 1	ı
(a)	Individuals / Foreign Individuals)		. 0	<u> </u>	0	0	0	0.0000	<u> </u>	o	O	0.0000	0	0.0000	1 :	0000.0	l ol	0.0000	n
(b)	Government		0	. 0	0	Ö	0	0.0000	. 0	0	0	0.0000	0			0.0000			
(c)	Institutions		0			,	n	0.0000				0.0000				-			
	Foreign Portfolio Investor		0		0	0							"	0.0000	<u> </u>	0.0000	0	0,0000	0
							0	0.0000							<u> </u>	0.0000	0		0
150 (1)	Any Other (Specify)	<u></u>	2		0	0	7491750			. 0		0.0000	0	0.0000	<u> </u>	0.0000	0.	0.0000	7491750
	Bodies Corporate		2	7491750	0	. 0	7491750	17.8129	0	. 0	0	0.0000	0	0.0000	1	0.0000	o	0.0000	7491750
\\`>	A Globalware Trading And Holdings			1						 		, , , , , ,				1			, 7, 2, 1, 30
ا بر ا	Umited	AAECG3666K	1 .	7012000		ı o	7012000	16.6722	ا ا		اء	0.0000	ا ا	0.000	1.	''		1	
- T			+							- 0	0	-		00000	 '	0.0000	0	0.0000	7012000
	A LINE CORPORATION LIMITED	AACCC0961F	1		. 0		479750	1.1407					•	0.0000	[0.0000	0	0.0000	479750
 	(A)(2)		2	7491750	. 0	0	7491750	17.8129	0	0	0	0.0000	0	0.0000	L	0.0000	0	0.0000	7491750
/3	Total Shareholding Of Promoter							-								1			1
	/V	1	1	i	1			! '	1 1	1 1		, 1	1 I		1	1	, 1	. 1	. 1
100	/And Promoter Group (A)=													, ,		1 .			
Juains	Adhrane Corporation Limited Sylo Total (A)(2) Total Shareholding Of Promoter And Promoter Group (A)= (A)(1)+(A)(2)		20	31056802	. 0		31055000	73.8428	ا ا	اء		. 0.0000	ا ا	0.0000		0.0000	1815000	5,8441	31056802

Zuari Agro Chemicals Limited

Table III - Statement showing shareholding pattern of the Public sharehold

tegory	Category & Name of shareholders	PAN	Nos. of sharehold ers	paid up equity shares held	No. of Partly paid-up equity	No. of shares underlyin	Total nos. shares held	Sharehold ing as a % of total no. of	of securiti	es	ghts held in		No. of Shares Underlyin	ing , as a %	Number of Locked in shares		Number of Shares pledged or otherwise encumbered		Number of equity shares held in dematerialise d form
			,		shares held	g Depositor y Receipts		shares (calculate d as per SCRR,	No of Voting Rights Class eg: Class eg: y Total		Total as a % of (A+B+C)	Outstandi ng convertibl e	conversio	No. (a)	As a % of total Shares field(b)	No. (a)	As a % of total Shares held(b)		
								1957)	 ^	1	1		securities	e	1				
		145	Ferni				(Vii) =	(VIII) As a			1	<u></u>		securities (XI)=		<u> </u>			-
	(1)	(0)	(10)	(IV)	(V)	(VI)	(IV)+(V)+ (VI)	% of (A+B+C2)	ļ	. 1	(IX)		(X)	(VII)+(X) As a % of	(x	H) .	(Xtii	}	(X
	Institutions										T	T			-	1			┧
·	Mutual Fund		7	3090050	C	0	3090050	7.3471	0	. () (0.0000	G	0.0000	T	0.0000	0	0.0000	,
	Reliance Capital Trustee Co Ltd A/C-Reliance Regular Savings	,							-				:						
-	Fund-Equity Option	AAATR0090B		1200000		0	1200000	2.8532	0) (0.0000	0	0.0000		0,0000	0	0.0000	
,	Icici Prudential Value Fund Series 3	AAAAI0038F		761284	: 0	0	761284	1.8101	0	1		0.0000	. 0	0.0000		0.0000	o	0.0000	
	Kotak Emerging Equity Scheme	AAATK4475F		512327		,	512327	1.2181	,		, ,	0.0000	,	0.0000					
	Venture Capital Funds		. 0					0.0000	0			· · · · · · · · · · · · · · · · · · ·	, 0	0.0000		0.0000	0	0.0000	
	Alternate Investment Funds		0) (0	0.0000		0.0000	0	0.0000	
	Foreign Venture Capital			· -							1	1				- 0.0000	-	0.0000	1
	Investors		0			0	0	.0.0000	0	· ·		0.0000	0	0.0000		0.0000	. 0	0.0000	
	Foreign Portfolio Investor		0					0.0000	0) (0.0000	0	0.0000		0.0000	0	0.0000	
	Financial Institutions / Banks		32			<u> </u>) (0	0.0000		0.0000	0	0.0000	
	Insurance Companies Life Insurance Corporation Of		5	2281393	0	G	2281393	5.4244	. 0)	0.0000	0	0.0000		0.0000	. 0	0.0000	
	India	AAACL0582H		1350526		م ا	1350526	3,2111	,	1,		0.0000	اما	0.0000		0.0000			
	General Insurance Corporation Of India	AAACG0615N		565972	0	1	565972	1.3457		i i		0.0000	0	0.0000		0.0000	0	0.0000	
						1 ~	50,572	1.0439	1	<u> </u>	Ή `	0.0000	· ·	0.0000		0.0000	0,	0.0000	
	Provident Funds/ Pension Funds		0	0	0	0	0	0.0000	0			0.0000	.0	0.0000		0.0000	. 0	0.0000	
 .	Any Other (Specify)		19		. 0	· · · · ·	1300276			,) (.0	0.0000		0.0000	217		
	Foreign Bank		1	217	0	0	217	0.0005	0			0.0000	0	0.0000		0.0000	217		
	Foreign Institutional Investors		1		ا .	_	4900		1]	1		1					17
· · · · · ·	Deutsche Securities Mauritius		18	1300059	0	0.	1300059	3.0911	0) (0.0000	0	0.0000		0.0000	0	0.0000	
	Limited	AABCD9580C	1 .	899027	0		899027	2.1376		l .			_				[
	Sub Total (B)(1)		64) (0.0000	- 0	0.0000		0.0000	0		
	Central Government/ State		- 34	3070333	<u>"</u>		00/0339	13.6/42		 	1	0.0000	.0	0.0000	<u> </u>	0.0000	217	0.0033	- 6
2	Government(s)/ President of India			. :														.,	
	Central Government / State		1			1			1							1			
	Government(s)		1	10655	0	0	10655	0.0253				0.0000	0	0.0000		0.0000	0	0.0000	
	Sub Total (B)(2)	ļ	1	10655	0	0	10655	0.0253	0		0	0.0000	0	0.0000		0.0000	0	0.0000	-
	Non-Institutions Individuals	<u> </u>	 			<u> </u>			·										
1	i. Individual shareholders holding		 	0	- 0	0	0	0.0000	0		0	0.0000	. 0	0.0000		0.0000	. 0	0.0000	
11.	nominal share capital up to Rs. 2	:		,		1		l						.					
15011	lakhs.		31786	2629699		ا ا	2629699	6.2526				0.0000		0.000					
77-1	ii. Individual shareholders		31,30			 	2023033	U-2320	- "		0	0.0000	0	0.0000	<u> </u>	0.0000	33968	1.2917	2
	holding nominal share capital in	٠.	1			[·]				· .		•		I				,	
1.0	excess of Rs. 2 lakhs.	•	4	175752	n	ه ا	175752	0.4179		١,)	0.0000	G	0.0000		0.0000		0.0000	

ь)	NBFCs registered with RBI	0	0	0	0,	.10	0.0000	1 0	<u>, o'</u>	4	0 0.	.0000	0	0.0000	1 1	0.0000	(0 ¹	0.0000	.4
c)	Employee Trusts	0	0	0	0,	0	0.0000	0	0'	4	0 0./	.0000	0	0.0000		0.0000	0	0.0000	1
				,	1	1	,	1	,		T		J	, 	1	1	1		1
	Overseas Depositories(holding		1	, 1	, ,	1 1	. ,	1 ,	4 '	1		- 1	J	, ,	ſ	,	1	j. 1	1
4)	DRs) (balancing figure)	0	0	<u> </u>	0,	<u>r</u> ol	0.0000	0	<u>, o'</u>	4	0 0.7	.0000	oj	0.0000	(r	0.0000	1 0	0.0000	á.
<u>2)</u>	Any Other (Specify)	926	1508739	o	, <u>o</u> ,	1508739	3.5873	0	(O'	4	0 0/	.0000	0	0.0000	(· · · · ·	0.0000	30581	2.0269	149925
	Trusts	4	993	. 0	0'	993	0.0024	1 0	0'	4	0 0.	.0000	0	0.0000	1 7	0.0000	-	0.0000	
	Hindu Undivided Family	292	153179	. 01	0,	153179	0.3642	1 0	0'	4	0 0/	.0000	O	0.0000	(0.0000	1000		
	Foreign Companies		450	01	0,	450	0.0011	1 0	, 0	$\sqrt{}$	0 0./	.0000	0	0.0000	(7	0.0000		0.0000	
	Non Resident Indians (Non			, — —	1 7			,	,					, —	1	 	1		1
	Repat)	103	22541	, ol	(0'	22541	0.0536		, o'	4	0 0./	.0000		0.0000	1	0.0000	(o	0.0000	2254
	Non Resident Indians (Repat)	104	25009	0	1 0	25009	0.0595	1 0	ر	/		0000	0	0.0000		0.0000		0.0000	
	Clearing Member	106	102688	. 0	0,	102688	0.2442	1 0	0	$\sqrt{}$.0000	ol	0.0000	(· · · · · · · · · · · · · · · · · · ·	0.0000			
	Bodies Corporate	316	1203879	0	1 . 0,	1203879	2.8624	1. 0	, 0,	/ 		.0000	0	0.0000	1 /	0.0000		<u> </u>	
	Sub Total (8)(3)	32716	4314190	0	0	4314190	10.2577	1 0	0	/		.0000	0	0.0000	1 7	0.0000			
	Total Public Shareholding (B)=			, —	1 7					<u> </u>	-	-	-		(1 0.5555,	1	1.4502	1 35730
	(B)(1)+(B)(2)+(B)(3)	32781	11001204	. o ^j	a o ^l	11001204	26.1572	ام ا	(e ⁾	$A \rightarrow -$	0 0	.0000	اه	0.0000		0.0000	64766	0.5887	106174

Details of the shareholders acting as persons in Concert including their Shareholding (No. and %):

Details of Shares which remain unclaimed may be given hear along with details such as number of shareholders, outstanding shares held in demat/unclaimed suspense account, voting rights which are frozen etc.

(1) PAN would not be displayed on website of Stock Exchange(s).

(2) The above format needs to be disclosed along with the name of following persons: Institutions/Non Institutions holding more than 1% of total number of shares

(3) W.r.t. the information pertaining to Depository Receipts, the same may be disclosed in the respective columns to the extent information available and the balance to be disclosed as held by custodian.

GENERATED ON :06/01/2016

NSDL: 31/12/2015



Zuari Agro Chemicals Limited

Table IV - Statement showing shareholding pattern of the Non Promoter- Non Public shareholder

Categ	Category & Name of shareholders		sharehol ders	paid up equity	Partly paid-up	No. of shares underlying Depository	Total nos. shares held	Sharehold ing as a % of total			hts held in		Shares Underlyin	ing, as a %	Number of Loc shares	ked in	Number of Sha pledged or oth encumbered	erwise	Number of equity shares held in
			· .	shares held	equity shares held	Receipts		shares (calculate d as per SCRR,	No of Voti	· ·	Total	(A+B+C)	Outstandi ng convertibl e	conversio n of convertibl	No. (a)	As a % of total Shares held(b)	No. (a)	As a % of total Shares held(b)	dematerialise d form
	(1)	(11)	(III)	(IV)	(V)	(v1)	(VII) = {IV}+(V}+ (VI)	(VIII) As a % of (A+B+C2)		(x)	1	securities (including (X)	- '	(XII))	(XIII)	(XIV)
	Custodian/DR Holder Employee Benefit Trust (under SEBI (Share based Employee Benefit) Regulations, 2014)		0	0	0	0	0	0.0000		0	0	0.0000	0	0.000.0	0	0.0000		0.0000	
	Total Non-Promoter- Non Public Shareholding (C)= (C)(1)+(C)(2)		0	0	0	0	0	0.0000	0	0	0	0.0000	0			0.0000	0		

Note:

(1) PAN would not be displayed on website of Stock Exchange(s).

(2) The above format needs to disclose name of all holders holding more than 1% of total number of shares

(3) W.r.t. the information pertaining to Depository Receipts, the same may be disclosed in the respective columns to the extent information available

GENERATED ON :06/01/2016

NSDL: 31/12/2015

CDSL:31/12/2015



ZUARI AGRO CHEMICALS LIMITED

ANNEXURE 6(A), 6(b), 6(c) & 6(d)

The Financial Details of the Transferee Company for the previous 3 years as per the audited statement of accounts

Name of the Company		ZUARI AGF	RO CHEMICALS LIMITED	(Transferee Company (Rs. In Lac
Particulars	As per the 6 months audited financials ending on 30/09/2015	As per last audited F.Y. (2014-15)	1 year prior to the last audited F.Y. (2013-14)	2 year prior to the last audited F.Y. (2012-13)
Equity Paid up Capital	4,205.80	4,205.80	4,205.80	4,205.80
Reserves & Surplus	76,646.78	76,130.88	76,359.49	75,221.62
Carry forward Losses	<u>-</u>	-	_	75,221.02
Net Worth	80,852.58	80,336.68	80,565.29	79,427.42
Miscellaneous Expenditure	1,710.63	3,801.97	3,316.49	3,803.23
Secured Loans	236,745.28	203,201.02	241,376.76	247,381.02
Unsecured Loans	35,000.00	35,000.00	20,000.00	44,000.00
Fixed Assets	41,302.47	36,381.75	31,446.10	26,899.34
Income from Operations	288,247.20	550,761.14	517,589.74	523,740.70
Total Income	292,998.29	555,630.95	521,986.26	529,529.38
Total Expenditure	292,192.40	553,558.33	519,916.52	526,481.16
Profit before Tax	805.80	2,072.62	2,069.74	3,048.22
Profit after Tax	515.89	1,236.60	2,614.04	2,444.63
Cash Profit	-		2,014.04	2,444.03
EPS	1.23	2.94	6.22	5.81
Book Value	80,852.58	80,336.68	80,565.29	79,427.42



ZUARI FERTILISERS AND CHEMICALS LIMITED

The Financial Details of the First Transferor Company for the previous 3 years as per the audited statement of accounts

Name of the Company		ZUARI FERTILISERS A	ND CHEMICALS LIMITED (First Transferor Company)
				(Rs.)
Particulars	As per the 6 months	As per last audited	1 year prior to the last	2 year prior to the last
•	audited financials	F.Y. (2014-15)	audited F.Y. (2013-14)	audited F.Y. (2012-13)
	ending on 30/09/2015			
			,	
Equity Paid up Capital	153,500,000	1,535,00,000	1,535,00,000	500,000
Reserves & Surplus	(682,080,766)	-362,597,258	-124,548,088	
Carry forward Losses	-	-	_	-
Net Worth	(528,580,766)	-209,097,258	28,951,912	-48,149,947
Miscellaneous Expenditure	2,287,356	1,946,129	211,124	
Secured Loans	2,858,600,000	436,100,000		
Unsecured Loans	4,390,425,000	2,179,925,000		
Fixed Assets	767,800,179	757,321,872	499,374,603	
Income from Operations	128,333,070	-	93,60,000	
Total Income	187,598,248	62,563,588	68,834,847	
Total Expenditure	507,081,756	300,612,758	144,732,988	
Profit before Tax	(319,483,508)	(238,049,170)	(75,898,141)	-34,617,510
Profit after Tax	(319,483,508)	-238,049,170	-75,898,141	·
Cash Profit	-	-	-	
EPS	(20.81)	-15.51	-14.12	-692.35
Book Value	767,800,179	75,396,926		



ZUARI SPECIALITY FERTLISERS LIMITED (Formerly Known as ZUARI ROTEM SPECIALITY FERTILIZERS LIMITED)

The Financial Details of the Second Transferor Company for the previous 3 years as per the audited statement of accounts

Name of the Company		ZUARI SPECIALITY	FERTILISERS LIMITED (Se	cond Transferor Company) (Rs)
Particulars	As per the 6 months audited financials ending on 30/09/2015	As per last audited F.Y. (2014-15)	1 year prior to the last audited F.Y. (2013-14)	2 year prior to the last audited F.Y. (2012-13)
Equity Paid up Capital	69,150,020	69,150,020	69,150,020	69,150,020
Reserves & Surplus	32762810	18,450,571	4,093,722	41,197,102
Carry forward Losses		-		-
Net Worth	101912830	87,600,591	73,243,742	11,03,47,122
Miscellaneous Expenditure			-	-
Secured Loans	79080634	66,417,510	50,743,256	70,911,393
Unsecured Loans	19952197	95,569,965	20,156,134	
Fixed Assets	141431817	147,514,535	161,107,573	168,577,638
Income from Operations	254912791	655,737,758	370,950,407	406,212,197
Total Income	256049508	657,607,825	375,346,594	406,958,531
Total Expenditure	237681324	619,651,936	386,639,028	366,249,307
Profit before Tax	6487173	13,546,469	-35,092,975	14,665,458
Profit after Tax	14312239	14,356,849	-37,103,380	8,612,489
Cash Profit	20039781	26242239	-28899030	16652582
EPS	2.07	2.08	-5.37	1.25
Book Value	141431817	147,514,535	161,107,573	168,577,638



ZUARI AGRI SCIENCES LIMITED

The Financial Details of the Third Transferor Company for the previous 3 years as per the audited statement of accounts

Name of the Company		ZUARI	AGRI SCIENCES LIMITED (Third Transferor Company) (Rs)
Particulars	As per the 6 months audited financials ending on 30/09/2015	As per last audited F.Y. (2014-15)	1 year prior to the last audited F.Y. (2013-14)	2 year prior to the last audited F.Y. (2012-13)
Equity Paid up Capital	206,741,620	206,741,620	206,741,620	141,741,620
Reserves & Surplus	-210,063,096	-260,881,595	-258,196,376	·····
Carry forward Losses		_	_	-
Net Worth	71,678,524	20,860,025	23,545,244	-26,137,001
Miscellaneous Expenditure	1,920,992	2,585,242	2,730,567	2,992,616
Secured Loans	306,202,657	73,123,828	95,300,280	67,848,184
Unsecured Loans	97,500,000	150,000,000	75,000,000	150,000,000
Fixed Assets	56,797,800	61,330,669	68,854,334	72,861,932
Income from Operations	819,442,625	491,726,587	457,760,280	575,019,840
Total Income	819,545,922	504,093,404	460,235,877	579,294,238
Total Expenditure	757,270,776	467,435,181	510,562,601	528,984,548
Profit before Tax	43,952,021	-1,536,119	-90,317,755	4,786,677
Profit after Tax	50,818,499	-1,536,119	-90,317,755	1,752,387
Cash Profit	· _	-	· -	
EPS	2.46	-0.07	-6.32	0.12
Book Value (original in sheet)	56,797,800	61,330,669	68,854,314	72,861,932
Book value (Total Asset - Intangible assets - liabilities)	31,650,090	-21,858,739	-21,671,305	-73,851,335





QUARTERLY COMPLIANCE REPORT ON CORPORATE GOVERNANCE

1. Name of Listed Entity: ZUARI AGRO CHEMICALS LIMITED

2. Quarter ending: 31st December, 2015

/Ms)	Name of the Director	PAN \$ & DIN	Categor y (Chairpe rson/ Executiv e/Non- Executiv e/Indepe ndent/N ominee)&	Date of Appointm ent in the current term/ cessation	Tenu re*	No of Directorship in listed entities including this listed entity. (Refer Regulation 25(1) of listing Regulations)	No of memberships in Audit/Stakeh older Committee(s) including this listed entity (Refer Regulation 26(1) of listing Regulations)	No of post of Chairperson in Audit/Stakeholder Committee held in listed entities including this listed entity (Refer Regulation 26(1) of Listing Regulations)
Mr	Saroj Kumar Poddar	DIN-00008654 PAN- AFTPP2386N	Chairpers on/ Non – Executive	20/05/2011	No. (An	5	0	0
Mr	Kapil Mehan	DIN-01215092 PAN- ACOPM9193N	Executive	01/04/2015	· -	2	1	1
Mr	Akshay Poddar	DIN-00008686 PAN- AFUPP0096C	Non- Executive	14/11/2011		5	3	1

ZUARI AGRO CHEMICALS LIMITED

(Formerly known as Zuari Holdings Limited)

Registered Office: Jai Kisaan Bhawan, Zuarinagar, Goa - 403 726, India.

Telephone: (0832) 2592180, 2592181, Fax: (0832) 2555279, CIN-L65910GA2009PLC006177

Website: www.zuari.in

							The second second	
Mr	Jayant Narayan Godbole	DIN-00056830 PAN- ACHPG9889N	Non- Executive/ Independe nt	20/05/2011	4 years	7	7	2
Mr	Marco Wadia	DIN-00244357 PAN- AAAPW3106D	Non- Executive/ Independe nt	20/05/2011	4 years	6	5	4
Mr	Gopal Krishna Pillai	DIN-02340756 PAN- AENPP4301G	Non- Executive/ Independe nt	30/07/2012	3 years	3	0	0
Ms	Kiran Dhingra	DIN-00425602 PAN- AAGPD8412K	Non- Executive/ Independe nt	10/03/2015		2	0	0
Mr	Narayanan Suresh Krishnan	DIN-00021965 PAN- AALPK2725K	Non- Executive	10/09/2009		4	7	2

\$PAN number of any director would not be displayed on the website of Stock Exchange &Category of directors means executive/non-executive/independent/Nominee. if a director fits into more than one category write all categories separating them with hyphen

* to be filled only for Independent Director. Tenure would mean total period from which Independent director is serving on Board of directors of the listed entity in continuity without any cooling off period.

II. Composition of Committees

Name of Committee	Name of Committee Members	Category (Chairperson/ Executive/Non- Executive/Independent/Nominee)\$
Audit Committee	Marco Wadia Narayanan Suresh Krishnan Jayant Narayan Godbole	Non-Executive / Independent Non-Executive Non-Executive / Independent
2. Nomination & Remuneration Committee	Marco Wadia Akshay Poddar Jayant Narayan Godbole	Non-Executive / Independent Non-Executive Non-Executive / Independent
Risk Management Committee(if applicable	Not Applicable	Not Applicable
4. Stakeholders Relationship Committee'	Marco Wadia Narayanan Suresh Krishnan Jayant Narayan Godbole	Non-Executive / Independent Non-Executive Non-Executive / Independent

[&]Category of directors means executive/non-executive/independent/Nominee. if a director fits into more than one



category write all cate		

III. Meeting of Board of Directors

Date(s) of Meeting (if any) in the previous quarter	Date(s) of Meeting (if any) in the relevant quarter	Maximum gap between any two consecutive (in number of days)	
12/08/2015	30/10/2015 29/12/2015	60 days	

IV. Meeting of Committees

Date(s) of meeting of the committee in the relevant Juarter	Whether requirement of Quorum met (details)	Date(s) of meeting of the committee in the previous quarter	Maximum gap between any two consecutive meetings in number of days*
Audit Commitee			
30/10/2015	YES	11/08/2015	79 days
29/12/2015	YES		60 days

^{*} This information has to be mandatorily be given for audit committee, for rest of the committees giving this information is optional

V. Related Party Transactions				
Subject	Compliance status (Yes/No/NA)refer note below			
Whether prior approval of audit committee obtained	Yes			
Whether shareholder approval obtained for material RPT	NA			
Whether details of RPT entered into pursuant to omnibus approval have been reviewed by Audit Committee	Yes			

Note

1 In the column "Compliance Status", compliance or non-compliance may be indicated by Yes/No/N.A.. For example, if the Board has been composed in accordance with the requirements of Listing Regulations, "Yes" may be indicated. Similarly, in case the Listed Entity has no related party transactions, the words "N.A." may be indicated.

2 If status is "No" details of non-compliance may be given here

VI. Affirmations



- 1. The composition of Board of Directors is in terms of SEBI (Listing obligations and disclosure requirements) Regulations, 2015.
- 2. The composition of the following committees is in terms of SEBI(Listing obligations and disclosure requirements) Regulations, 2015
 - a. Audit Committee
 - b. Nomination & remuneration committee
 - c. Stakeholders relationship committee
 - d. Risk management committee (applicable to the top 100 listed entities)
- 3. The committee members have been made aware of their powers, role and responsibilities as specified in SEBI (Listing obligations and disclosure requirements) Regulations, 2015.
- 4. The meetings of the board of directors and the above committees have been conducted in the manner as specified in SEBI (Listing obligations and disclosure requirements) Regulations, 2015.
- 5. This report and/or the report submitted in the previous quarter has been placed before Board of Directors.

 Any comments/observations/advice of Board of Directors may be mentioned here:

For Zuari Agro Chemicals Limited

R. Y. Patil Chief General Manager

& Company Secretary

Date: 07/01/2016

Place: Zuarinagar- Goa





Compliance report with the requirements specified in SEBI Circular CIR/CFD/CMD/16/2015 dated November 30, 2015

Sub: Application under Regulation 37 of the SEBI (LODR) Regulations, 2015 for the proposed scheme of Amalgmatiom of Zuari Fertilisers and Chemicals Limited, Zuari Speciality Fertilisers Limited (formerly known as Zuari Rotem Speciality Fertilizers Limited), Zuari Agri Sciences Limited with Zuari Agro Chemicals Limited

In connection with the above application, we hereby confirm that we satisfy all the conditions as stipulated in the aforesaid SEBI circular, as given hereunder:

	Requirements as per SEBI Circular CIR/CFD/CMD/16/2015 dated November 30, 2015	(Yes / No)
1	Listed companies shall choose one of the stock exchanges having nation-wide trading terminals as the designated stock exchange for the purpose of coordinating with SEBI.	
	Compliance as per Para I (A) (3) of Anno	exure I to the Circular
2	Documents to be submitted:	
2.a	Draft Scheme of arrangement/	Yes
2.b	amalgamation/ merger/ reconstruction/ reduction of capital, etc.	
2.c	Annexure-I of SEBI Circular	Not applicable. Pursuant to Para I.A.4.(b) of Annexure I of SEBI's Circular CIR/CFD/CMD/16/2015 dated 30-11-2015, no valuation report is required where there is no change in shareholding pattern of the listed company. Please note that all the Transferor Companies (ie, ZFCL, ZSFL and ZASL) are wholly owned subsidiaries of ZACL, the Transferee Company, and hence there will be no issue of shares or payment of other consideration by the Transferee Company to the shareholders of the Transferor Companies (which is the transferee company itself).
	Report from the Audit Committee recommending the Draft Scheme	Yes
2.e	Fairness opinion by merchant banker	Yes

ZUARI AGRO CHEMICALS LIMITED

(Formerly known as Zuari Holdings Limited)

Registered Office : Jai Kisaan Bhawan, Zuarinagar, Goa - 403 726, India. Telephone : (0832) 2592180, 2592181, Fax : (0832) 2555279, CIN-L65910GA2009PLC006177

Website: www.zuari.in



2.f	Pre and post amalgamation shareholding pattern of unlisted company	Yes Yes
2.g	Audited financials of last 3 years (financials not being more than 6	
	months old) of unlisted company;	
2.h	Auditor's Certificate as per Para 1(A)(5) o	f Yes
	Annexure-I of SEBI Circular CIR/CFD/CMD/16/2015 dated	
	November 30, 2015	
2.i	Compliance with requirements of	1
	Regulation 17 to 27 of Listing Regulations	
2.j	Complaints Report as per Annexure III of	This report shall be submitted within 7 days after
	SEBI Circular CIR/CFD/CMD/16/2015 dated November 30, 2015	completion of 21 days from the date of filing of draft Scheme.
	Compliance as per Para I (A) (1) of Anno	exure I to the Circular
3	The equity shares sought to be listed are	Wet a 1: - 11
	proposed to be allotted by the unlisted	All the Transferor Companies (i.e, ZFCL, ZSFL and
	Issuer (transferee entity) to the holders	ZASL) are wholly owned subsidiaries of ZACL, the
	of securities of a listed entity (transferor	Transferee Company, and hence there will be no
	entity) pursuant to a scheme of	issue of shares or payment of other consideration
		by the Transferee Company to the shareholders of the Transferor Companies (which is the transferee
,	under Section 391-394 of the Companies	company itself).
	Act, 1956 or under Section 230-234 of	,
	the Companies Act, 2013	
4	At least 25% of the post scheme paid up	Not Applicable
	share capital of the transferee entity	All the Transferor Companies (i.e. ZFCL, ZSFL and
	shall comprise of shares allotted to the	ZASL) are wholly owned subsidiaries of ZACL, the
		Transferee Company, and hence there will be no issue of shares or payment of other consideration
		by the Transferee Company to the shareholders of
		the Transferor Companies (which is the transferee
		company itself).
5	The transferee entity will not	No
	issue/reissue any shares, not covered under the Draft scheme.	·
	ander the Drait scheme.	



6	As on date of application there are no T	here are n	o such	outstanding	g warrants/
-	outstanding warrants/ instruments/ in	nstruments/	agreeme	nts in the	transferee
	agreements which give right to any person to take the equity shares in the	ompany as on	the date	of application	on
	transferee entity at any future date. If	•			
	there are such instruments stipulated in				
l	the Draft scheme, the percentage			•	÷
	referred to in point (4) above, shall be		•		
	computed after giving effect to the	4			
	consequent increase of capital on				
	account of compulsory conversions	,			
	outstanding as well as on the				
	assumption that the options				
	outstanding, if any, to subscribe for				
	additional capital will be exercised.				
		4			İ
				,	1
7	The shares of the transferee entity N	ot Applicable.			
	issued in lieu of the locked-in shares of				
	the transferor entity are subjected to the	•			
	lock-in for the remaining period.				ĺ
				-	
		·			

FOR ZUARI AGRO CHEMICALS LIMITED

Date: 7-01-2016

Place : Zuarinagar- Goa

R. Y. PATIL Chief General Manager & Company Secretary



S.R. BATLIBOI & CO. LLP

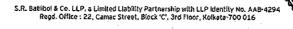
Golf View Corporate Tower-B Sector-42, Sector Road Gurgaon-122 002, Haryana, India

Tel:+91 124 464 4000 Fax:+91 124 464 4050

The Board of Directors
Zuari Agro Chemicals Limited
Jai Kisaan Bhawan,
Zuarinagar,
Goa-403726,

Certificate of non-applicability of requirements prescribed in Para I.A.9.(a) of Annexure I of SEBI Circular bearing number CIR/CFD/CMD/16/2015 dated 30th November, 2015 in respect of Proposed Scheme of Amalgamation:

- 1. In connection with the proposed Scheme of Amalgamation of Zuari Fertilisers and Chemicals Limited, Zuari Rotem Speciality Fertilizers Limited and Zuari Agri Sciences Limited with Zuari Agro Chemicals Limited ("Company") in terms of the provisions of Sections 391 to 394 and other relevant provisions of the Companies Act, 1956 and the Companies Act, 2013 ("Proposed Scheme") read with SEBI Circular bearing number CIR/CFD/CMD/16/2015 dated 30th November, 2015 ("SEBI Circular"), the Company is required to submit an undertaking as per the SEBI Circular ("the Undertaking"), duly certified by the statutory auditors, with the BSE Limited and National Stock Exchange of India Limited (together referred to as "Stock Exchanges") towards non applicability of conditions mentioned in Para LA.9.(a) of Annexure I of the SEBI Circular.
- 2. In connection with the requirement as stated in Paragraph 1 above, we have been provided by the Company, a certified copy of the Proposed Scheme and certified copy of the Undertaking as per SEBI Circular (as attached herewith). We have relied on the above details and have performed no further procedures in this regard.
- 3. The preparation of the Undertaking is the responsibility of the Management of the Company including the creation and maintenance of all accounting and other records supporting the contents of the Proposed Scheme. This responsibility includes the design, implementation and maintenance of internal control relevant to the preparation and presentation of the Undertaking. The Management is also responsible for ensuring that the Company complies with the requirements of the SEBI Circular and the Companies Act, 1956 and Companies Act 2013, in relation to the Proposed Scheme and for providing all the information to the Securities Exchange Board of India (SEBI) and the Stock Exchanges. Our responsibility is to provide a certificate on the said Undertaking so as to certify whether the conditions mentioned in Para I.A.9.(a) of Annexure I of SEBI Circular (in relation to the voting by public shareholders) are applicable to the Company or not.





S.R. BATLIBOI & CO. LLP

Chartered Accountants

- 4. We conducted our examination in accordance with the Guidance Note on Audit Reports and Certificates for Special Purposes issued by the Institute of Chartered Accountants of India. Our scope of work did not involve us performing any audit tests in the context of our examination. We have not performed an audit, the objective of which would be to express an opinion on the specified elements, accounts or items thereof, for the purpose of this certificate. Accordingly, we do not express such opinion. Further our examination did not extend to any aspects of a legal or propriety nature in the aforesaid Scheme other than the matters referred to in this certificate.
- 5. On the basis of verification of the Undertaking given by the Company and the Proposed Scheme and according to the information and explanations given to us and specific representations received by us from the Management, we certify that the conditions prescribed in Para I.A.9.(a) of Annexure I of SEBI Circular (in relation to the voting by public shareholders) are not applicable to the Proposed Scheme based on the following grounds:
 - (a) No additional/fresh shares will be allotted under the proposed Scheme to the Promoter/Promoter Group, Related Parties of Promoter/Promoter Group, Associates of Promoter/Promoter Group, Subsidiary/(s) of Promoter/Promoter Group of the Company;
 - (b) The Proposed Scheme does not involve any other entity involving Promoter / Promoter Group, Related Parties of Promoter / Promoter Group, Associates of Promoter / Promoter Group, Subsidiary/(s) of Promoter / Promoter Group; and
 - (c) The Company has not acquired equity shares of the subsidiary, by paying consideration in cash or in kind in the past to any of the shareholders of the subsidiary who may be Promoter / Promoter Group, Related Parties of Promoter / Promoter Group, Associates of Promoter / Promoter Group, Subsidiary/(s) of Promoter / Promoter Group of the parent listed company.
 - 6. Our work was performed solely to assist the Company in meeting its responsibilities in relation to compliance with the SEBI Circular. Our obligations in respect of this certificate are entirely separate from and our responsibility and liability is in no way changed by any other role we may have (or may have had) as auditors of the Company or otherwise. Nothing in this certificate nor anything said or done in the course of or in connection with the services that are the subject of this certificate, will extend any duty of care we may have in our capacity as auditors of the Company.





Chartered Accountants

7. This certificate is intended solely for the purpose of submission to the Stock Exchanges in connection with the Proposed Scheme as mentioned in Paragraph 1 above and should not be used for any other purpose or distributed to any other party.

For S.R. Batliboi & Co. LLP ICAI Firm Registration No. 301003E Chartered Accountants

Per Naman Agrawal Partner Membership No. 502405

Place: Gurgaon

Date: 29 December 2015







UNDERTAKING IN RELATION TO NON APPLICABILITY OF PARAGRAPH I.A.9.(a) OF ANNEXURE I OF CIRCULAR BEARING NUMBER CIR/CFD/CMD/16/2015 DATED 30TH NOVEMBER, 2015 ISSUED BY SECURITIES AND EXCHANGE BOARD OF INDIA

This is with reference to the proposed amalgamation of Zuari Fertilisers and Chemicals Limited ("ZFCL"), Zuari Rotem Speciality Fertilizers Limited ("ZRSFL") and Zuari Agri Sciences Limited ("ZASL"), wholly owned subsidiaries of Zuari Agro Chemicals Limited ("ZACL" or "Company") with the Company in terms of a Scheme of amalgamation of ZFCL, ZRSFL, ZASL with the Company under the provisions of Sections 391 to 394 of the Companies Act, 1956 and other applicable provisions of Companies Act, 1956/ Companies Act, 2013 ("Scheme").

Capitalized terms appearing herein, unless expressly stated, shall have the meaning ascribed to them in SEBI's Circular bearing number CIR/CFD/CMD/16/2015 dated 30th November, 2015 ("SEBI Circular") or applicable SEBI regulations.

Accordingly, in connection with the Scheme, the Company hereby undertakes/ confirms/ states that the requirement of Para I.A.9.(a) of Annexure I of SEBI Circular pertaining to voting by public shareholders through postal ballot and e-voting are not applicable to the Company, for the following reasons:

Where additional shares have been allotted to Promoter/Promoter Group, Related Parties 1. of Promoter/Promoter Group, Associates of Promoter/Promoter Group, Subsidiary/(s) of Promoter/Promoter Group of the listed company.

Reason for non-applicability:

Upon the proposed Scheme becoming effective, no shares of the Company will be allotted/ issued as a result of amalgamation of ZFCL, ZRSFL and ZASL (collectively referred to as the "Transferor Companies") with the Company, since the Transferor Companies are wholly owned subsidiaries of the Company. Therefore, the question of issuing additional shares to Promoter/Promoter Group, Related Parties of the Promoter/Promoter Group, Associates of Promoter/Promoter Group or Subsidiary/(s) of Promoter/Promoter Group of the Company does not arise.

Where the Scheme of Arrangement involves the listed company and any other entity involving Promoter/Promoter Group, Related Parties of Promoter/Promoter Group, Associates of Promoter/Promoter Group, Subsidiary/(s) of Promoter/Promoter Group.

Reason for non-applicability:

The proposed Scheme involves merger of the Transferor Companies, which are wholly owned subsidiaries of the Company, with the Company. The proposed Scheme does not involve Promoter/Promoter Group of the Company or Associates of Promoter/Promoter Group of the Company or Subsidiaries of Promoter/Promoter Group. Further, none of the Promoter/Promoter Group of the Company are being issued shares and/or will be benefited

ZUARI AGRO CHEMICALS LIMITED

(Formerly known as Zuari Holdings Limited)

Registered Office: Jai Kisaan Bhawan, Zuarinagar, Goa - 403 726, India. Telephone: (0832) 2592180, 2592181, Fax: (0832) 2555279, CIN-L65910GA2009PLC006177

Website: www.zuan.in



and hence, treating the Transferor Companies as a subsidiary of promoter or related party of the promoter group for the purpose of Para I.A.9.(a).(ii) of Annexure I of SEBI Circular, would not be in line with the underlying intention of the SEBI Circular.

3. Where the parent listed company, has acquired the equity shares of the subsidiary, by paying consideration in cash or in kind in the past to any of the shareholders of the subsidiary who may be Promoter/Promoter Group, Related Parties of Promoter/Promoter Group, Associates of Promoter/Promoter Group, Subsidiary/(s) of Promoter/Promoter Group of the parent listed company, and if that subsidiary is being merged with the parent listed company under the Scheme.

Reason for non-applicability:

ZFCL and ZASL are the wholly-owned subsidiaries of the Company. ZRSFL was a joint venture company until 10 December 2015. On 11 December 2015, 50% shares of ZRSFL were acquired by the Company from the joint venture partner, Rotem Amfert Negev Limited (which is an unrelated entity and neither our Promoter/Promoter Group nor Related Party of Promoter/Promoter Group nor Associate of Promoter/Promoter Group nor Subsidiary of Promoter/Promoter Group). Therefore, the question of the Company acquiring the shares of Transferor Companies by paying consideration in cash or in kind in the past to any of the shareholders of the subsidiary who may be Promoter/Promoter Group, Related Parties of Promoter/Promoter Group, Associates of Promoter/Promoter Group, Subsidiary/(s) of Promoter/Promoter Group does not arise.

In view of the aforesaid, the requirement stated at paragraph Para I.A.9.(a) of Annexure I of SEBI Circular is not applicable to the proposed Scheme.

For Zuari Agro Chemicals Limited

R. Y. Patil

Chief General Manager

& Company Secretary

Date: 29th December, 2015





BRIEF PARTICULARS OF THE TRANSFEREE COMPANY

PARTICULARS	TRANSFERLE
Name of the Company	ZUARI AGRO CHEMICALS LIMITED
Date of Incorporation & details of name changes, if any	Incorporated on 10/09/2009 as Zuari Holdings Limited. Scheme of Arrangement and Demerger between Zuari Industries Limited and Zuari Holdings Limited sanctioned on 2-03-2012. Name changed to Zuari Agro Chemicals Limited on 28/09/2012
Registered Office	JAI KISAAN BHAWAN, ZUARINAGAR- GOA
Brief Particulars of the Scheme	This scheme of amalgamation provides for the amalgamation of Zuari Fertilisers and Chemicals Limited (ZFCL), Zuari Speciality Fertilisers Limited (ZSFL) (formerly known as Zuari Rotem Speciality Fertilizers Limited) and Zuari Agri Sciences Limited (ZASL) with Zuari Agro Chemicals Limited (ZACL). ZFCL, ZSFL and ZASL are wholly owned subsidiaries of ZACL. All these four companies are engaged in agricultural support businesses which cater to the agricultural sector.
Rationale for the scheme	As attached
Date of resolution passed by the Board of directors of the Company approving the scheme	29th December, 2015
Date of meeting of the Audit Committee in which the draft scheme has been approved	29th December, 2015
Appointed Date	1st April, 2015
Name of the Exchanges where securities of the company are listed	BSE LIMITED NATIONAL STOCK EXCHANGE OF INDIA LIMITED
Nature of Business	ZACL produces and trades in urea, complex fertilisers of various grades and also trades in seeds, micro nutrients and speciality fertilisers and has a manufacturing facility for producing urea and complex fertilisers at Zuarinagar, Goa.
Capital before the scheme	Authorised Share Capital- Rs.65,00,00,000.00 Paid up share Capital - Rs.42,05,80,060.00
No. of shares to be issued	NIL
Cancellation of shares on account of cross holding, if any	The entire capital of the transferor Companies held by the transferee company will be cancelled. There are no other cross holdings.



Capital after the scheme		····			
			apital-Rs.157,0		
Net Worth	Paid	up snare Cap	ital - Rs.42,05,	80,060.00	
Pre	PRE as on 30-09-	2015 - Rs. (i	n lakhs) 80,85	2.58	
Post	Post - Rs.(in lak	hs) 71,944.10) '' '		
Y-14: 1 1	1, 1, 1, 1, 1, 1, 1, 1, 1, 1, 1, 1, 1, 1				
Valuation by Independent Chartered Accountant- Name of	Not applicable. Pu	rsuant to Par	a I.A.4 of Anne	xure I of SEBI	
the valuer/valuer firm and Regn	report is required	7/CMD/16/20	015 dated 30-1	1-2015, no valuation	
no.	of the listed comp	wnere there i	s no cnange in	shareholding pattern transferor Companie	
	are wholly owned	subsidiaries (of the Transferr	ee Companies and	
	hence there will b	e no issue of	shares or paym	ent of other	
•	consideration by t	he Transferee	Company to the	ne shareholders of th	
•	Transferor Compa	nies (which is	the transferee	company itself)	
				•	
Methods of valuation and value per					
share arrived under each method	Not Applicable	as there are r	o fresh shares	being issued to the	
with weight given to each method,	shareholder of th	e Transferor	Companies, wh	ich is the Transferee	
if any.	:	Com	pany itself.		
Fair value per shares	Not A	applicable for	the reason stat	ed above	
Exchange ratio			the reason stat		
Name of Merchant Banker giving					
fairness opinion	ICICI Securities Limited				
Shareholding Pattern	Pre		Post		
	No of Shares	% of holding	No of Shares	% of holding	
Promoter	31056802	73.84	31056802	73.8	
Public	11001204	26.16	11001204	26.16	
Custodian	. 0	0	. 0	0.00	
Total	42,058,006	100.00	42,058,006	100.00	
No of Shareholders		3	2,801	·	
Names of the Promoters	Globalware Tradin				
	Texmaco Infrastru		ngs Ltd.,	•	
	Coltrane Corporati				
	Jeewan Jyoti Medi				
	Adventz Finance P				
	Duke Commerce Ltd., Saroj Kumar Poddar,				
	Adventz Securities		td.,		
	Adventz Investmen				
	Ricon Commerce L				
	Jyotsna Poddar,				
	New Eros Tradecom Ltd.,				
•	SIL Investments Ltd.,				
	Pilani Investment & Industries Corp. Ltd., RTM Investment & Trading Co. Ltd.,				
•	-				
	SCM Investment & Ronson Traders Lt	_	Liu.,		
	Basant Kumar Birl	•			
	Zuari Global Limite				
	Zuari Global Limited, Zuari Management Services Ltd.,				
			,		
		•			



Names of the Board of Directors	SAROJ KUMAR PODDAR,
	AKSHAY PODDAR,
	NARAYANAN SURESH KRISHNAN,
	JAYANT NARAYAN GODBOLE,
	MARCO PHILIPPUS ARDESHIR WADIA,
•	KIRAN DHINGRA,
•	KAPIL MEHAN,
	GOPAL KRISHNA PILLAI,
Details regarding change in management control if any	There are no changes in the Management Control



BRIEF PARTICULARS OF THE TRANSFEROR COMPANY

PARTICULARS	FIRST TRANSFEROR		
Name of the Company	ZUARI FERTILISERS AND CHEMICALS LIMITED		
Date of Incorporation & details of			
name changes, if any	11th August, 2009		
Registered Office	JAI KISAAN BHAWAN, ZUARINAGAR- GOA - 403726		
Brief Particulars of the Scheme	This scheme of amalgamation provides for the amalgamation of Zuari Fertilisers and Chemicals Limited (ZFCL), Zuari Speciality Fertilisers Limited (ZSFL) (formerly known as Zuari Rotem Speciality Fertilizers Limited) and Zuari Agri Sciences Limited (ZASL) with Zuari Agro Chemicals Limited (ZACL). ZFCL, ZSFL and ZASL are wholly owned subsidiaries of ZACL. All these four companies are engaged in agricultural support businesses which cater to the agricultural sector.		
Rationale for the scheme	As attached		
Date of resolution passed by the Board of directors of the Company approving the scheme	29th December, 2015		
Date of meeting of the Audit Committee in which the draft scheme has been approved	29th December, 2015		
Appointed Date	1st April, 2015		
Name of the Exchanges where securities of the company are listed	N.A. The company is an unlisted company.		
Nature of Business	ZFCL owns and operates a single Super Phosphate manufacturing facility at Maharashtra Industrial Development Corporation, Mahad, Maharashtra with a manufacturing capacity of 600 Metric tonnes per day.		
Capital structure before the scheme	Authorized Capital- Rs.40,00,00,000.00/- (2,00,00,000 equity shares of Rs 10 each and 2,00,00,000 preference shares of Rs.10 each) Paid up Capital- Rs.15,35,00,000.00/- (1,53,50,000 equity shares of Rs.10 each)		
No. of shares to be issued	NIL		
Cancellation of shares on account of cross holding, if any	The entire capital of the Company held by the transferee company will be cancelled. There are no other cross holdings.		
Capital after the scheme	NIL		



Net Worth (Pre & Post)	PRE as	on 30-09-2015 POST -		0,766)	
Valuation by Independent Chartered Accountant- Name of the valuer/valuer firm and Regn no.	Not applicable. Pursuant to Para I.A.4 of Annexure I of SEBI Circular CIR/CFD/CMD/16/2015 dated 30-11-2015, no valuation report is required where there is no change in shareholding pattern of the listed company. Please note that all the transferor Companies are wholly owned subsidiaries of the Transferree Companies and hence there will be no issue of shares or payment of other consideration by the Transferee Company to the shareholders of the Transferor Companies (which is the transferee company itself)				
Methods of valuation and value per share arrived under each method with weight given to each method, if any.	Not Applicable as there are no fresh shares being issued to the shareholder of the Transferor Companies, which is the Transferee Company itself.				
Fair value per shares	Not Applicable for the reason stated above				
Exchange ratio	Not Ap	plicable for the	reason stated	above	
Name of Merchant Banker giving fairness opinion		ICICI Securit	ies Limited		
Shareholding Pattern	Pro	3	P	ost	
_	No of Shares	% of holding	No of Shares	% of holding	
Promoter	15,350,000	100%	NIL	NIL	
Public	_	-	NIL	NIL	
Custodian	-	-	NIL	NIL	
Total	15,350,000	100%	NIL	NIL	
No of Shareholders		9			
Names of the Promoters		Zuari Agro Cher	nicals Limited		
Names of the Board of Directors	1) Mr.KAPIL MEHAN, 2) Mr. NARAYANAN SURESH KRISHNAN, 3) Mr. NAVEEN KUMAR KAPOOR, 4) Mr. RANJIT SINGH CHUGH, 5) Mr. BHASKAR CHATTERJEE, 6) Mr. LINGAPURAM MADHYAGOWDER CHANDRASEKAI			DRASEKARAN	
Details regarding change in management control if any		NI			



BRIEF PARTICULARS OF THE TRANSFEROR COMPANY

PARTICULARS	SECOND TRANSFEROR				
Name of the Company	ZUARI SPECIALITY FERTILIZERS LIMITED				
Date of Incorporation & details of name changes, if any	Incoprorated on 15-11-2007 as Zuari Rotem Speciality Fertilizers Limited. Name changed to Zuari Speciality Fertilisers Limited as on 30-12-2015				
Registered Office	JAI KISAAN BHAWAN, ZUARINAGAR- GOA				
Brief Particulars of the Scheme	This scheme of amalgamation provides for the amalgamation of Zuari Fertilisers and Chemicals Limited (ZFCL), Zuari Speciality Fertilisers Limited (ZSFL)(formerly known as Zuari Rotem Speciality Fertilizers Limited) and Zuari Agri Sciences Limited (ZASL) with Zuari Agro Chemicals Limited (ZACL). ZFCL, ZSFL and ZASL are wholly owned subsidiaries of ZACL. All these four companies are engaged in agricultural support businesses which cater to the agricultural sector.				
Rationale for the scheme	As attached				
Date of resolution passed by the Board of directors of the Company approving the scheme	29th December, 2015				
Date of meeting of the Audit Committee in which the draft scheme has been approved	29th December, 2015				
Appointed Date	1st April, 2015				
Name of the Exchanges where securities of the company are listed	N.A. The company is an unlisted company.				
Nature of Business	ZSFL owns and operates a water soluble fertilisers manufacturing facility at Baramati, Maharashtra with manufacturing capacity of 24,000 Metric Tonnes per anum.				
Capital before the scheme	Authorized Capital- Rs.7,00,00,000.00 Paid up Capital - Rs.6,91,50,020.00				
No. of shares to be issued	NIL				
Cancellation of shares on account of cross holding, if any	The entire capital of the Company held by the transferee company will be cancelled. There are no other cross holdings				
Capital after the scheme	NIL				
Net Worth Pre /Post	PRE as on 30-09-2015 - Rs.10,19,12,830 POST - Nil				

Valuation by Independent Chartered Accountant- Name of the valuer/valuer firm and Regn no.	Not applicable. Pursuant to Para I.A.4 of Annexure I of SEBI Circular CIR/CFD/CMD/16/2015 dated 30-11-2015, no valuation report is required where there is no change in shareholding pattern of the listed company. Please note that all the transferor Companies are wholly owned subsidiaries of the Transferree Companies and hence there will be no issue of shares or payment of other consideration by the Transferee Company to the shareholders of the Transferor Companies (which is the transferee company itself)				
Methods of valuation and value per share arrived under each method with weight given to each method, if any.	Not Applicable as there are no fresh shares being issued to the shareholder of the Transferor Companies, which is the Transferee Company itself.				
Fair value per shares	Not Applicable for the reason stated above				
Exchange ratio	Not Applicable for the reason stated above			ove	
Name of Merchant Banker giving fairness opinion					
Shareholding Pattern	Pre	Pre		Post	
	No of Shares	% of holding	No of Shares	% of holding	
Promoter	6,915,002	100%	NIL	NIL	
Public			NIL	NIL	
Custodian			NIL	NIL	
Total	6,915,002	100%	NIL	NIL	
No of Shareholders		8			
Names of the Promoters	7	Zuari Agro Chen	nicals Limited		
Names of the Board of Directors	KAPIL MEHAN, NAVEEN KUMAR K	APOOR-			
	V. SESHADRI				



BRIEF PARTICULARS OF THE TRANSFEROR COMPANY

PARTICULARS	THIRDURANSEBROR
Name of the Company	ZUARI AGRI SCIENCES LIMITED
Date of Incorporation & details of name changes, if any	Incorporated on 12/01/1995 as Zuari Seeds Limited. Scheme of arrangement for amalgamation between Zuari Seeds Limited & Greentech Seeds International Limited vide order of H.C. of Bombay of Goa dated 25/06/2004 Name changed to Zuari Agri Sciences Limited on 11/09/2014.
Registered Office	JAI KISAAN BHAWAN, ZUARINAGAR- GOA
Brief Particulars of the Scheme	This scheme of amalgamation provides for the amalgamation of Zuari Fertilisers and Chemicals Limited (ZFCL), Zuari Speciality Fertilisers Limited (ZSFL) (formerly known as Zuari Rotem Speciality Fertilizers Limited) and Zuari Agri Sciences Limited (ZASL) with Zuari Agro Chemicals Limited (ZACL). ZFCL, ZSFL and ZASL are wholly owned subsidiaries of ZACL. All these four companies are engaged in agricultural support businesses which cater to the agricultural sector.
Rationale for the scheme	As attached
Date of resolution passed by the Board of directors of the Company approving the scheme	29th December, 2015
Date of meeting of the Audit Committee in which the draft scheme has been approved	29th December, 2015
Appointed Date	1st April, 2015
Name of the Exchanges where securities of the company are listed	N.A. The company is an unlisted company.
Nature of Business	ZASL is engaged in production and trading of hybrid seeds and trading in pesticides.
Capital before the scheme	Authorized Capital- Rs. 45,00,00,000.00 Paid up Capital - Rs. 37,92,41,620.00
No. of shares to be issued	NIL
Cancellation of shares on account of cross holding, if any	The entire capital of the Company held by the transferee company will be cancelled. There are no other cross holdings.
Capital after the scheme	NIL



Ran

Net Worth					
	PR	E as on 30-09-2	2015- Rs 7,16,78	3.524	
Pre	,	ST- Nil	,,,,,,,	,, ,	
Post			***************************************		
Valuation by Independent Chartered Accountant- Name of the	Not applicable. Pu	remant to Para I	A 4 of Annewure	Laferdi	
valuer/valuer firm and Regn no.	Circular CIR/CFD				
	report is required of the listed comparies are who companies and he of other consideral shareholders of the company itself)	where there is nany. Please note olly owned substance there will be too by the Tran	to change in shar that all the transidiaries of the Tr e no issue of sha asferee Company	reholding pattern nsferor ransferree res or payment to the	
Methods of valuation and value per					
share arrived under each method	Not Applicable as t				
with weight given to each method, if	shareholder of the	Transferor Com	panies, which is	the Transferee	
any.	Company itself.				
Fair value per shares	Not A	pplicable for the	reason stated al	pove .	
Exchange ratio	Not A	oplicable for the	reason stated al	ı stated above	
Name of Merchant Banker giving fairness opinion		ICICI Securi	ties Limited	· · · · · · · · · · · · · · · · · · ·	
	Pre Post				
Shareholding Pattern	Pre		Po	ost	
Shareholding Pattern	No of Shares	· · · · · · · · · · · · · · · · · · ·	No of Shares	% of holding	
Shareholding Pattern Promoter		% of holding	No of Shares		
	No of Shares	% of holding	No of Shares	% of holding	
Promoter	No of Shares	% of holding	No of Shares	% of holding	
Promoter Public	No of Shares	% of holding	No of Shares NIL NIL NIL	% of holding NIL NIL	
Promoter Public Custodian	No of Shares 37,92,41,620	% of holding	No of Shares NIL NIL NIL NIL NIL	% of holding NIL NIL NIL	
Promoter Public Custodian Total	No of Shares 37,92,41,620 37,92,41,620	% of holding 100% 100%	No of Shares NIL NIL NIL NIL NIL	% of holding NIL NIL NIL	
Promoter Public Custodian Total No of Shareholders Names of the Promoters	No of Shares 37,92,41,620 37,92,41,620	% of holding 100% 100%	No of Shares NIL NIL NIL NIL NIL	% of holding NIL NIL NIL	
Promoter Public Custodian Total No of Shareholders Names of the Promoters Names of the Board of Directors	No of Shares 37,92,41,620 37,92,41,620 KAPIL MEHAN, SESHADRI VENKA	% of holding 100% 100% 20 TADRIAGHARA	No of Shares NIL NIL NIL NIL O micals Limited	% of holding NIL NIL NIL	
Promoter Public Custodian Total No of Shareholders Names of the Promoters Names of the Board of Directors	No of Shares 37,92,41,620 37,92,41,620 KAPIL MEHAN, SESHADRI VENKA KAUSHAL KUMAR	% of holding 100% 100% 2007 TADRIAGHARA	No of Shares NIL NIL NIL NIL O micals Limited	% of holding NIL NIL NIL	
Promoter Public Custodian Total No of Shareholders Names of the Promoters Names of the Board of Directors	No of Shares 37,92,41,620 37,92,41,620 KAPIL MEHAN, SESHADRI VENKA KAUSHAL KUMAR NAVEEN KUMAR K	% of holding 100% 100% 2007 TADRIAGHARA JAISWAL, APOOR,	No of Shares NIL NIL NIL NIL O micals Limited	% of holding NIL NIL NIL	
Promoter Public Custodian Total No of Shareholders Names of the Promoters Names of the Board of Directors	No of Shares 37,92,41,620 37,92,41,620 KAPIL MEHAN, SESHADRI VENKA KAUSHAL KUMAR NAVEEN KUMAR K	% of holding 100% 100% Zuari Agro Che TADRIAGHARA JAISWAL, APOOR, RJEE,	No of Shares NIL NIL NIL NIL Omicals Limited M,	% of holding NIL NIL NIL NIL	
Promoter Public Custodian Total No of Shareholders Names of the Promoters Names of the Board of Directors	No of Shares 37,92,41,620 37,92,41,620 KAPIL MEHAN, SESHADRI VENKA KAUSHAL KUMAR NAVEEN KUMAR K	% of holding 100% 100% Zuari Agro Che TADRIAGHARA JAISWAL, APOOR, RJEE,	No of Shares NIL NIL NIL NIL Omicals Limited M,	% of holding NIL NIL NIL NIL	
Promoter Public Custodian Total No of Shareholders Names of the Promoters Names of the Board of Directors	No of Shares 37,92,41,620 37,92,41,620 KAPIL MEHAN, SESHADRI VENKA KAUSHAL KUMAR NAVEEN KUMAR K	% of holding 100% 100% Zuari Agro Che TADRIAGHARA JAISWAL, APOOR, RJEE,	No of Shares NIL NIL NIL NIL Omicals Limited M,	% of holding NIL NIL NIL NIL	





RATIONALE OF THE SCHEME OF AMALGAMATION

Zuari Fertilisers and Chemicals Limited (ZFCL), Zuari Speciality Fertilisers Limited (formerly known as Zuari Rotem Speciality Fertilizers Limited) (ZSFL), Zuari Agri Sciences Limited (ZASL) (collectively referred to as the "Transferor Companies") are wholly owned subsidiaries of Zuari Agro Chemicals Limited (ZACL), the Transferee Company.

All the companies are part of the same group. ZFCL, ZSFL and ZACL are all engaged in the business relating to manufacture of fertilisers and ZASL is engaged in the business of production & trading of seeds and trading of pesticides, i.e., all these four companies are engaged in agricultural support businesses which cater to the agricultural sector.

Accordingly, the Board of Directors of the Transferor Companies and the Transferee Company have decided to merge the three Transferor Companies together with their business and undertakings, with the Transferee Company, so as to achieve the following:

- (a) Consolidation of businesses of the Transferor Companies (all of which are wholly-owned subsidiaries of the Transferee Company and all engaged in agricultural support businesses) and the Transferee Company into a single entity which would result in the business activities to be carried out with greater focus and specialisation thus, leading to the objective of achieving sustained growth;
- (b) Enable the shareholders of ZACL to get direct participation in the businesses of its present wholly owned subsidiaries (being ZFCL, ZSFL and ZASL);
- (c) Simplified group and business structure;
- (d) Elimination of multiplicity of the companies leading to synergies in operations, achieving efficiencies and economies of scale and reduction in operational costs, overheads, administrative and other expenditure.
- (e) Enable one consolidated company to provide all agri-inputs to the farmers/ who are the common end-users of products of all four companies, thus, resulting in better marketability of these products which should also assist the farmers to enhance their productivity.

Thus, as a whole, amalgamation of the three Transferor Companies with the Transferee Company in terms of the Scheme will be beneficial for all the four companies, their shareholders, their creditors, employees, customers and all others concerned with the four companies.



ZUARI AGRO CHEMICALS LIMITED

(Formerly known as Zuari Holdings Limited)

Registered Office : Jai Kisaan Bhawan, Zuarinagar, Goa - 403 726, India. Telephone : (0832) 2592180, 2592181, Fax : (0832) 2555279, CIN-L65910GA2009PLC006177

Website : www.zuari.in



Head Office : 506, 5th Floor,

#85 Mehta House, PO Bag No.1181,

Vasco-Da-Gama , Goa - 403 802 Tel : +91 9422057595

YPK & ASSOCIATES

Chartered Accountants

Panaji Branch:

203, Mahalaxmi Chambers, 18th June Road, Panaji, Goa -- 403 001 Tel: +91 9422060032 ANNEXURE 11

ιį

Belgaum Branch: H. No. 1410, G. P. Chambers, Basawan Galli, Belgaum, Karnataka – 590 002 Tel: +91 944966088

TO WHOMSOEVER IT MAY CONCERN

The Board of directors of Zuari Agro Chemicals Limited ("ZACL" or "Company" or "Transferee Company") at its meeting held on December 29th, 2015 approved the proposed amalgamation of Zuari Fertilizers and Chemicals Limited ("ZFCL"), Zuari Speciality Fertilisers Limited (formerly known as Zuari Rotem Speciality Fertilizers Limited) ("ZSFL") and Zuari Agri Sciences Limited ("ZASL") (collectively ZFCL, ZSFL and ZASL are hereinafter referred to as the "Transferor Companies") with the Company, through a scheme of amalgamation ("Scheme" and such amalgamation is hereinafter referred as "Amalgamation").

We have been provided with the (i) audited financial statements of each of the Transferor Companies as on 30th September 2015 and (ii) unaudited financial statements of ZACL (alongwith limited review report of its statutory auditor) as on 30th September 2015. The management of ZACL has requested us to provide a certificate of net worth for the Transferee Company, both pre-Amalgamation and post-Amalgamation, for the purposes of filing with the stock exchanges in relation to the proposed Amalgamation of the Transferor Companies with the Transferee Company.

Based on the above referred financial statements and the information and documents produced before us and explanations furnished to us by the Company, this is the certify that the net worth (as defined in section 2(57) read with 2(43) of the Companies Act, 2013) of Transferee Company pre-Amalgamation as on 30th September, 2015 and post-Amalgamation would be as under:

(As on September 30, 2015)

Particulars	Pre Amalgamation	Post Amalgamenton
		Ami (Ro Laco)
Equity Share Capital	4,205.80	4,205.80
Employee stock options outstanding		-
Free Reserves and Surplus :-		
General Reserve	6,150.00	6,150.00
Business Reconsturing Reserve	65,404.84	65,404.84
Balance in Profit & Loss Account	5,091.94	(3,816.54)
Total net worth	80,852.58	71,944.10







YPK & ASSOCIATES

Chartered Accountants

<u>Head Office</u>: 506, 5th Floor, #85 Mehta House, PO Bag No.1181, Vasco-Da-Gama , Goa - 403 802 Tel: +91 9422057595 Panaji Branch:
203, Mahalaxmi Chambers,
18th June Road,
Panaji, Goa – 403 001
Tel: +91 9422060032

Belgaum Branch:
H. No. 1410, G. P. Chambers,
Basawan Galli,
Belgaum, Karnataka – 590 002
Tel: +91 9449666088

This certificate has been prepared solely at the request of the Company in connection with its compliance of SEBI (Listing Obligations and Disclosure Requirements) Regulations, 2015 and for submitting this certificate to the BSE Limited and National Stock Exchange of India and should not be used for any other purpose.

For Y P K & Associates Chartered Accountants

Firm Registration No: 129532W

Kiran K. Kharangate

Partner
Membership No. 128548

Date: 6th January, 2016

Place: Vasco-Da-Gama, Goa.





Details of Capital Evolution of Transferee Company ZUARI AGRO CHEMICALS LIMITED

Authorized Capital

Date of Issue	No. of	Issue	Tyme of Icays	Camaraladian	XXX1 41
Date of Issue	1		Type of Issue	Cumulative	Whether
•	Shares	Price	(IPO/FPO/Preferential	Capital	listed, if
	Issued	(Rs.)	Issue/Scheme/Bonus/Rig	(no. of	not listed,
1			hts, etc.)	shares)	give
					reasons
					thereof
As on date of incorporation 03/09/2009	20,00,000	10	Not Applicable	20,00,000	No
12/05/2011	1,26,18,000	10	Not Applicable	1,26,18,000	No
26/05/2011	4,20,58,006	10	Not Applicable	4,20,58,006	No
11/09/2014	6,50,00,000	10	Not Applicable	6,50,00,000	YES - BSE/NSE

Paid up Capital

Date of Issue	No. of	Issue	Type of Issue	Cumulative	Whether
	Shares	Price	(IPO/FPO/Preferential	Capital	listed, if
	Issued	(Rs.)	Issue/Scheme/Bonus/Ri	(no. of	not listed,
			ghts, etc.)	shares)	give
					reasons
					thereof
As on date of incorporation 03/09/2009	20,00,000	10	Subscriber to MOA	20,00,000	No
20/05/2011	1,26,17,402	10	Preferential Issue	1,26,17,402	No
13/04/2012	2,94,40,604	10	Pursuant to the Scheme	4,20,58,006	No
					J

Authorized

6,50,00,000 equity shares of Rs.10/- each - Rs.65,00,00,000

<u>Issued</u>

4,20,58,006 equity shares of Rs.10/- each - Rs.42,05,80,060

Subscribed and Paid-up

4,20,58,006 equity shares of Rs.10/- each - Rs.42,05,80,060



Details of Capital Evolution of the First Transferor Company

ZUARI FERTILISERS AND CHEMICALS LIMITED (First Transferor Company)

> Authorized Share Capital:

Date of Issue	No. of Shares Issued	Issue Price (Rs.)	Type of Issue (IPO/FPO/Prefe rential Issue/Scheme/ Bonus/Rights, etc.)	Cumulative Capital (no. of shares)	Whether listed, if not listed, give reasons thereof
As on date of Incorporation 11-08-2009	50,000 Equity Shares	10	Not Applicable	50,000 Equity Shares	No Unlisted Public Company
25-11-2013	1,99,50,000 Equity Shares	10	Not Applicable	1,99,50,000 Equity Shares	No. Unlisted Public Company
	2,00,00,000 Preference Shares	10	Not Applicable	2,00,00,000 Preference Shares	No. Unlisted Public Company

> Paid up Share Capital:

Date of Issue	No. of Shares Equity	No. of Share s Prefer ence	Iss ue Pric e (Rs.	Type of Issue (IPO/FPO/Preferent ial Issue/Scheme/Bon us/Rights, etc.)	Cumulative Capital (no. of Equity shares)	Cumula tive Capital (no. of Prefere nce shares)	listed, if not
As on date of incorporation 11-08-2009	50,000	-	10	Subscription to the MOA	50,000	-	No. Unlisted Public
25-11-2013	1,30,50,000	-	10	Preferential issue	1,31,00,000	-	Company
07-02-2014	22,50,000		10	Preferential issue	1,53,50,000	-	
	Total paid	Up Share	s = 1,5	3,50,000 Equity Share	es of Rs. 10/- ea	ch	·



Total Capital as on 31-12-2015

Authorised Share Capital:

Equity Share Capital of Rs. 20,00,00,000 (2,00,00,000 Equity shares of Rs. 10/- each)

Preference Share capital of Rs. 20,00,00,000 (2,00,00,000 Preference shares of Rs. 10/- each)

= Rs. 40,00,00,000

Issued share Capital:

Equity Share Capital of Rs. 15,35,00,000 (1,53,50,000 Equity shares of Rs. 10/- each)

= Rs. 15,35,00,000

Paid up Share Capital:

Equity Share Capital of Rs. 15,35,00,000 (1,53,50,000 Equity shares of Rs. 10/- each)

= Rs. 15,35,00,000

Details of Capital Evolution of Second Transferor Company

ZUARI SPECIALITY FERTILISERS LIMITED (Formerly Known as ZUARI ROTEM SPECIALITY FERTILIZERS LIMITED)

Details of Paidup Capital

Date of Issue	No. of Shares Issued	Issue Price (Rs.)	Type of Issue (IPO/FPO/Preferential Issue/Scheme/Bonus/Rig hts, etc.)	Cumulative Capital (no. of shares)	Whether listed, if not listed, give reasons thereof
As on date of incorporation 19.11.2007	50,000	10	Subscriber to MOA	50,000	No. Unlisted Public Company
31.03.2008	437268	10	Preferential Issue	487,268	No. Unlisted Public Company
16.09.2008	1485750	10	Preferential Issue	1,973,018	No. Unlisted Public Company
24.02.2009	2960472	10	Preferential Issue	4,933,490	No. Unlisted Public Company
15.09.2009	1981512	10	Prefécential Issue	6,915,002	No. Unlisted Public Company

Details of Authorised Capital

Date of Issue	No. of Shares Issued	Issue Price (Rs.)	Type of Issue (IPO/FPO/Preferential Issue/Scheme/Bonus/Rig hts, etc.)	Cumulative Capital (no. of shares)	Whether listed, if not listed, give reasons thereof
					No. Unlisted
19/11/2007	2,000,000	10	Not Applicable	2,000,000	Public Company
04/05/2009	5,000,000	10	Not Applicable	5,000,000	No. Unlisted Public Company
					NI- II-C-II-I
18/05/2009	7,000,000	10	Not Applicable	7,000,000	No. Unlisted Public Company



Details of Capital Evolution of Transferor Company.

ZUARI AGRI SCIENCES LIMITED (Third Transferor Company)

Authorized Capital

Date of Issue	No. of Shares issued	Issue Price (Rs.)	Type of Issue (IPO/FPO/Preferential Issue/Scheme/Bonus/Rights, etc.)	Cumulative Capital (No of shares)	Whether listed, if not listed, give reasons thereof
As on date of incorporation 12-01-1995	10,00,000	10	Not Applicable	10,00,000	No. Unlisted public company
07-02-2001	50,00,000	10	Not Applicable	50,00,000	No. Unlisted public company
21-10-2002	90,00,000	10	Not Applicable	90,00,000	No. Unlisted public company
19-10-2006	1,60,00,000	10	Not Applicable	1,60,00,000	No. Unlisted public company
26-03-2014	3,00,00,000	10	Not Applicable	3,00,00,000	No. Unlisted public company
22-09-2015	4,50,00,000	10	Not Applicable	4,50,00,000	No. Unlisted public company



Issued/Subscribed/Paid up Capital

Date	No. of equity shares	No. of preference shares	Issue Price (Rs.)	Type of Issue (IPO/FPO/Preferential Issue/Scheme/Bonus/Rights, etc.)	Cumulative Capital (No of equity shares)	Cumulative Capital (No of pref shares)	Whether listed, if not listed, give reasons thereof
As on date of incorporation 12-01-1995	80	-	10	Subscriber to MOA	80		No
03-08-1995	220000		10	Equity	220080		No
06-02-1996	660000	_	10	Equity	880080		No
27-06-2001	2300000	-	10	Equity	3180080	·	No
7-01-2002	500000	-	10	Equity	3680080		No
23-04-2002	200000		10	Equity	3880080	****	No
10-09-2002	1119896	-	10	Equity	4999976		No
21-03-2003	2000000	-	10	Equity	6999976	-	
* 31-08-2004	6174162	-	10	Scheme of Amalgamation between the Company and Greentech Seeds Int'l Pvt. Ltd. (capital was reduced)	6174162		No
04-03-2006	1000000	-	10	Rights Offer	7174162		
19-10-2006	7000000	· -	10	Preferential issue	14174162		No
26-03-2014	6500000	_	10	Preferential issue	20674162		
26-03-2014		7500000	10	Preference shares		7500000	V-1-4-A-
28-10-2015	9750000	4	10	Rights	30424162		
					30424162	7500000	





7-01-2016

To,
The General Manager,
Department of Corporate Services,
BSE Limited,
P.J.Towers, Dalal Street,
Mumbai – 400 001.

Dear Sir,

Sub: Application under Regulation 37 of the SEBI (Listing Obligations and Disclosure Requirements) Regulation, 2015 ("Listing Regulations") for the proposed merger of Zuari Fertilisers and Chemicals Limited, Zuari Speciality Fertilisers Limited (formerly known as Zuari Rotem Speciality Fertilisers Limited), Zuari Agri Sciences Limited with Zuari Agro Chemicals Limited

In connection with the above application, we hereby confirm that:

- a) The proposed scheme of amalgamation of Zuari Fertilisers and Chemicals Limited, Zuari Speciality Fertilisers Limited, Zuari Agri Sciences Limited with Zuari Agro Chemicals Limited ("Scheme") does not in any way violate or override or circumscribe the provisions of the SEBI Act, 1992, the Securities Contracts (Regulation) Act, 1956, the Depositories Act, 1996, the Companies Act, 1956 and/ or the Companies Act 2013, the rules, regulations and guidelines made under these Acts, and the provisions as explained in Regulation 11 of the SEBI (Listing Obligations and Disclosure Requirements) Regulations 2015 or the requirements of BSE Limited.
- b) If in case any explanatory statement is to be forwarded by the Company to the shareholders u/s 393 of the Companies Act 1956, then it shall disclose:
 - i) the pre and post-arrangement or amalgamation (expected) capital structure and shareholding pattern, and
 - ii) the "fairness opinion" obtained from an Independent merchant banker in connection with the draft Scheme.
 - iii) The Complaints report as per Annexure III.
 - iv) The observation letter issued by the stock exchange
- c) The draft Scheme of amalgamation together with all documents mentioned in Clause I. A. 3 of SEBI Circular no. CIR/CFD/CMD/16/2015 dated November 30, 2015, will be disseminated on company's website as per Website link given hereunder:

www.zuari.in

- d) The company shall disclose the observation letter of the stock exchange on its website within 24 hours of receiving the same.
- e) All the Transferor Companies are wholly owned subsidiaries of the Company and hence, no shares of the Transferee Company will be allotted/ issued as a result of amalgamation and consequently, there will be no change of shareholding pattern of the Company as a result of merger. Therefore, the requirement of Para I.A.9.(a) of Annexure I of SEBI's Circular

ZUARI AGRO CHEMICALS LIMITED

(Formerly known as Zuari Holdings Limited)

Registered Office: Jai Kisaan Bhawan, Zuarinagar, Goa - 403 726, India.
Telephone: (0832) 2592180, 2592181, Fax: (0832) 2555279, CIN-L65910GA2009PLC006177

Website : www.zuari.in

CIR/CFD/CMD/16/2015 dated 30-11-2015, pertaining to voting by public shareholders through postal ballot and e-voting are not applicable to the Company.

- f) The documents filed by the Company with the Exchange are same/ similar/ identical in all respect, which have been filled by the Company with Registrar of Companies/SEBI/Reserve Bank of India, wherever applicable.
- g) There will be no alteration in the Share Capital of the unlisted transferor companies from the one given in the draft Scheme of amalgamation.

FOR ZUARI AGRO CHEMICALS LIMITED

R. Y. Patil Chief General Manager & Company Secretary



Date: 7-01-2016

S.R. BATLIBOI & CO. LLP

ANNEXURE 14

Golf View Corporate Tower-B Sector-42, Sector Road Gorgaon-122 002, Haryana, India

Tel: +91 124 464 4000 Fax: +91 124 464 4050

106

To,
The Board of Directors,
Zuari Agro Chemicals Limited
Jai Kisaan Bhawan
Zuarinagar,
Goa -

Dear Sirs

We, the statutory auditors of Zuari Agro Chemicals Limited, (hereinafter referred to as the "Company"), have examined the proposed accounting treatment specified in Part V of the draft Scheme of Amalgamation of Zuari Fertilisers and Chemicals Limited, Zuari Rotem Speciality Fertilisers Limited and Zuari Agri Sciences Limited with the Company in terms of the provisions of Sections 391 to 394 read with Sections 100-103 of the Companies Act, 1956 and Section 52 of the Companies Act, 2013 and other provisions of the Companies Act, 1956 and/or the Companies Act, 2013, as may be applicable ("Draft Scheme") with reference to its compliance with the applicable Accounting Standards notified under the Companies Act, 2013 and Other Generally Accepted Accounting Principles.

The responsibility for the preparation of the Draft Scheme and its compliance with the relevant laws and regulations, including the applicable Accounting Standards as aforesaid, is that of the Board of Directors of the companies involved. Our responsibility is only to examine and report whether the Draft Scheme complies with the applicable Accounting Standards and Other Generally Accepted Accounting Principles. Nothing contained in this Certificate, nor anything said or done in the course of, or in connection with the services that are subject to this Certificate, will extend any duty of care that we may have in our capacity of the statutory auditors of any financial statements of the Company. We carried out our examination in accordance with the Guidance Note on Audit Reports and Certificates for Special Purposes, issued by the Institute of Chartered Accountants of India.

Based on our examination and according to the information and explanations given to us, we confirm that the accounting treatment contained in the aforesaid Draft Scheme is in compliance with SEBI (Listing Obligations and Disclosure Requirements) Regulations, 2015 and circulars issued there under and all the applicable Accounting Standards notified by the Central Government under the Companies Act, 2013.

This Certificate is issued at the request of the Company pursuant to the requirements of circulars issued under SEBI (Listing Obligations and Disclosure Requirements) Regulations, 2015 for onward submission to the BSE Limited and the National Stock Exchange of India Limited. This Certificate should not be used for any other purpose without our prior written consent.

For S. R. Batliboi & Co. LLP ICAI Firm Registration No. 301003E Chartered Accountants

Per Naman Agarwal

Partner

Membership No.: 502405

Place: Gurgaon

Date: 29/12/2013





ANNUAL REPORT 2014 – 2015

ZUARI AGRO CHEMICALS LIMITED **adventz**

DIRECTORS : Mr. Saroj Kumar Poddar, Chairman

Mr. Kapil Mehan, Managing Director

Mr. Akshay Poddar Mr. Gopal Krishna Pillai Mr. J. N. Godbole Ms. Kiran Dhingra Mr. Marco Wadia Mr. N. Suresh Krishnan

SENIOR MANAGEMENT : Mr. Naveen Kapoor, President, Agri-Business

Mr. R. S. Chugh, Chief Manufacturing Officer Mr. V. Seshadri, Vice President, Finance

Mr. V. K. Sinha, Vice President, Strategic Planning

Mr. R. Y. Patil, Chief General Manager & Company Secretary

BANKERS : State Bank of India

HDFC Bank Limited Corporation Bank Canara Bank

Indian Overseas Bank

IDBI Bank

LEGAL ADVISERS : Khaitan & Co., Kolkata

AUDITORS : S. R. Batliboi & Co. LLP

Chartered Accountants, Gurgaon

REGISTERED OFFICE : Jai Kisaan Bhawan

Zuarinagar, Goa 403 726

Notice of the Annual General Meeting is being sent separately through permitted mode as required under the Companies Act, 2013 and Rules made thereunder.

DIRECTORS' REPORT

To the Members.

 Your Directors place before you the Sixth Annual Report of the Company together with Statement of Accounts for the accounting year ended 31st March, 2015.

2. Financial Results and Appropriation:

₹ in lacs

	Stand	lalone	Consol	Consolidated	
Particulars Particulars	Current Year 2014-2015	Previous Year 2013-2014	Current Year 2014-2015	Previous Year 2013-2014	
Profit for the year before depreciation and taxation	3,859.44	4,139.41	5,316.74	(3,198.66)	
Less :Depreciation for the year	1,786.82	2,069.67	3,005.57	3,401.63	
Profit/(loss) before tax	2,072.62	2,069.74	2,311.17	(6,600.29)	
Less : Provision for taxation – Current Tax	429.69	404.54	829.07	404.69	
Income Tax Credit of earlier years	(260.79)	(1,278.42)	(430.56)	(1,369.33)	
MAT Credit	(429.69)	(143.75)	(829.07)	(143.75)	
Deferred Tax Charges	1,096.81	473.33	1,092.76	163.96	
Profit/(loss) after tax	1,236.60	2,614.04	1,648.97	(5,655.86)	
Add : Balance of profit brought forward	4,954.65	4,316.78	8,024.52	14,426.08	
Less : Transfer to general reserve	150.00	500.00	150.00	500.00	
Less : Charged to Opening Retained earnings due to implementation of Schedule II of the Companies Act, 2013 (net of deferred tax reversal of ₹ 232.79 lacs)	(452.81)	1	(944.39)	ı	
Proposed Dividend : 20% (PY 30%)	841.16	1,261.74	841.16	1,261.74	
Tax on dividend (Including Surcharge)	171.24	214.43	171.24	214.43	
Balance of profit carried forward	4,576.04	4,954.65	6,814.98	8,024.52	
Earning per equity share (EPS)	₹ 2.94	₹ 6.22	₹ 2.13	₹ (10.52)	

The Company proposes to transfer a sum of \ref{thm} 150 lacs to General Reserve. An amount of \ref{thm} 4,576.04 lacs shall be retained as Surplus in the Profit and Loss account.

Review of Operations:

The revenue from operations (Standalone) for the year ended 31st March, 2015 was ₹ 5,52,374.81 lacs as compared to ₹ 5,18,858.72 lacs for the previous year ending 31st March, 2014.

The Profit before tax for the year ended 31st March, 2015 was $\ref{2,072.62}$ lacs as compared to $\ref{2,069.74}$ lacs for the year ending 31st March, 2014. The Profit after Tax stood at $\ref{1,236.60}$ lacs for the year ending 31st March, 2015 as compared to $\ref{2,614.04}$ lacs for the previous year.

The revenue from operations (Consolidated) for the year ended 31st March, 2015 was ₹ 7,66,496.80 lacs as compared to ₹ 7,36.479.74 lacs for the previous year.

The Consolidated profit/(loss) before tax for the year ended 31st March, 2015 was ₹ 2,311.17 lacs as compared to a loss of ₹ 6,600.29 lacs for the year ending 31st March, 2014. The profit/(loss) after Tax stood at ₹ 1,648.97 lacs for the year ending 31st March, 2015 as compared to a loss of ₹ 5,655.86 lacs for the previous year.

There were no material changes and commitments affecting the financial position of the Company from the end of the financial year till the date of the approval of the Directors' Report.

3. Dividend:

The Directors recommend a dividend of ₹ 2.00/- per equity share (₹ 3.00 /- per equity share in the previous year).



4. Capital Projects:

The Company is evaluating the integrated revamp of the Ammonia–Urea–Steam & Power Generation facilities. Based on the techno–commercial evaluation/comparison of the two options of revamp by the combination of M/s. KBR, USA (Ammonia) and M/s. TEC, Japan (Urea) vis–à–vis M/s. Casale, Switzerland (Ammonia & Urea), the path forward will be drawn up. The identified key deliverables of the integrated revamp are increase in production capacity, reduction in specific energy consumption and improvement of the reliability of the equipment and machinery.

The Company is also in the process of revamping the NPK Plant 'A' capacity to 1350 MTPD of Di–Ammonium Phosphate (DAP) / 1,600 MTPD of NPK fertilizers. The Basic Engineering Design has been carried out by M/s. INCRO S.A., Spain. The detailed Engineering by M/s. Uhde India Pvt. Ltd., has been completed. The mechanical completion of the project is expected to be accomplished by September, 2015. This will be followed by commissioning activities.

The Company is in the process of retrofitting the NPK Pant 'B'. M/s Jacobs, USA, has completed the Basic Engineering. The detailed Engineering by M/s. Jacobs India is expected to be completed by the end of December, 2015. The target date for completion of this project is by February, 2016. The detailed engineering for the mechanised system for Muriate of Potash (MOP) handling within the plant premises has been completed. The site work commenced in December, 2014 and expected to be completed by the end of September, 2015.

As a matter of risk mitigation, the company has decided to replace the pressurized storage of Liquid Ammonia in Horton Spheres with the Atmospheric Ammonia Storage Tank (AAST). Techno–commercial negotiations for engineering are in progress while obtaining of various clearances is in process. It is expected, the Tank will be ready for commissioning in 15 months time. The detailed internal designing by M/s. Jacobs, India for the repairs of Phosphoric Acid Tanks (One number) at Vasco Installation at Mormugao Port Trust (MPT) is under process.

5. Conservation of Energy/Technology Absorption/Foreign Exchange Earnings and Outgo:

The Company has not undertaken any schemes to conserve energy/improve energy efficiency in the last financial year.

No new technology was absorbed during the year 2014 -15.

By producing fertilisers, the company has contributed to savings of valuable foreign exchange to the National exchequer. The Foreign exchange earnings and outgo is given in Note No. 30, 31, 32 & 33 to the financial statements.

6. Environment and Safety:

The Company's Fertilizer Plant continues to be a 'Zero Effluent Discharge Plant' since 1990 and the man-made green belt around the Complex continues to flourish and attract a variety of birds and animals.

As reported earlier, the Company's policy is to continuously improve the surrounding environment; it has installed and commissioned a continuous online Ambient Air Quality Monitoring Station and an online continuous Stack Monitoring System for the Utilities Boiler Stack. The Company has commissioned an online continuous Stack Monitoring System for the Reformer stack of Ammonia plant.

Your Company continues its safety initiatives across all functions and is also planning to go for the certification of OHSAS 18001:2007 and ISO 14001:2004.

Your Company continues its community awareness programmes on the 'Do's and Don'ts' in the event of any abnormal plant operations. School children, employees and port users of Mormugao Port Trust and the general public are actively engaged in such programmes on a regular basis.

The Company also conducts campaigns through FM Radio and also participates in the mock fire and safety drills conducted by the South Goa District Collectorate, wherein local bodies such as Panchayats, Police and Fire Services are present as part of the District Disaster Management Plan.

7. Industrial Relations:

The Industrial relations with Company employees continue to be harmonious. The Company has signed a settlement with Zuari Agro Chemicals Employee's Union on 11th December, 2014, for seven years (i.e. from 1st January, 2011 to 31st December, 2017). The industrial relations with contract workmen is on a firm footing. The Company is working towards rationalisation in manpower and improvement in productivity.

8. Extract of the Annual Return:

The extract of the Annual Return as on 31st March, 2015 in Form No. MGT-9 is enclosed as **Annexure 'E'** to the Directors' Report.

9. Related Party Transactions:

All related party transactions that were entered into during the financial year were on an arm's length basis. All related party transactions are approved by the Audit Committee and the Board of Directors. The details of Material Related Party transactions as per Form AOC–2 is enclosed as **Annexure 'G'** to the Directors' Report. There were no other materially significant related party transactions made by the Company with the Promoters, Directors, Key Managerial Personnel which may have a potential conflict with the interest of the Company at large.

10. Particulars of Loans, Guarantees or Investments:

The details of Loans, Corporate Guarantees and Investments made during the year under the provisions of Section 186 of the Companies Act, 2013 are given in Note No. 51 of the financial statements.

11. Nomination and Remuneration Policy and Disclosures on Remuneration:

The Board has, on the recommendation of the Nomination and Remuneration Committee framed a policy for selection, appointment and remuneration of Directors, Key Managerial Personnel and employees in the Senior Management. More details of the same is given in the Report on Corporate Governance.

The information required pursuant to Section 197 of the Companies Act, 2013 ('Act') read with Rule 5(2) of The Companies (Appointment and Remuneration of Managerial Personnel) Rules, 2014 in respect of employees of the Company, will be provided upon request by the shareholders. In terms of Section 136 of the Act, the Report and Accounts are being sent to the Members and others entitled thereto, excluding the information on employees' particulars which is available for inspection by the Members at the Registered Office of the Company during business hours on working days of the Company up to the date of the ensuing Annual General Meeting. If any Member is interested in obtaining a copy thereof, such Member may write to the Company in this regard.

The disclosures under Section 197 of the Act read with Rule 5 (1) of The Companies (Appointment and Remuneration of Managerial Personnel) Rules, 2014 is attached as **Annexure 'I'** to this Report.

12. Risk Management:

The objectives of the Risk Management Committee is to monitor and review the risk management plan for the Company including identification therein of elements of risks if any, which may threaten the existence of the Company and such other functions.

During the year, the Committee has met once on 10th February, 2015. The composition of the Risk Management Committee and the details of the attendance of the members at the meeting was as follows:—

Name of the member	Category	No. of meetings attended
N. Suresh Krishnan	Executive Director*	1
J. N. Godbole	Independent Director	1
Marco Wadia	Independent Director	1
V. Seshadri	Member	1
R. Y. Patil	Member 1	

^{*} upto 31st March, 2015

The Board of Directors on the recommendation of the Risk Management Committee has approved the Risk Management Policy for the Company in accordance with the provisions of the Companies Act, 2013 and Clause 49 of the Listing Agreement. The Risk Management Policy document has in its scope, the establishment of a process for risk assessment, identification of risks both internal and external and a detailed process for evaluation and treatment of risks. The risks identified and the steps taken to mitigate risks shall be reviewed by the Risk Management Committee and shall be placed before the Board from time to time.

13. Vigil Mechanism/Whistle Blower Policy:

The Company in accordance with the provisions of Section 177(9) of the Companies Act, 2013 and Clause 49 of the Listing Agreement has established a vigil mechanism for directors and employees to report genuine concerns to the management viz. instances of unethical behavior, actual or suspected, fraud or violation of the Company's Code of Conduct. The Company has also formulated a Whistle Blower Policy ("Policy") which provides for adequate safeguard against victimisation of persons and has a provision for direct access to the Chairperson of the Audit Committee. The Company has not denied any person from having access to the Chairperson of the Audit Committee.



14. Corporate Social Responsibility ('CSR'):

The Board of Directors has constituted a CSR Committee and also approved the CSR Policy. CSR Committee comprises two Independent Directors and a Non–Executive Director.

Terms of Reference:

The CSR Committee formulates and recommends to the Board a CSR Policy which shall indicate the activities to be undertaken by the Company, as specified in Schedule VII of the Companies Act, 2013. The Committee also recommends the amount of expenditure to be incurred on the CSR activities and monitors the CSR Policy of the Company from time to time.

During the year, the Committee met twice on 29th October, 2014 and 10th March, 2015. The attendance of the members at the meeting was as follows:—

Name of the member	Status	No. of meetings attended
Gopal Krishna Pillai	Chairman**	2
J. N. Godbole	Member	1
Akshay Poddar	Member	1
Arun Duggal*	Chairman	1

^{*} upto 4th November, 2014

The detailed report on CSR activities as required under The Companies (Corporate Social Responsibility Policy) Rules, 2014 is attached as **Annexure 'H'** to this report.

15. Directors and Key Managerial Personnel:

All Independent Directors have given declarations that they meet the criteria of independence as laid down under Section 149(6) of the Companies Act, 2013 and Clause 49 of the Listing Agreement.

Mr. N. Suresh Krishnan retires by rotation at the forthcoming Annual General Meeting and is eligible for re-appointment.

Mr. Arun Duggal resigned as Director of the Company w.e.f. 4th November, 2014. The Board places on record its appreciation and invaluable contribution by Mr. Duggal to the Company during his tenure.

Mr. Akshay Poddar, resigned as Executive Director of the Company w.e.f. 20th December, 2014 but continues to be a Non-Executive Director on the Board of Directors of the Company.

Ms. Kiran Dhingra has been appointed as Additional Independent Director/Woman Director w.e.f. 10th March, 2015.

Mr. N. Suresh Krishnan ceased to be the Managing Director and Key Managerial Personnel of the Company w.e.f. 31st March, 2015 but continues as a Non-Executive Director on the Board of Directors of the Company.

Mr. Kapil Mehan has been appointed as an Additional Director of the Company w.e.f. 1st April, 2015. The Board of Directors on the recommendation of the Nomination and Remuneration Committee and subject to the approval of the shareholders have appointed Mr. Kapil Mehan as Managing Director and Key Managerial Personnel of the Company for a period of 5 years w.e.f. 1st April, 2015.

Mr. V. Seshadri, Vice-President, Finance (CFO) and Mr. R. Y. Patil, Chief General Manager & Company Secretary have been designated as Key Managerial Personnel in accordance with provisions of Section 203 (1) of the Companies Act, 2013.

A brief profile and details of other directorships and committee memberships of Mr. N. Suresh Krishnan, Ms. Kiran Dhingra and Mr. Kapil Mehan are given in the Report on Corporate Governance attached as **Annexure 'A'** to this report.

16. Board Evaluation:

Pursuant to the provisions of the Companies Act, 2013 and Clause 49 of the Listing Agreement, the Nomination and Remuneration Committee and the Board of Directors have formulated a policy for performance evaluation of its own performance, of various Committees of the Board and the individual Directors.

The Board has carried out evaluation in accordance with the policy on performance evaluation and the manner and the details of the evaluation process have been included in the Report on Corporate Governance.

17. a. Board Meetings:

During the year under review, five Board meetings were held on : 8th May, 2014, 30th July, 2014, 29th October, 2014, 22nd January, 2015 and 10th March, 2015.

^{**} w.e.f. 22nd January, 2015

b. Audit Committee:

The details of the composition of the Audit Committee are given in the Corporate Governance Report. During the year, all the recommendations of the Audit Committee were accepted by the Board.

18. Fixed Deposits:

The Company has not accepted any fixed deposits in the past or during the year.

19. Details of significant and material orders passed by the regulators or courts:

There are no significant material orders passed by the courts/regulators or tribunals impacting the going concern status and company's operations in future. The details pertaining to various demand notices from various statutory authorities are disclosed in Note No. 26 (a) of financial statements under the heading – Contingent Liabilities.

20. Adequacy of internal financial controls with reference to financial statements:

The company has adequate systems of internal control in place, which is commensurate with its size and the nature of its operations. The Company has designed and put in place adequate Standard Operating Procedures and Limits of Authority Manuals for conduct of its business, including adherence to Company's policies, safeguarding of its assets, prevention and detection of fraud and errors, accuracy and completeness of accounting records and timely preparation of reliable financial information.

These documents are reviewed and updated on an ongoing basis to improve the internal control systems and operational efficiency. The Company uses a state-of-the-art ERP (SAP) system to record data for accounting and managing information with adequate security procedure and controls.

21. Corporate Governance:

Your Company has complied with all the mandatory requirements of Clause 49 of the Listing Agreement. The Report on Corporate Governance pursuant to Clause 49 of the Listing Agreement is enclosed as **Annexure 'A'** to this report. The Certificate by Practicing Company Secretary on compliance of Corporate Governance is enclosed as **Annexure 'B'**. Declaration by the Managing Director is enclosed as **Annexure 'C'** and the Management Discussion and Analysis is enclosed as **Annexure 'D'** to this report.

22. Auditors:

As per Section 139 of the Companies Act, 2013 and Rules made thereunder, the Auditors, M/s. S.R. Batliboi & Co. LLP, Chartered Accountants, Gurgaon, Statutory Auditors of the Company were appointed as Auditors from the conclusion of the Fifth Annual General Meeting till the conclusion of the Seventh Annual General Meeting subject to ratification by the members at every Annual General Meeting. The Board based on the recommendation of the Audit Committee recommends ratification of appointment of M/s. S.R. Batliboi & Co. LLP as statutory auditors of the Company for the year 2015–16.

The Report of the Statutory Auditors for the current year does not contain any qualifications or any adverse remarks.

23. Cost Auditor:

The Company has re–appointed Mr. Irudayam Savari Muthu, Cost Accountant, as the Cost Auditor for the year 2015–16 and has recommended the remuneration payable to the Cost Auditor for ratification at the ensuing Annual General Meeting. The Cost Audit Report for the year ended 31st March, 2014 was filed by the Company with the Ministry of Corporate Affairs vide SRN:S31288772 dated 20th September, 2014.

24. Secretarial Audit Report:

Pursuant to the provisions of Section 204 of the Companies Act, 2013 and The Companies (Appointment and Remuneration of Managerial Personnel) Rules, 2014, the Company has appointed Mr. Shivaram Bhat, Practicing Company Secretary as Secretarial Auditor, to undertake the Secretarial Audit of the Company. The Secretarial Audit Report is enclosed as **Annexure 'F'** to this Directors' Report. The Report does not contain any qualifications.

25. Internal Complaints Committee:

As per provisions of Section 4 of the Sexual Harassment of Women at Workplace (Prevention, Prohibition and Redressal) Act, 2013, your Company has constituted an Internal Complaints Committee for redressal of complaints against sexual harassment. There were no complaints received by the said Committee during the year.



26. Employees' Stock Option Scheme:

The Scheme for Employees Stock Option (ESOPS) was approved by the shareholders in the Annual General Meeting held on 7th August, 2012. The Company has not issued any ESOPS to its employees during the year.

27. Changes in Capital/Qualified Institutional Placement:

The Authorised Share capital of the Company has been increased from the existing ₹ 42,05,80,060/– to ₹ 65,00,00,000/– pursuant to the approval obtained from shareholders vide Postal Ballot on 11th September, 2014.

Your company has passed a Special Resolution by Postal Ballot on 9th March, 2015 to issue and allot equity shares for an amount upto ₹ 400 crores through private placement and / or preferential allotment and / or qualified institutional placement and / or any other permitted modes.

28. Consolidated Financial Statements under Section 129 of the Companies Act, 2013:

The consolidated financial statements of the Company are prepared in accordance with Section 129 of the Companies Act, 2013 and relevant Accounting Standards (AS) issued by the Institute of Chartered Accountants of India, forms part of the Annual Report.

The Company will make available the financial statements of subsidiaries, upon request by any member of the Company interested in receiving this information. The Annual Accounts of the Subsidiary Companies will also be kept for inspection by any investor at the Registered Office of the Company and its Subsidiaries.

29. Subsidiaries:

A brief review of the subsidiaries of the Company is given below:-

a. Zuari Fertilisers and Chemicals Limited

Zuari Fertilisers and Chemicals Limited (ZFCL), a wholly owned subsidiary of your Company was incorporated for the manufacture of organic and inorganic fertilisers. ZFCL has set up a 600 MTPD unit at Mahad in Maharashtra for the manufacture of Powdered & Granulated Single Super Phosphate (GSSP). On completion of the construction, trial run was started on 21st August, 2014. Due to technical and related issues, the plant could not achieve reasonable level of production. The company had to carry out modifications to the plant and machinery and expected that the plant would run near or at rated capacity from the month of May, 2015.

During the current year, ZFCL has acquired additional stake of 0.04 % in the equity share capital of Mangalore Chemicals & Fertilizers Limited (MCFL) by open offer and currently holds 16.47% stake. Further, company has made another voluntary open offer for acquisition of additional 4,33,29,000 (Four Crore Thirty Three Lacs Twenty Nine Thousand) Equity Shares representing 36.56% stake in the equity share capital of MCFL. MCFL is a company engaged in the manufacture of urea and complex fertilisers.

b. Zuari Agri Sciences Limited

Zuari Agri Sciences Limited (ZASL) (formerly known as Zuari Seeds Limited) is a wholly owned subsidiary of your Company which is engaged in the production and trading of hybrid seeds.

Due to deficit rainfall in the main Kharif season, there has been a drop in the key crop areas.

However, good improvement in terms of cotton liquidation and paddy liquidation was seen during the year.

Due to focused efforts of past few years, the Company was able to bank on few performing products on each key crops like cotton, paddy, maize, bajra and few vegetables. ZASL has robust plans to bring the seed business on a stable and sustainable path in the next 2 to 3 years.

30. Joint Ventures:

A brief review of the joint ventures of the Company are given here below :

a. Zuari Maroc Phosphates Private Limited

Zuari Maroc Phosphates Private Limited (ZMPPL), a 50:50 joint venture with Office Cherifien Des Phosphates (OCP) S.A., was established as a Special Purpose Vehicle (SPV) for acquisition of stake in Paradeep Phosphates Limited (PPL). At present, ZMPPL is holding 80.45% of the equity stake in PPL. During the current year, it has been converted from a public company to a private company.

PPL manufactures and markets complex Phosphatic fertilisers and intermediary products such as Phosphoric Acid and Sulphuric Acid which are crucial in the manufacture of Phosphatic fertilisers. All the products are marketed under the popular 'Navratna' brand. PPL's portfolio caters to almost all agricultural applications. PPL's plant is located in the port

town of Paradeep in Odisha, with an installed annual capacity of 7,20,000 Metric Tonnes of DAP and other Phosphatic fertilisers

(b) Zuari Rotem Speciality Fertilizers Limited

Zuari Rotem Speciality Fertilizers Limited (ZRSFL), is a 50:50 joint venture with Rotem Amfert Negev Limited, Israel. It has Water Soluble Fertilisers (WSF's) manufacturing facility at Baramati, Maharashtra. ZRSFL has a capacity of 24,000 Metric Tonnes per annum, in two shift basis for production of different NPK blends. The Plant is working on one shift basis and producing 30 Metric Tonnes per day on an average.

(c) MCA Phosphates Pte. Limited

MCA Phosphates Pte. Limited (MCAP), a company incorporated in Singapore, is a joint venture between your Company and Mitsubishi Corporation (Mitsubishi), Japan. Your Company has invested an additional amount of ₹ 36.76 lacs in the Company during the current financial year. As reported earlier, your company holds 30% in MCAP while the balance 70% is being held by Mitsubishi.

MCAP has been set up as a Special Purpose Vehicle (SPV) and acquired 30% equity stake in Fosfatos del Pacifico, Peru (FDP). FDP owns rock phosphate mining license of asset - Bayovar No. 9, Peru and is implementing upstream rock phosphate project for producing beneficiated rock phosphate with an annual capacity of 2.5 million Metric Tonnes Per Annum (MMTPA). The project is likely to complete its bankable feasibility study and achieve the financial closure in the coming fiscal year. The supply of rock phosphate from the asset will help your company to reduce its dependence on suppliers for critical raw material – rock phosphate and is a step forward in the backward integration of its downstream phosphate business.

The statement containing salient features of the financial statement of subsidiaries/associates/joint ventures is attached as **Annexure 'J'** to this report.

31. Directors' Responsibility Statement:

To the best of their knowledge and belief and according to the information and explanation obtained by them, your Directors make the following statements in terms of provisions of Section 134 (5) of the Companies Act, 2013, and hereby confirm that:

- (a) in the preparation of the annual accounts, the applicable accounting standards have been followed along with proper explanation relating to material departures;
- (b) the directors have selected such accounting policies and applied them consistently and made judgments and estimates that are reasonable and prudent so as to give a true and fair view of the state of affairs of the company at the end of the financial year and of the profit and loss of the company for that period;
- (c) the directors have taken proper and sufficient care for the maintenance of adequate accounting records in accordance with the provisions of this Act for safeguarding the assets of the company and for preventing and detecting fraud and other irregularities;
- (d) the directors have prepared the annual accounts on a going concern basis;
- (e) the directors, have laid down internal financial controls to be followed by the company and that such internal financial controls are adequate and were operating effectively; and
- (f) the directors have devised proper systems to ensure compliance with the provisions of all applicable laws and that such systems were adequate and operating effectively.

32. Acknowledgements:

Your Directors wish to place on record their appreciation for the dedication, commitment and contribution of all stakeholders and employees of your Company.

For and on behalf of the Board

Place : Gurgaon

S. K. Poddar

Date : 15th May, 2015

Chairman

ZUARI AGRO CHEMICALS LIMITED Adventz ANNEXURE 'A' TO THE DIRECTORS' REPORT

Report on Corporate Governance

1. Company's Philosophy on the Code of Corporate Governance:

Corporate Philosophy of the Company is to strengthen India's industrial and agricultural base, increasing shareholder value, providing quality fertilisers and other agri inputs, preserving and protecting the environment and ensuring a healthy neighbourhood.

The Company's Philosophy on Corporate Governance envisages an attainment of the highest level of transparency and accountability. It is aimed at safeguarding and adding value to the interests of various stakeholders. The Company is committed to the best Corporate Governance and continues with its initiatives towards the best Corporate Governance practices.

2. Board of Directors:

The Board of Directors of the Company comprises eight members including, the Managing Director and seven Non-Executive Directors. Half of the Board comprises Independent Directors. The other related information concerning the Board is given hereunder.

During the year under review, five Board meetings were held on : 8th May, 2014, 30th July, 2014, 29th October, 2014, 22nd January, 2015 and 10th March, 2015.

Attendance of each Director at the Board of Directors' meetings and at the last Annual General Meeting along with the number of other Companies and Committees where he is a Chairman / Member is given hereunder:

Director	Category of Directorship #	No. of Directorships in other	No. of Board Meetings	No. of shares held	Attendance at last AGM	No. of Commit other Con	tees of
		Companies**	Attended			Chairman	Member
S.K.Poddar	Promoter / Chairman	14	5	79,406	No	1	0
Kapil Mehan@	MD	-	NIL	NIL	N.A.	-	-
N. Suresh Krishnan \$	NED	8	5	NIL	Yes	1	5
Akshay Poddar +	NED	14	3	NIL	No	1	3
Arun Duggal***	NED / I	N.A.	3	NIL	Yes	N.A.	N.A.
J.N. Godbole	NED / I	9	5	NIL	Yes	2	6
Marco Wadia	NED / I	12	5	2,811	Yes	3	4
Gopal Krishna Pillai	NED / I	5	4	NIL	Yes	-	-
Kiran Dhingra ^	NED / I	3	-	NIL	N.A.	1	1

- # MD-Managing Director, I-Independent, NED-Non-Executive Director
- * Includes Audit Committee and Stakeholders' Relationship Committee
- ** Includes Directorship in other public and private Companies
- *** Ceased to be Director w.e.f. 4th November, 2014
- \$ Ceased to be a Managing Director w.e.f. 31st March, 2015 but continues to be on the Board of Directors of the Company
- + Ceased to be a Executive Director w.e.f. 20th December, 2014 but continues to be on the Board of Directors of the Company
- ^ Appointed as Additional Director w.e.f. 10th March, 2015
- @ Appointed as Managing Director w.e.f. 1st April, 2015

3. Retirement of Directors by rotation and re-appointment:

As per Clause 49 of the Listing Agreement, a brief profile and information about the directors is given below:

Mr. N. Suresh Krishnan retires by rotation and is eligible for re-appointment.

Mr. N. Suresh Krishnan:

Mr. N. Suresh Krishnan is a Non–Executive Director. With 28 years of corporate experience in fertiliser, energy and cement sectors, Mr. Krishnan has been associated with the Adventz Group for over two decades and has been widely acknowledged for his leadership, vision and commitment. In his previous assignments, he served as the Managing Director of erstwhile Zuari Industries Limited (now Zuari Global Limited) since February, 2011 and that of Zuari Agro Chemicals Limited since March, 2012. Other senior positions held by Mr. N. Suresh Krishnan earlier, include being the Chief Financial Officer of Zuari Industries Limited and Zuari Cement Limited.

His functional experience spans corporate finance, corporate strategy, projects planning, operations and business development. Over the years, he has been instrumental in financing of large greenfield projects in the domestic and international markets, forging and managing joint ventures and acquisitions and in executing turnaround strategies alongside day—to—day operations in the manufacturing sector. An alumnus of BITS (Pilani), Mr. N. Suresh Krishnan is on the Board of Directors of several Adventz group companies and joint ventures.

Names of the other Companies in which Mr. N. Suresh Krishnan is a Director as on 31st March, 2015:

Sr. No.	Name of the Company
1	Zuari Agri Sciences Limited
2	Indian Furniture Products Limited
3	Zuari Rotem Speciality Fertilizers Limited
4	Zuari Infraworld India Limited
5	Zuari Fertilisers And Chemicals Limited
6	Zuari Global Limited
7	Gobind Sugar Mills Limited
8	Zuari Maroc Phosphates Private Limited

Ms. Kiran Dhingra:

Ms. Kiran Dhingra has 38 years of experience in governance and has held senior positions in decision making capacities in practically all sectors like developmental, agricultural, social, industrial, infrastructural, transportation, economic and regulatory. She joined Government of India in 1975, after standing first in the combined merit list for IFS / IAS and opted to serve in the IAS.

Ms. Dhingra has worked with distinction in areas such as National Capital Territory of Delhi, Goa, the Andaman and Nicobar Islands and Arunachal Pradesh. She has also worked in the Ministries of Human Resource Development, Housing and Urban Poverty Alleviation, Textiles and Shipping of Government of India where she was instrumental in shaping policy for elementary education and growth of textiles in a globally competitive market; preparing programmes for slum housing; crafting regulation for cleaner air in Delhi by the introduction of CNG buses and four stroke autorickshaws; and designing stimulation packages for construction and textile industry in the two–humped economic downturn since 2008. She retired in the rank of Secretary to Government of India, in 2013.

Ms. Dhingra has several years of corporate experience, having served as Government Director or Chairman on the Board of several CPSUs, or supervised their functioning. These included the Delhi Tourism and Transport Development Corporation, the Delhi Metro, the National Housing Bank, the Housing and Urban Development Corporation, the Cotton Corporation of India, the Central Cottage Industries Corporation etc. Currently, she is appointed as Chairperson, Board of Governors of the National Institute of Fashion Technology (NIFT), a deemed university set up under an Act of Parliament.

Names of the other Companies in which Ms. Kiran Dhingra is a Director as on 31st March, 2015:

Sr. No.	Name of the Company
1	Goa Carbon Limited
2	Delhi Integrated Multi Modal Transit System Limited
3	L&T Shipbuilding Limited

ZUARI AGRO CHEMICALS LIMITED adventz

Mr. Kapil Mehan:

Mr. Kapil Mehan, has joined the Adventz Group as the Managing Director of Zuari Agro Chemicals Limited w.e.f. 1st April, 2015. He is a graduate in Veterinary Science and Animal Health from the Punjab Agricultural University, Ludhiana and holds a Post Graduate Diploma in Management with specialization in Agriculture from Indian Institute of Management, Ahmedabad (1981). He is also an alumnus of Harvard Business School, where he attended Advanced Management Program (AMP) in 2008.

He brings with him rich experience and background in varied leadership roles. His career initially started with Rallis India where he served for 15 years and then he moved on to Tata Chemicals in 1996 and served in various roles including Executive Director, Fertiliser Business.

He joined Coromandel International in October, 2010 and has served as its Managing Director till February, 2015.

He is known for his knowledge of Agriculture, Agri-business and Agricultural input markets in India.

He was awarded the "India Innovator of the Year" Award by CNBC-TV18 at the India Business Leader Awards, 2014 and also the prestigious "India's Best CEO Award, 2014" in Agriculture and Allied category, by Business Today. Mr. Mehan is an active member of several industry bodies. He is serving as Director on the Boards of Fertiliser Association of India and International Fertiliser Industry Association and is also the Chairman of IFA Agriculture Committee.

Names of the other Companies in which Mr. Kapil Mehan is a Director as on 31st March, 2015:

None

4. Board Agenda:

The Board meetings are scheduled well in advance and the Board members are generally given at least 15 days notice prior to the meeting date. All major items are backed by in–depth background information and analysis, wherever possible, to enable the Board members to take informed decisions.

5. Formal letter of appointment to Independent Directors:

The Company has issued a formal letter of appointment to all Independent Directors in accordance with the provisions of the Companies Act, 2013 and Clause 49 II (4) of the Listing Agreement. The terms and conditions of appointment of Independent Directors is uploaded on the company's website.

6. Performance evaluation of Independent Directors :

Pursuant to the provisions contained in Companies Act, 2013 and Clause 49 of the Listing Agreement, the Annual performance evaluation has been carried out of all the Directors, the Board, Chairman of the Board and the working of the Audit Committee, Nomination and Remuneration Committee and Stakeholders Relationship Committee.

The performance evaluation of the Board of Directors was carried out based on the detailed questionnaire containing criteria such as duties and responsibilities of the Board, information flow to the Board, time devoted to the meetings, etc. Similarly the Directors' evaluation was carried out on the basis of questionnaire containing criteria such as level of participation by individual directors, independent judgement by the director, understanding of the Company's business, etc.

The performance evaluation of the Board and the Committees, viz. Audit Committee, Nomination and Remuneration Committee and Stakeholders' Relationship Committee was done by all the Directors. The performance evaluation of the Independent Directors was carried out by the Board excluding the Director being evaluated. The performance evaluation of the Chairman and Executive Directors was carried out by all the Independent Directors. The Directors expressed their satisfaction over the entire evaluation process.

7. Independent Directors' Familiarization Programme:

The Company in compliance with Clause 49(II)(B)(7) of the Listing Agreement has formulated a programme to familiarize the Independent Directors with the company, their roles and responsibilities. The Independent Directors are given detailed presentation on the operations of the company on quarterly basis at the meetings of the Board/Committees. The details of the familiarization programme have been disclosed on the Company's website. The weblink for accessing the familiarization policy is http://www.zuari.in/corporate-governance

8. Board Diversity Policy:

The Company in compliance with Clause 49 (4) of Listing Agreement with Stock Exchanges has formulated a policy on Board Diversity which sets out the frame work to promote diversity on Company's Board of Directors. The policy was recommended by Nomination and Remuneration Committee and approved by the Board.

9. Independent Directors' Meeting:

During the year under review, the Meeting of the Independent Directors was held on 10th February, 2015, to discuss:

- Evaluation of the performance of Non-Independent Directors and the Board of Directors as a whole.
- Evaluation of the performance of the Chairman of the Company, taking into account the views of the Executive and Non-Executive Directors.
- Evaluation of the quality, content and timelines of flow of information between the Management and the Board that is necessary for the Board to effectively and reasonably perform its duties.

All the Independent Directors were present at the meeting.

10. Board Committees:

The Committees of the Board are as follows:

a) Audit Committee :

The Audit Committee comprises two independent Directors and one Executive Director. The permanent invitees include Managing Director, Vice President - Finance and Head of Internal Audit. The Chief General Manager & Company Secretary is the Secretary of the Committee. The Committee met seven times during the financial year ended 31st March, 2015 on: 8th May, 2014, 11th July, 2014, 30th July, 2014, 29th October, 2014, 17th November, 2014, 22nd January, 2015 and 10th March, 2015.

Terms of Reference

The terms of reference and role of the Audit Committee was amended to cover the provisions of the revised Clause 49 of the Listing Agreement and includes among other things, review of the Company's financial reporting process and its financial statements, review of the accounting and financial policies and practices, the internal control and internal audit systems (including review and approval of Internal Audit plan, appointment of Internal Auditors and review of Internal Audit reports), risk management policies and practices, review the functioning of the Whistle Blower mechanism, etc. The role also includes making recommendations to the Board, re-appointment of Statutory Auditors / Secretarial Auditors and fixation of audit fees.

Besides the above, the additional terms of reference of Audit Committee as per the Companies Act, 2013 includes reviewing and monitoring auditor's independence and performance, and effectiveness of audit process; examination of the financial statement and the auditor's report thereon; approval or any subsequent modification of transactions of the company with related parties; scrutiny of inter-corporate loans and investments; valuation of undertakings or assets of the company, wherever it is necessary.

The attendance of the members at the meeting is as follows:

Names of the Members	Status	No. of meetings attended
Arun Duggal *	Chairman	4
Marco Wadia**	Chairman	7
J.N. Godbole	Member	7
N. Suresh Krishnan***	Member	3

^{*} upto 4th November, 2014

b) Stakeholders' Relationship Committee:


Stakeholders' Relationship Committee comprises two Independent Directors and one Executive Director. The Board has designated Mr. R. Y. Patil, Chief General Manager & Company Secretary as the Compliance Officer. The committee met five times during the financial year ended 31st March, 2015 on: 30th May, 2014, 14th August, 2014, 1st September, 2014, 18th December, 2014 and 16th March, 2015

Terms of Reference:

The Board has constituted Stakeholders' Relationship Committee which oversees the performance of the share transfer work and recommends measures to improve the level of investor services. In addition, the Committee looks into investors' grievances such as non receipt of dividend, Annual Reports and other complaints related to share transfers.

^{**} appointed as chairman of the Audit Committee w.e.f. 22nd January, 2015

^{***} appointed as member of the Audit Committee w.e.f. 22nd January, 2015



There were 61 complaints received from the shareholders during the year, which were duly addressed. There were no outstanding complaints or share transfers pending as on 31st March, 2015.

The attendance of the members at the meeting is as follows:-

Name of the Member	Status	No. of meetings attended
J. N. Godbole	Chairman	5
Marco Wadia	Member	5
N. Suresh Krishnan	Member	1

c) Nomination and Remuneration Committee :

The Nomination and Remuneration Committee comprises three Non Executive Directors out of which two are Independent Directors. The Board has designated Mr. R. Y. Patil, Chief General Manager & Company Secretary as Secretary of the Committee. The committee met three times during the financial year ended 31st March, 2015 on 8th May, 2014, 10th February, 2015 and 10th March, 2015.

Terms of Reference:

The Board has constituted the Nomination and Remuneration Committee, as required under the Companies Act, 2013. The Committee shall formulate the criteria for determining qualifications, positive attributes and independence of a director and recommend to the Board a policy, relating to the remuneration for the directors, key managerial personnel and other employees. The Nomination and Remuneration Committee shall also formulate criteria for evaluation of Independent Directors and the Board and devise a policy on Board diversity. It shall identify persons who are qualified to become directors and who may be appointed in senior management in accordance with the criteria laid down and recommend to the Board their appointment, remuneration and for removal.

The attendance of the members at the meeting is as follows:-

Name of the Member	Status	No. of meetings attended
Marco Wadia	Chairman**	3
Arun Duggal*	Chairman	1
J. N. Godbole	Member	3
Akshay Poddar	Member	-

^{*} upto 4th November, 2014

Details of remuneration to all the Directors for the year :

Payment of remuneration to the Managing Director and Executive Director was as approved by the Remuneration Committee, the Board and the Shareholders. The remuneration comprised salary, incentives, perquisites, contribution to the Provident Fund, Superannuation Fund and Gratuity.

₹ in lacs

Executive Directors	Salary	Perquisites	Retirement benefits
N. Suresh Krishnan*	165.60	10.99	19.56
Akshay Poddar **	30.14	1.18	2.07

^{*} Ceased to be Managing Director w.e.f. 31st March, 2015.

No severance pay is payable on termination of the appointment of the Managing Director and the Executive Director.

Payment of remuneration to the Managing Director and the Executive Director was recommended by the Remuneration Committee and approved by the Board and the shareholders.

^{**} w.e.f. 22nd January, 2015

^{**} Resigned as Executive Director w.e.f. 20th December, 2014.

Sitting fees paid to Non-Executive Directors:

Remuneration by way of sitting fees paid to the Non–Executive Directors during the financial year ended 31st March, 2015 for attending the meetings of the Board and the Committees thereof is given below:

Sr. No.	Name of Director	Amount in ₹
1.	S. K. Poddar	1,85,000
2.	Arun Duggal	1,40,000
3.	J. N. Godbole	4,20,000
4.	Marco Wadia	4,55,000
5.	Gopal Krishna Pillai	1,35,000

d) Other Committees :

Apart from above, the Board has constituted other committees including a Committee for Banking and Finance, Committee of Directors for QIP, Committee of Directors (Open offer for MCFL). The Committee meetings are held as and when the need arises and at such intervals as may be expedient.

11. Annual General Meetings:

Details of the previous three Annual General Meetings is as follows:

Year	Location	Date	Time	Whether any special resolutions have been passed
2013–2014		1st September, 2014	9.30 A.M.	YES
2012–2013	Jai Kisaan Bhawan, Zuarinagar, Goa – 403 726	24th September, 2013	10.30 A.M.	YES
2011–2012		7th August, 2012	10.30 A.M.	YES

A. Special Resolutions Passed

Special Resolutions passed in the Annual General Meetings (AGM) held during the last three financial years and through postal ballot during the last year is as follows:

1. Details of Special resolutions passed at the AGM:

Financial Year	Date of AGM	Particulars of Special Resolution
2013–14	1st September, 2014	1. To borrow from time to time any sum or sums of money not exceeding ₹ 8000 crores.
2012–13	24th September, 2013	Commencement of New Business Activities of the Company.
		Variation in the terms and conditions of the appointment of the Managing Director.
2011–12	7th August, 2012	1. Investment in Equity Shares of MCA Phosphates Pte. Limited.
		2. Payment of Commission up to a maximum of ₹ 5,00,000 /- per annum to each of the Non-Executive Directors.
		3. Approve the Employee Stock Option Scheme(s).

2. Details of special resolutions passed through Postal Ballot during the financial year 2014–15:

Date of Post ballot Notic	I Details of the Resolutions nassed	Result of the postal ballot
11th September, 2014	Special Resolution to mortgage, hypothecate, otherwise charge, dispose off as may be necessary of all immovable and movable properties of the Company pursuant to Section 180 (1) (a) of the Companies Act, 2013 and authorizing the Board of Directors to perform all such acts, deeds and things as may be necessary, desirable or expedient in connection therewith.	The resolution was passed by the Shareholders with requisite majority

Date of Postal ballot Notice	Details of the Resolutions passed	Result of the postal ballot
11th September, 2014	Special Resolution u/s 13, 61 of Companies Act, 2013 for alteration in Capital Clause of Memorandum of Association of the Company.	The resolution was passed by the Shareholders with requisite majority
11th September, 2014	Special Resolution u/s 14 of Companies Act, 2013 for alteration in Article 3 of the Articles of Association of the Company.	The resolution was passed by the Shareholders with requisite majority
11th September, 2014	Special Resolution u/s 186 of the Companies Act, 2013 for increasing the limits to make loan(s) or investment(s) and to give guarantee(s) or to provide security(ies) in connection with a loan(s).	The resolution was passed by the Shareholders with requisite majority
11th September, 2014	Special Resolution u/s 179, 186 & 188 of the Companies Act, 2013 to approve purchase of 3,22,67,741 shares of Nagarjuna Fertilizers and Chemicals Limited held by Zuari Global Limited	The resolution was passed by the Shareholders with requisite majority
11th September, 2014	Special Resolution u/s 188 of the Companies Act, 2013 to purchase land situated in Tamilnadu from Indian Furniture Products Limited.	The resolution was passed by the Shareholders with requisite majority
9th March, 2015	Resolution pursuant to the provisions of section 42, 62 of the Companies Act, 2013 and rules made thereunder and other applicable provisions to issue and allot equity shares for an amount upto ₹ 400 crores (Rupees Four Hundred Crores only), through private placement and / or preferential allotment and / or qualified institutional placement ("QIP") and / or any other permitted modes.	The resolution was passed by the Shareholders with requisite majority
9th March, 2015	Special Resolution to mortgage, hypothecate, otherwise charge, dispose off as may be necessary of all immovable and movable properties of the Company pursuant to Section 180 (1) (a) of the Companies Act, 2013 to secure all monies already borrowed or to be borrowed for the business of the company or by its wholly owned subsidiary, Zuari Fertilisers and Chemicals Limited (ZFCL) and authorising the Board of Directors to perform all such acts, deeds and things as may be necessary, desirable or expedient in connection therewith.	The resolution was passed by the Shareholders with requisite majority

Mr. Shivaram Bhat, Practicing Company Secretary was the Scrutinizer to conduct the Postal Ballot process.

12. Disclosures

- a) Mr. Marco Wadia, is a Partner of Crawford Bayley & Co., Solicitors & Advocates, which has a professional relationship with the Company. The professional fee of ₹ 6.79 lacs paid to Crawford Bayley & Co. during the year is not considered material enough to infringe on the independence of Mr. Wadia. Accordingly, there were no transactions of material nature with the directors or the management or their subsidiaries or relatives having potential conflict with the interest of the Company.
- b) There were no penalties or strictures imposed on the Company by Stock Exchanges or SEBI or any statutory authority or any matter related to capital markets during the last three years other than the details given below:
 - Competition Commission of India has passed an Order u/s 43 of the Competition Act, 2002 imposing a penalty of ₹ 3 crores on Zuari Agro Chemicals Limited and its wholly owned subsidiary Zuari Fertilisers and Chemicals Limited for failure to give notice u/s 6 (2) of the Competition Act for the acquisition of 16.43 % equity shares of Mangalore Chemicals & Fertilizers Limited during the period April to July, 2013.
 - Zuari Fertilisers and Chemicals Limited, being the principal acquirer has deposited the amount of ₹ 3 crores with the Competition Commission in compliance with the order.
- c) The Company has put in place a Vigil mechanism and adopted the Whistle Blower Policy and affirms that no person has been denied access to the Audit Committee. The information on Vigil mechanism is placed on the website of the Company.
- d) The Company has formulated a policy for determining material subsidiaries and the policy is disclosed on the Company's website. The weblink for accessing the policy is http://www.zuari.in/corporate-governance

- e) The Company has formulated a policy on dealing with Related Party transactions and the same is disclosed on the Company's website. The weblink for accessing the Related Party Transaction Policy is http://www.zuari.in/corporate-governance
- f) The Company has complied with all mandatory requirements as stated in Clause 49 of the Listing Agreement.

13. Means of communication:

a) Half-vearly Unaudited Financial Results :

Unaudited financial results for the half–year ended 30th September, 2014 were sent to each household of shareholders, apart from publishing in one English National Daily and Local Dailies, published in the language of the region where the registered office of the company is located.

b) Quarterly Results :

Quarterly results are published in one English National Daily and Local dailies, published in the language of the region where the registered office of the company is located.

c) Web-site on which the results are displayed: www.zuari.in

14. Code of Conduct:

The Company has adopted a Code of Conduct for the Directors and Senior Executives of the Company. The code promotes conducting business in an ethical efficient and transparent manner so as to meet its obligations to its shareholders and all other stakeholders. The code has set out a broad policy for one's conduct in dealing with the Company, fellow Directors and employees and the external environment in which the Company operates.

The declaration given by the Managing Director of the Company with respect to the affirmation of compliance of the code by the Board of Directors and Senior Executives of the Company is enclosed as **Annexure 'C'** to this report.

15. Code of internal procedures and conduct for trading in securities of the Company:

The Company has a code of internal procedures and conduct for trading in securities of the Company. The code inter alia prohibits purchase/sale of shares of the Company by the Directors and designated employees of the Company while in possession of unpublished price sensitive information related to the Company. The Company has revised and adopted a new Code in accordance with the SEBI (Prohibition of Insider Trading) Regulations, 2015 and the revised code will be applicable from 15th May, 2015.

16. General Shareholders Information:

Annual General Meeting:

The Annual General Meeting will be held on 21st September, 2015 at Jai Kisaan Bhawan, Zuarinagar, Goa-403726 at 10.00 A.M.

Financial calendar (Tentative):

Results for the quarter ended 30th June, 2015

Results for the half-year ended 30th September, 2015

Results for the quarter ended 31st December, 2015

- on or before 2nd week of November, 2015

- on or before 2nd week of February, 2016

Audited Annual Results 2015-16

- on or before 31st May, 2016

Date of book closure: 3rd August, 2015 to 10th August, 2015 (inclusive of both days).

Dividend payment date:

The Dividend payment date is on or after 24th September, 2015 but within the stipulated time under the Companies Act, 2013.

Management Discussion and Analysis forms part of this Report as Annexure 'D'

Listing on Stock Exchanges:

The company has paid the listing fees for the Financial Year 2014–15.



Company's shares are listed on:

1 BSE Limited, Mumbai

2 The National Stock Exchange of India Limited, Mumbai

Stock Code:

1. BSE Limited, Mumbai: 534742

2. The National Stock Exchange of India Limited, Mumbai: ZUARI

3. International Standard Identification Number (ISIN): INE840M01016

Stock Market Data:

High/Low share prices during the period 1st April, 2014 to 31st March, 2015

Month	BS	SE	BSE Sensex		
Month	High	Low	High	Low	
April, 2014	155.95	127.10	22939.31	22197.51	
May, 2014	164.00	124.05	25375.63	22277.04	
June, 2014	217.00	153.65	25725.12	24270.20	
July, 2014	203.65	170.15	26300.17	24892.00	
August, 2014	197.05	173.05	26674.38	25232.82	
September, 2014	245.00	175.60	27354.99	26220.49	
October, 2014	274.50	194.00	27894.32	25910.77	
November, 2014	309.50	247.20	28822.37	27739.56	
December, 2014	307.40	245.00	28809.64	26469.42	
January, 2015	292.70	226.15	29844.16	26776.12	
February, 2015	273.00	234.00	29560.32	28044.49	
March, 2015	273.90	221.00	30024.74	27248.45	

Share Transfer System :

The Share Transfers in physical mode above 1000 equity shares are approved by Stakeholders' Relationship Committee.

The Company has authorized the Company Secretary to approve share transfers involving up to 1000 shares with a view to expedite the process of share transfers.

Shareholders are requested to write to the Company or the Share Transfer Agents at the following address:

Link Intime India Pvt. Ltd.

C-13, Pannalal Silk Mills Compound

L.B.S. Marg, Bhandup (W)

Mumbai - 400 078

Tel: 022 - 25946970

Fax: 022 - 25946969

Email: rnt.helpdesk@linkintime.co.in

Website: www.linkintime.co.in

The Company maintains an exclusive email id: *investor.relations@adventz.com* to redress the Investor's Grievances as required under Clause 47(f) of the Listing Agreement. The correspondence received under this email id are monitored and addressed on a daily basis.

Shareholding:

The distribution of shareholding as on 31st March, 2015 is as follows:

No. of shares	No. of shareholders	% of shareholders
Upto 500	31,660	96.92
501 – 1000	519	1.59
1001– 2000	240	0.73
2001 – 3000	79	0.24
3001 – 4000	33	0.10
4001 – 5000	29	0.09
5001 – 10000	45	0.14
10001 and above	62	0.19
Total	32,667	100.00

Shareholding Pattern as on 31st March, 2015:

Category	No. of shares held	% of shareholding
Promoters	3,09,05,242	73.48
Banks/Financial Institutions and Insurance Companies	22,86,238	5.43
Foreign Institutional Investors	11,98,746	2.85
Mutual Funds	39,59,264	9.41
NRIs/OCBs	43,147	0.10
Bodies Corporate	9,48,908	2.27
Public	27,16,461	6.46
Total	4,20,58,006	100.00

Dematerialization of shares and liquidity:

4,16,68,153 equity shares (99.07%) have been dematerialized as on 31st March, 2015.

Plant Location:

Jai Kisaan Bhawan, Zuarinagar, Goa –403726.

The Address for correspondence is:

Zuari Agro Chemicals Limited Jai Kisaan Bhawan, Zuarinagar, Goa-403 726.

Tel: 91-0832-2592180 / 2592509

Fax: 91-0832-2555279

Email: shares@adventz.com and / or investor.relations@adventz.com

Website: www.zuari.in

Non mandatory Requirement :

The Company has complied with the following non mandatory requirements:

- 1. Providing half yearly unaudited financial results of the Company to each household of the shareholder.
- 2. Sharing the expenses for maintaining the Chairman's Office.
- 3. Internal Auditor reports directly to the Audit Committee.

ANNEXURE 'B' TO THE DIRECTORS' REPORT

To

The Members of Zuari Agro Chemicals Limited

I have examined the compliance of conditions of Corporate Governance by Zuari Agro Chemicals Limited, for the year ended on March, 31, 2015, as stipulated in Clause 49 of the Listing Agreement of the said Company with Stock Exchange.

The compliance of conditions of Corporate Governance is the responsibility of the management. My examination was limited to procedures and implementation thereof, adopted by the Company for ensuring the compliance of the conditions of the Corporate Governance. It is neither an audit nor an expression of opinion on the financial statements of the Company.

In my opinion and to the best of my information and according to the explanations given to me, I certify that the Company has complied with the conditions of Corporate Governance as stipulated in the above mentioned Listing Agreement.

I further state that such compliance is neither an assurance as to the future viability of the Company nor the efficiency or effectiveness with which the management has conducted the affairs of the Company.

CS SHIVARAM BHAT

Practising Company Secretary Membership No.: A10454 CP No.7853

Place : Panjim, Goa Date : 15th May, 2015

ANNEXURE 'C' TO THE DIRECTORS' REPORT

DECLARATION BY THE MANAGING DIRECTOR

Pursuant to Clause 49 of the Listing Agreement with the Stock Exchanges, I, Kapil Mehan, Managing Director of Zuari Agro Chemicals Limited, declare that all Board Members and Senior Executives of the Company have affirmed their compliance with the Code of Conduct and Ethics during the year 2014–15.

Place : Gurgaon

KAPIL MEHAN

Date : 15th May, 2015

Kapil Mehan

Managing Director

ANNEXURE 'D' TO THE DIRECTORS' REPORT

MANAGEMENT DISCUSSION AND ANALYSIS

The Board of Directors is pleased to present the business analysis and outlook of Zuari Agro Chemicals Limited (ZACL) based on the current government policies and market conditions. The company is into manufacturing and selling fertilisers as well as trading in agri inputs.

GLOBAL ECONOMIC BACKDROP:

Global growth in 2014 was a modest 3.4 percent, reflecting a pickup in growth in advanced economies relative to the previous year and a slowdown in emerging market and developing economies. Despite the slowdown, emerging market and developing economies still accounted for three-fourths of global growth in 2014. Complex forces that affected global activity in 2014 are still shaping the outlook. These include medium and long-term trends, such as population aging and declining potential growth; global shocks, such as lower oil prices; and many country or region-specific factors, such as crisis legacies and exchange rate swings triggered by actual and expected changes in monetary policies. Overall global growth is projected to reach 3.5 percent and 3.8 percent in 2015 and 2016 respectively. Growth is projected to be stronger in 2015 relative to 2014 in advanced economies, but weaker in emerging markets, reflecting more subdued prospects for some large emerging market economies and oil exporters. Medium-term prospects have become less optimistic for advanced economies and especially for emerging markets, in which activity has been slowing since 2010. At the same time, the distribution of risks to global growth is now more balanced. A greater boost to demand from oil prices is an important upside risk, while on the downside, the most salient risks remain relevant viz. those related to geopolitical tensions, disruptive asset price shifts in financial markets, and in advanced economies, stagnation and low inflation. In this setting, raising actual and potential output continues to be a general policy priority. In many advanced economies, accommodative monetary policy remains essential to support economic activity and lift inflation expectations. There is also a strong case for increasing infrastructure investment in some economies and for implementing structural reforms to tackle legacies of the crisis and boost potential output. In many emerging market economies, macroeconomic policy space to support growth remains limited. But in some, lower oil prices will help reduce inflation and external vulnerabilities, thereby reducing pressure on central banks to raise policy interest rates. Structural reforms to raise productivity, with a varied agenda across countries, are of the essence to sustain potential output.

Growth in the United States was stronger than expected, averaging about 4 percent annualized in the last three quarters of 2014. Consumption - the main engine of growth - has benefitted from steady job creation and income growth, lower oil prices and improved consumer confidence. The unemployment rate declined to 5.5 percent in February, more than 1 percentage point below its level of a year ago. In Japan, after a weak second half of the year, growth in 2014 was close to zero, reflecting weak consumption and plummeting residential investment. In the euro area, activity was weaker than expected in the middle part of 2014 but showed signs of a pickup in the fourth quarter and in early 2015, with consumption supported by lower oil prices and higher net exports. Although activity was broadly in line with the forecast, investment growth in China declined in the second half of 2014, reflecting a correction in the real estate sector and high-frequency indicators point to some further slowdown. Growth in Latin America in the second half of 2014 was modest, reflecting weak activity in Brazil, lower than - expected growth in Mexico and weakening momentum in other economies in the region. Economic performance in Russia was a bit stronger than expected in the second half of 2014, but the increase in geopolitical tensions, declining confidence and the repercussions of the oil price decline point to a more severe weakening of the outlook in the Commonwealth of Independent States (CIS) as a whole at the start of the year.

An important global economic development is apparent reversal of the resource super-cycle that dominated the commodity markets in most part of first decade of 2000. Most notably price of oil fell from its peak of US\$133 per barrel in 2008 to its current level of below US\$ 70. The IMF predicts that the global oil prices will remain below US\$100 per barrel until at least upto 2020. This fall in oil and other commodity prices should provide boost to global growth as consumers will have more spending power and the aggregate demand should increase.

i) The world agriculture and food scenario:

The world cereal production in 2014–15 is estimated at 2550 million tonnes, with wheat at 729.50 million tonnes, coarse grains at 1326.3 million tonnes and rice at 494.20 million tonnes. These estimates represent a small increase of about 1 percent compared to 2013, much of which is accounted for by wheat production gains in Argentina, the CIS and the European Union (EU). The world cereal production in 2015–16 is projected at 2525 million tonnes.

ii) Commodity Prices:

The year saw substantial decrease in commodity prices. Broad-based commodity price declines occurred in the second half of 2014. Crude oil prices declined the most, down 55 percent to US \$47/barrel in early January 2015, from a high of US\$115/

ZUARI AGRO CHEMICALS LIMITED Adventz

barrel in late–June 2014, bringing an end to a four–year period of high and stable prices. Agricultural, metal, and precious metal prices weakened as well, down by 6, 8 and 9 percent, respectively, in 2014 Q4 from the previous quarter. Ample supplies, disappointing global growth prospects, and an appreciating U.S. Dollar have all weighed on prices. In oil markets, a sequence of (upward) supply and (downward) demand revisions, along with OPEC'S abandoning of supply management, have played a pivotal role in the price collapse.

iii) The Global Fertiliser Scenario:

World fertilizer demand in 2014 showed a modest increase. Fertilizer consumption was robust in East Asia, Latin America and Africa. Lower demand was seen in North America, Europe and West Asia, while remaining static in South Asia. Meanwhile, fertilizer supply flourished. Global production and trade reached record levels to meet world demand but also to replenish distribution pipelines. While domestic deliveries remained steady, the trade of fertilizer and raw materials registered a strong increase over 2013. A significant recovery in import demand was seen on phosphate rock and potash.

Total fertilizer nutrient sales in 2014, were estimated at 184 Metric Tonnes (MT) nutrients (N: 111.5 MT, P: 41.1 MT, K: 31.3 MT), growing 1.3% over 2013. World sales of primary nutrients were essentially driven by strong trade levels, which rose 12% to 54 MT nutrients. Home deliveries decreased 1%, to 186 MT nutrients, contributing 78% of total primary nutrient sales. In 2014, the combined capacity of ammonia, phosphoric acid and primary potash rose 2.7%, to 284 MT nutrients, compared with 277 MT in 2013.

On average, the fertilizer industry operated at 80% of installed capacity and at 94% of effective capacity. Nitrogen producers (ammonia and urea) operated at 95% of effective capacity. Phosphoric acid producers operated at 95% and potash producers at 93% of effective capacity.

iv) The India Picture:

The Indian economy in 2014–15 has emerged as one of the largest economies with a promising economic outlook on the back of controlled inflation, rise in domestic demand, increase in investments, decline in oil prices and reforms among others. It grew at 7.3% in 2014–15 due to improvement in the performance of both services as well as manufacturing sector. The Gross Value Added (GVA), a new concept introduced by the Central Statistics Office to measure the economic activity, rose by 7.2% in 2014–15 as compared to 6.6% in the previous fiscal. The manufacturing activity GVA rose by 7.2% during 2014–15 as against 5.3% in 2013–14. However, the agriculture sector grew by a meagre 0.2% as against 3.7% a year ago.

v) Food & Agriculture:

Deficit Monsoon of 2014 and unseasonal rains and hailstorms of February-March of 2015, which impacted rabi crop production significantly, took its toll on overall food-grain production in the country, declining the total estimated output during 2014-15 crop year by nearly 5.5%. The government estimate puts the figure of total food-grain production during 2014-15 crop year (July-June period) at 251.12 million tonnes (MT) which is lower by 13.92 MT than the last year's record food-grain production of 265.04 MT.

As per 3rd Advance Estimates for 2014-15, total production of rice is estimated at 102.54 MT which is lower by 4.11 MT than the last year's record production of 106.65 MT. Production of wheat estimated at 90.78 MT which is lower by 5.07 MT than the record production of 95.85 MT achieved during 2013-14. Total production of Coarse Cereals estimated at 40.42 MT is also lower by 2.87 MT than their production during 2013-14. Production of pulses estimated at 17.38 MT is lower by 1.87 MT than their production during the last year. With a decrease of 5.37 MT over the last year, total production of oilseeds in the country is estimated at 27.38 MT. Production of sugarcane is estimated at 356.56 MT which is higher by 4.42 MT as compared to last year. Total production of cotton estimated at 35.32 million bales (of 170 kgs each) is marginally lower than last year but higher by 2.85 million bales than the average production of last 5 years

vi) The Fertiliser Scenario in India:

As of now, the country has achieved 80% self–sufficiency in production capacity of urea. As a result, India could manage its substantial requirement of nitrogenous fertilizers through the indigenous industry. Similarly, 50% indigenous capacity has developed in respect of phosphatic fertilizers to meet domestic requirements. However, the raw–materials and intermediates for the same are largely imported. For potash, since there are no viable sources/reserves in the country, its entire requirement is met through imports.

The production of fertilizers during 2013–14 was 123.78 LMT of nitrogen and 37.14 LMT of phosphates. The production estimated for 2014–15 is 126.83 LMT of nitrogen and 40.17 LMT of phosphate, showing a growth rate of 2.46% in nitrogen and 8.16% in phosphate. Production for nitrogenous fertilizer and phosphatic fertilizer is expected to be less than the installed

capacity for the year 2014–15. However, taken together, the production of 'N' and 'P' during the year 2014–15 is expected to be more than the production during the corresponding period of last year. The domestic fertilizer industry has by and large attained the levels of capacity utilization comparable with others in the world. The capacity utilization during 2013–14 was 97.0% for nitrogen and 59.8% for phosphate. The capacity utilization during 2014–15 is expected to be 95.66% for nitrogen and 56.90% for phosphate. Within this gross capacity utilization, the capacity utilization of the urea plants was 109.5% in 2013–14 and 111.4% in 2014–15 (Estimated). For phosphatic fertilizers, the actual production capacity utilization has been influenced apart from the constraints in availability of raw materials/ intermediates which are substantially imported by the demand trends. Imports continue to play an important role in overall availability. For 2014-15, in case of Urea, DAP, NP/NPK complexes and MOP imports counted for approximately 25%, 53%, 4% and 100% respectively.

vii) Policy Initiatives:

For the year 2015–16, Government of India has made a provision of $\ref{total total$

viii) Internal Control Systems and their Adequacy:

The company has adequate systems of internal control in place, which is commensurate with its size and the nature of its operations. These are designed to provide reasonable assurance with respect to maintaining reliable financial and operational information, complying with applicable statutes, executing transactions with proper authorisation coupled with ensuring compliance of corporate policies through documented Standard Operating Procedure (SOP) and Limits Of Financial Authority Manual (LOAM). These documents are reviewed and updated on an ongoing basis to improve the internal control systems and operational efficiency. The company uses a state–of–the–art ERP (SAP) system to record data for accounting and managing information with adequate security procedure and controls.

The Company, through its own internal audit department supported by an external audit firm, carried out periodic audits based on the plan approved by the audit committee and brought out any deviations to internal control procedures. The observations arising out of audit are periodically reviewed and compliance ensured. The summary of the internal audit observations and status of implementation are submitted to the audit committee. The status of implementation of the recommendations is reviewed by the audit committee on a regular basis.

ix) Enterprise Risk Management (ERM):

The Risk Management Committee of the Board has approved a Risk Management Policy which has been formulated in accordance with the provisions of the Companies Act, 2013 and Clause 49 of the Listing Agreement.

Our ERM framework encompasses practices relating to identification, assessment, monitoring and mitigation of strategic, operational, financial and compliance related risks. The coverage includes both internal and external factors. The risks identified are prioritised based on their potential impact and likelihood of occurrence. Risk register and internal audit findings also provide input for risk identification and assessment. The prioritised risks along with the mitigation plan are discussed with the Corporate Management Committee and Risk Management Committee on periodic basis.

The Company has, during the year internally conducted the Risk Assessment exercise for reviewing the existing processes of identifying, assessing and prioritizing risks. Mitigation plans have been defined for the prioritised risks and same are being reviewed for adherence periodically.

The Risk Management Committee shall periodically review the risks and report to the Board of Directors from time to time.

x) Material development in human resources:

To consolidate and scale up Agri Business, operational integration of Zuari Agro Chemicals Limited (ZACL), Paradeep Phosphates Limited (PPL) and smaller entities within the Agri space was taken up. Some of the desired outcomes envisaged include better operational efficiency across all functions, synergistic functioning amongst the teams, benchmarking internal best practices across functions, a larger force to reckon with within the Sector, consequential cost saving and better outcomes for all stake holders.

ZUARI AGRO CHEMICALS LIMITED adventz

Integration has brought about a lot of opportunities for employees. Larger roles with enhanced responsibility were made available to employees in the integrated teams. These roles were manned based on current performance, competency assessment and potential for growth. Management employees underwent Development Centres and as an outcome individual development plans were generated for each one of them. These development needs will be taken up and fulfilled through specifically designed training programs. These and other development measures will ensure that employees perform better on their jobs and have clear career paths planned out. It will also ensure that the organization has a clear succession plan for all critical roles and there shall be retention of key talent at all levels.

Professionals and graduates from reputed institutions have also been selected to meet business requirements.

xi) Marketing:

The Company's marketing activities are focused in the States of Goa, Karnataka, Maharashtra, Andhra Pradesh, parts of Kerala and Madhya Pradesh. The Company consolidated its operations in Uttar Pradesh, Punjab and Haryana during the fiscal year.

South–west monsoon entered Kerala on 07–June 2014, one week behind its scheduled arrival date. During June, rainfall was only 58% of the normal, making it the second driest June in history. Previous dry June was in 2009 when the rains were only 54% of the normal. The dry spell continued during July also and rains were only 90% of the normal. Rainfall during these two months is very critical for Indian agriculture. Till July end, area sown under different crops was only 706 Lac hectares against normal area of 1,055 Lac hectares during Kharif. Cumulative rainfall during South–west monsoon was 88% of normal, which is the lowest in last 4 years. By end of September, water storage in 85 major reservoirs in the country was 91% of previous years. This adversely impacted Rabi prospects.

Cumulative rainfall during South—west monsoon, in the State of Maharashtra was normal, barring Marathwada which received 58% rainfall. Water level in Jayakwadi reservoir was 45% of live storage capacity, while other reservoirs had water levels between 78–100%.

The State of Karnataka received normal rainfall during south—west monsoon season. Major reservoirs were full except Narayanpur and Tungabhadra. Rainfall in the states of Andhra Pradesh and Telangana was deficient ranging between 66–77% of normal. Water levels in major reservoirs like Somashila and Nagarjuna Sagar ranged between 55 to 74% of their live storage capacity.

Rains in the western parts of Madhya Pradesh were normal, while it was deficient in eastern parts. Overall cropped area was normal. Water level in Indira Sagar was 93% of the storage capacity.

The Company's North India markets of Uttar Pradesh, Punjab and Haryana suffered due to deficient rains during whole of the year. There were untimely rains during February and March, 2015 in Uttar Pradesh, Punjab, Haryana and Maharashtra causing extensive damage to the standing crops that were ready for harvest.

The Company's new initiative on retail "Jaikisaan Junction" is gaining momentum. During the year, 24 Jaikisaan Junctions were in operation, extending technical services to farmers, besides making the right products available to them.

During the FY 2014–15, the total sales volume of fertilizers was 15,76,153 MT with an increase of 11% over the previous year sale of 14,25,441 MT. The sale of traded fertilizers grew by 5% to 5,71,188 MT. The sale of imported DAP declined by 19% to 2,21,940 MT. The sale of MOP grew by 76% over last year to 3,36,430 MT. The industry continued to carry unsold stocks of previous year.

Total sales of the indigenous fertilizers was at 10,04,965 MT. While the sales of phosphatic fertilizers improved over last year, urea sales came down due to product availability constraints. The company's agri inputs sale was ₹ 210.93 crore, against ₹ 159.69 crore of previous year. The total sale of specialty fertilizers improved by 22% to 13,753 MT against 11,292 MT last year.

 This space has been intentionally left blank ————————————————————————————————————

ANNEXURE 'E' TO THE DIRECTORS' REPORT

FORM NO. MGT-9

EXTRACT OF ANNUAL RETURN

as on the financial year ended on 31st March, 2015 [Pursuant to Section 92(3) of the Companies Act, 2013 and rule 12(1) of the Companies (Management and Administration) Rules, 2014]

I. REGISTRATION AND OTHER DETAILS:

i) CIN: L65910GA2009PLC006177

ii) Registration Date: 10th September, 2009

iii) Name of the Company: Zuari Agro Chemicals Limited

iv) Category / Sub-Category of the Company: Company Limited by Shares

v) Address of the Registered office and contact details: Jai Kisaan Bhawan, Zuarinagar, Goa, 403726

Tel No.: 0832-2592509

Email: investor.relations@adventz.com

Website: www.zuari.in

vi) Whether listed company: Yes

vii) Name, Address and Contact details of Registrar and Transfer Agent, if any

Link Intime India Pvt. Ltd,

C-13, Pannalal Silk Mills Compound,

L.B.S. Marg, Bhandup (W), Mumbai - 400078.

Tel: 022-25946970 Fax: 022-25946969

Email: rnt.helpdesk@linkintime.co.in Website: www.linkintime.co.in

II. PRINCIPAL BUSINESS ACTIVITIES OF THE COMPANY

All the business activities contributing $10\ \%$ or more of the total turnover of the company shall be stated:—

SI. No.	Name and Description of main products / services	NIC Code of the product / service	% to total turnover of the company
1	Fertilizers	20122	100

III. PARTICULARS OF HOLDING, SUBSIDIARY AND ASSOCIATE COMPANIES

SI. No.	Name and Address of the Company	CIN / GLN	Holding / Subsidiary / Associate	% of Shares held	Applicable Section
1	Zuari Agri Sciences Limited (formerly known as Zuari Seeds Limited), Jai Kisaan Bhawan, Zuarinagar, Goa – 403726	U01122GA1995PLC001751	Subsidiary	100	2(87)
2	Zuari Fertilisers and Chemicals Limited Jai Kisaan Bhawan, Zuarinagar, Goa – 403726	U24120GA2009PLC006158	Subsidiary	100	2(87)
3	Zuari Maroc Phosphates Private Limited (formerly known as Zuari Maroc Phosphate Limited) 5th Floor, Orissa State Handloom Weavers' Co-Operative Building, Pandit J.N Marg, Bhubaneswar, Orissa, 751001	U241240R2002PTC017414	Joint Venture	50	2(6)

SI. No.	Name and Address of the Company	CIN / GLN	Holding / Subsidiary / Associate	% of Shares held	Applicable Section
4	Zuari Rotem Speciality Fertilizers Limited, Jai Kisaan Bhawan, Zuarinagar, Goa – 403726	U01409GA2007PLC005489	Joint Venture	50	2(6)
5	MCA Phosphates Pte. Limited, 112 Robinson Road # 05-01 Singapore 068902	N.A.	Associate	30	2(6)
6	Paradeep Phosphates Limited* 5th Floor, Orissa State Handloom Weavers' Co-Operative Building, Pandit J. N. Marg, Bhubaneswar, Orissa, 751001	U241290R1981PLC001020	Associate	40	2(6)

^{*} Percentage of shares held indirectly by the Company

IV. SHARE HOLDING PATTERN (Equity Share Capital Breakup as percentage of Total Equity)

i) Category-wise Share Holding

			No. of Shar	es held at th	e beginning	of the year	No. of Shares held at the end of the year				% Change
		Category of Shareholders	Demat	Physical	Total	% of Total Shares	Demat	Physical	Total	% of Total Shares	during the year
A	Pro	moter									
	1	Indian									
		a) Individual/ HUF	181027	-	181027	0.43	181027	-	181027	0.43	0.00
		b) Central Govt	-	-	-	-	-	-	-	-	-
		c) State Govt(s)	-	1	-	-	ı	1	-	ı	1
		d) Bodies Corporate	23202465	_	23202465	55.17	23232465	_	23232465	55.24	0.07
		e) Banks / Fl	-	1	-	-	ı	1	-	ı	1
		f) Any other	-	_	-	-	-	_	-	-	-
		Sub-total (A) (1)	23383492	-	23383492	55.60	23413492	-	23413492	55.67	0.07
	2	Foreign									
		a) NRIs — Individuals	-	-	-	-	-	-	-	-	1
		b) Other – Individuals	-	ı	-	_	ı	ı	-	ı	1
		c) Bodies Corporate	7491750	ı	7491750	17.81	7491750	ı	7491750	17.81	0.00
		d) Banks / Fl	-	ı	-	-	ı	ı	-	ı	1
		e) Any Other	_	ı	-	-	ı	ı	-	ı	-
		Sub-total (A) (2)	7491750	ı	7491750	17.81	7491750	ı	7491750	17.81	0.00
		al shareholding of Promoter = (A)(1) + (A)(2)	30875242	-	30875242	73.41	30905242	-	30905242	73.48	0.07
В	Pub	olic Shareholding									
	1	Institutions									
		a) Mutual Funds	3544814	100	3544914	8.43	3959214	100	3959314	9.41	0.98
		b) Banks / FI	675	3965	4640	0.01	830	3965	4795	0.01	0.00
		c) Central Govt	-	-	-	_	-	-	-	_	_
		d) State Govt(s)	_	_	_	-	_	_	_	_	_

		No. of Shar	es held at th	e beginning	of the year	No. of Shares held at the end of the year				% Change
	Category of Shareholders	Demat	Physical	Total	% of Total Shares	Demat	Physical	Total	% of Total Shares	during the year
	e) Venture Capital Funds	-	ı	ı	_	_	-	_	_	_
	f) Insurance Companies	2433144	200	2433344	5.79	2281243	150	2281393	5.42	(0.37)
	g) FIIs	1234390	400	1234790	2.94	1198346	400	1198746	2.85	(0.09)
	h) Foreign Venture Capital Funds	-	-	-	-	-	-	_	_	_
	i) Others (specify)	-	-	-	_	-	-	-	_	-
	Foreign Bank	217	-	217	_	217	-	217	_	0.00
	Sub-total (B)(1)	7213240	4665	7217905	17.16	7439850	4615	7444465	17.70	0.54
2	Non–Institutions									
	a) Bodies Corporate	1097766	16935	1114701	2.65	910279	16851	927130	2.20	(0.45)
	i) Indian	-	-	-	_	-	-	_	_	_
	ii) Overseas	-	-	-	_	-	-	_	-	_
	b) Individuals									
	i) Individual shareholders holding nominal share capital upto ₹ 1 lakh	2068553	367608	2436161	5.79	2106050	349910	2455960	5.84	0.05
	ii) Individual shareholders holding nominal share capital in excess of ₹ 1 lakh	323576	15190	338766	0.81	245311	15190	260501	0.62	(0.19)
	c) Others (specify)									
	i) Clearing Members	32299	-	32299	0.08	20618	-	20618	0.05	(0.03)
	ii) Non Resident Indians	37280	2837	40117	0.10	39860	2837	42697	0.10	0.00
	iii) Overseas Bodies Corporate	-	450	450	_	-	450	450	_	0.00
	iv) Trusts	2365	-	2365	0.01	943	-	943	0.01	0.00
	Sub-total (B)(2)	3561839	403020	3964859	9.43	3323061	385238	3708299	8.82	(0.61)
	Il Public Shareholding =(B)(1) + (B)(2)	10775079	407685	11182764	26.59	10762911	389853	11152764	26.52	(0.07)
TOT	AL (A) + (B)	41650321	407685	42058006	100	41668153	389853	42058006	100	0.00
	C. Shares held by Custodian for GDRs & ADRs	_	-	_	_	_	_	_	_	0.00
and To	tal (A+B+C)	41650321	407685	42058006	100	41668153	389853	42058006	100	0.00

ii) Shareholding of Promoters

			Shareholding at the beginning of the year			Share holding at the end of the year			
SI No.	Shareholder's Name	No. of Shares	% of total Shares of the company	%of Shares Pledged / encumbered to total shares	No. of Shares	% of total Shares of the company	%of Shares Pledged / encumbered to total shares	share holding during the year	
1	Globalware Trading & Holdings Limited	7012000	16.67	-	7012000	16.67	-	0.00	
2	Texmaco Infrastructure & Holdings Limited	3000125	7.13	-	3000125	7.13	-	0.00	
3	Adventz Investments & Holdings Limited*	1236852	2.94	-	_	_	-	(2.94)	

ZUARI AGRO CHEMICALS LIMITED **adventz**

		Shareholding at the beginning of the year			Share	% change in		
SI No.	Shareholder's Name	No. of Shares	% of total Shares of the company	%of Shares Pledged / encumbered to total shares	No. of Shares	% of total Shares of the company	%of Shares Pledged / encumbered to total shares	share holding during the year
4	Coltrane Corporation Limited	479750	1.14	-	479750	1.14	-	0.00
5	Jeewan Jyoti Medical Society	138550	0.33	-	138550	0.33	-	0.00
6	Adventz Finance Private Limited*	85789	0.20	-	1322641	3.14	-	2.94
7	Duke Commerce Limited	81000	0.19	-	111000	0.26	-	0.07
8	Saroj Kumar Poddar	79406	0.19	-	79406	0.19	-	0.00
9	Adventz Securities Enterprises Limited	98804	0.23	-	98804	0.23	-	0.00
10	Adventz Investment Co. Pvt. Ltd.	15000	0.04	-	15000	0.04	-	0.00
11	Ricon Commerce Limited	8100	0.02	-	8100	0.02	-	0.00
12	Jyotsna Poddar	71621	0.17	-	71621	0.17	-	0.00
13	New Eros Tradecom Limited	1196767	2.85	1196767	1196767	2.85	-	0.00
14	SIL Investments Limited	3208000	7.63	2850000	3208000	7.63	1575000	0.00
15	Pilani Investment & Industries Corporation Limited	434000	1.03	-	434000	1.03	-	0.00
16	RTM Investment & Trading Co. Limited	110768	0.26	-	110768	0.26	-	0.00
17	SCM Investment & Trading Co. Limited	35000	0.08	-	35000	0.08	-	0.00
18	Ronson Traders Limited	63200	0.15	-	63200	0.15	-	0.00
19	Sarla Devi Birla	30000	0.07	-	30000	0.07	-	0.00
20	Zuari Global Limited	8411601	20.00	-	8411601	20.00	-	0.00
21	Zuari Management Services Limited	5078909	12.08	-	5078909	12.08	-	0.00
TO:	TAL	30875242	73.40	4046767	30905242	73.47	1575000	0.07

^{*} Acquried by way of merger, pursuant to the scheme of Arrangement for Amalgamation of Adventz Investments & Holdings Limited and Adventz Securities Trading Private Limited with Adventz Finance Private Limited by High Court at Calcutta vide Order dated 2nd June, 2014.

iii) Change in Promoters' Shareholding (please specify, if there is no change)

SI.	Particulars	1	he beginning of the ear	Cumulative Shareholding during the year		
No.		No. of shares	% of total shares of the company	No. of shares	% of total shares of the company	
1	Duke Commerce Limited					
	At the beginning of the year	81000	0.19	=	-	
	20th March, 2015	30000	0.07	111000	0.26	
	At the End of the year	-	ı	111000	0.26	

iv) Shareholding Pattern of top ten Shareholders (other than Directors, Promoters and Holders of GDRs and ADRs):

SI.	Name of the Shareholder		ding at the g of the year	Cumulative shareholding during the year		
No.		No. of shares	% of total shares of the company	No. of shares	% of total shares of the company	
1	Kotak Emerging Equity Scheme					
	At the beginning of the year	81074	0.19	-	-	
	18th April, 2014	(12046)	0.03	69028	0.16	
	10th October, 2014	2860	0.01	71888	0.17	
	17th October, 2014	64500	0.15	136388	0.32	
	24th October, 2014	12712	0.03	149100	0.35	
	31st Octover, 2014	3963	0.01	153063	0.36	
	07th November, 2014	3196	0.01	156259	0.37	
	14th November, 2014	25346	0.06	181605	0.43	
	21st November, 2014	15671	0.04	197276	0.47	
	28th November, 2014	44904	0.11	242180	0.58	
	05th December, 2014	19412	0.05	261592	0.62	
	12th December, 2014	26736	0.06	288328	0.69	
	19th December, 2014	16139	0.04	304467	0.73	
	31st December, 2014	5477	0.01	309944	0.74	
	02nd January, 2015	5458	0.01	315402	0.75	
	09th January, 2015	41369	0.10	356771	0.85	
	16th January, 2015	6703	0.02	363474	0.87	
	30th January, 2015	15000	0.04	378474	0.91	
	06th February, 2015	9412	0.02	387886	0.93	
	13th February, 2015	8180	0.02	396066	0.95	
	20th February, 2015	4555	0.01	400621	0.96	
	27th February, 2015	10138	0.02	410759	0.98	
	06th March, 2015	10974	0.03	421733	1.01	
	13th March, 2015	676	0.00	422409	1.01	
	20th March, 2015	2146	0.01	424555	1.02	
	31st March, 2015	6794	0.02	431349	1.04	
	At the end of the year (or on the date of sepa	ration, if separated	during the year)	431349	1.04	
2	Deutsche Securities Mauritius Limited					
	At the beginning of the year	899027	2.14	-	-	
	At the end of the year (or on the date of sepa	ration, if separated	during the year)	899027	2.14	
3	DSP Blackrock Micro Cap Fund					
	At the beginning of the year	293496	0.70	_	_	
	25th April, 2014	(231676)	(0.55)	61820	0.15	
	2nd May, 2014	(5628)	(0.02)	56192	0.13	
	9th May, 2014	(6201)	(0.01)	49991	0.12	



SI.	Name of the Shareholder		ding at the of the year	Cumulative shareholding during the year		
No.	Name of the Shareholder	No. of shares	% of total shares of the company	No. of shares	% of total shares of the company	
	16th May, 2014	(49991)	(0.12)	0	0	
	At the end of the year (or on the date of sepa	ration, if separated	during the year)	0	0	
4	DSP Blackrock Small and Mid Cap Fund					
	At the beginning of the year	670768	1.59	-	-	
	4th April, 2014	(79268)	(0.19)	591500	1.40	
	2nd May, 2014	(14972)	(0.03)	576528	1.37	
	9th May, 2014	(4454)	(0.01)	572074	1.36	
	16th May, 2014	(572074)	(1.36)	0	0.00	
	At the end of the year (or on the date of sepa	aration, if separated	during the year)	0	0	
5	DSP Blackrock Tax Saver Fund					
	At the beginning of the year	204289	0.49	-	-	
	30th June, 2014	(38441)	(0.09)	165848	0.40	
	31st October, 2014	59997	0.14	225845	0.54	
	27th February, 2015	(2374)	(0.01)	223471	0.53	
	20th March, 2015	(28947)	(0.07)	194524	0.46	
	At the end of the year (or on the date of sepa	ration, if separated	during the year)	194524	0.46	
6	Earthstone Holding (Two) Limited					
	At the beginning of the year	0	0	-	-	
	13th March, 2015	198225	0.47	198225	0.47	
	At the end of the year (or on the date of sepa	ration, if separated	during the year)	198225	0.47	
7	General Insurance Corporation Of India					
	At the beginning of the year	565972	1.35	-	-	
	At the end of the year (or on the date of sepa	ration, if separated	during the year)	565972	1.35	
8	ICICI Prudential Value Fund Series-2					
	At the beginning of the year	695594	1.65	-	-	
	02nd May, 2014	26326	0.07	721920	1.72	
	09th May, 2014	25000	0.06	746920	1.78	
	16th May, 2014	30000	0.07	776920	1.85	
	11th July, 2014	15469	0.03	792389	1.88	
	18th July, 2014	16111	0.04	808500	1.92	
	25th July, 2014	6492	0.02	814992	1.94	
	01st August, 2014	19900	0.05	834892	1.99	
	08th August, 2014	5509	0.01	840401	2.00	
	At the end of the year (or on the date of sepa	ration, if separated	during the year)	840401	2.00	
9	Kotak Midcap					
	At the beginning of the year	238221	0.57	_	_	

SI.	Name of the Shareholder		ding at the of the year	Cumulative shareholding during the year		
No.	Name of the Shareholder	No. of shares	% of total shares of the company	No. of shares	% of total shares of the company	
	11th April, 2014	(1492)	(0.00)	236729	0.57	
	18th April, 2014	(20)	(0.00)	236709	0.57	
	25th April, 2014	(556)	(0.00)	236153	0.57	
	09th May, 2014	(31525)	(0.08)	204628	0.49	
	16th May, 2014	(10099)	(0.02)	194529	0.47	
	25th May, 2014	(1348)	(0.00)	193181	0.47	
	15th August, 2014	(3567)	(0.01)	189614	0.46	
	At the end of the year (or on the date of sepa	ration, if separated	during the year)	189614	0.46	
10	Life Insurance Corporation of India					
	At the beginning of the year	1350526	3.21	-	-	
	At the end of the year (or on the date of sepa	aration , if separate	d during the year	1350526	3.21	
11	Reliance Capital Trustee Co Ltd. A/C-Reliance Regular Savings Fund -Equity Option					
	At the beginning of the year	1200000	2.85	-	-	
	At the end of the year (or on the date of sepa	ration, if separated	during the year)	1200000	2.85	
12	SICGIL India Limited					
	At the beginning of the year	336700	0.80	-	-	
	O4th April, 2014	500	0.00	337200	0.80	
	31st October, 2014	(60639)	(0.14)	276561	0.66	
	07th November, 2014	(72561)	(0.17)	204000	0.49	
	14th Novermber, 2014	(54000)	(0.13)	150000	0.36	
	At the end of the year (or on the date of sepa	ration, if separated	during the year)	150000	0.36	
13	New India Assurance Company Limited					
	At the beginning of the year	446010	1.06	-	-	
	18th July, 2014	(10487)	(0.02)	435523	1.04	
	25th July, 2014	(27945)	(0.07)	407578	0.97	
	01st August, 2014	(30028)	(0.07)	377550	0.90	
	08th August, 2014	(2323)	(0.01)	375227	0.89	
	15th August, 2014	(21157)	(0.05)	354070	0.84	
	22nd August, 2014	(10309)	(0.02)	343761	0.82	
	29th August, 2014	(14066)	(0.03)	329695	0.79	
	At the end of the year (or on the date of sepa	ration, if separated	during the year)	329695	0.79	

v) Shareholding of Directors and Key Managerial Personnel:

SI.	Particulars ·		olding at the g of the year	Cumulative Shareholding during the year		
No.		No. of shares	% of total shares of the company	No. of shares	% of total shares of the company	
Dire	ctors	,				
1	Saroj Kumar Poddar					
	At the beginning of the year	79406	0.19	-	-	
	At the End of the year	-	-	79406	0.19	
2	Marco Wadia					
	At the beginning of the year	2811	0.007	-	-	
	At the End of the year	-	-	2811	0.007	
Key	Managerial Personnel	,				
1	R. Y. Patil					
	At the beginning of the year	51	=	-	-	
	At the End of the year	-	=	51	-	

V INDEBTEDNESS

Indebtedness of the Company including interest outstanding/accrued but not due for payment

₹ in lacs

	Particulars	Secured Loans excluding deposits	Unsecured Loans	Deposits	Total Indebtedness
Inde	btedness at the beginning of the financial year				
i	Principal Amount	2,41,376.76	20,000.00	=	2,61,376.76
ii	Interest due but not paid	=	=	=	-
iii	Interest accrued but not due	184.01	=	=	184.01
Tota	l (i+ii+iii)	2,41,560.77	20,000.00	=	2,61,560.77
Cha	nge in Indebtedness during the financial year				
	Addition	3,52,750.00	1,50,000.00	=	5,02,750.00
	Reduction	3,91,109.75	1,35,000.00	=	5,26,109.75
Net	Change	(38,359.75)	15,000.00	-	(23,359.75)
Inde	btedness at the end of the financial year				
i	Principal Amount	2,03,201.02	35,000.00	=	2,38,201.02
ii	Interest due but not paid	-	=	=	-
iii	Interest accrued but not due	519.24	195.46	=	714.70
Tota	l (i+ii+iii)	2,03,720.26	35,195.46	-	2,38,915.72

VI REMUNERATION TO DIRECTORS AND KEY MANAGERIAL PERSONNEL

A. Remuneration to Managing Director, Whole-time Directors and/or Manager:

Amount in ₹

SI.No.	Particulars of Remuneration	Names of the Direct	Names of the Directors / Designation			
		N. Suresh Krishnan Managing Director	Akshay Poddar Executive Director*			
1	Gross salary					
	(a) Salary as per provisions contained in section 17(1) of the Income–tax Act, 1961	1,65,60,000	30,14,516	1,95,74,516		
	(b) Value of perquisites u/s 17(2) Income–tax Act, 1961	10,99,575	1,18,114	12,17,689		
	(c) Profits in lieu of salary under section 17(3) Income–tax Act, 1961	Т	-	-		
2	Stock Option	-	_	-		
3	Sweat Equity	=	-	-		
4	Commission					
	– as % of profit	-	-	-		
5	– others, specify Contribution to Provident fund, Superannuation fund	19,56,150	2,06,710	21,62,860		
	Total (A)	1,96,15,725	33,39,340	2,29,55,065		
	Ceiling as per the Act	Refer Note 1				

^{*} upto 20th December, 2014

Note

1. No ceiling is applicable, since the managing director is a professional covered under clarification no.F.No.14/22/2012–CL–VII dated 16th August, 2012 and circular No. 7/2015 dated 10th April, 2015 issued by Ministery of Corporate Affairs (MCA).

B. Remuneration to other Directors

Amount in ₹

SI.No.	Particulars of Remuneration		Name of	Directors		
1	Independent Directors	Mr. Marco Wadia	Mr. J. N. Godbole	Mr. Arun Duggal	Mr. Gopal Pillai	Total Amount
	Fee for attending board committee meetingsCommissionOthers, please specify	4,55,000 - -	4,20,000 - -	1,40,000 - -	1,35,000 - -	11,50,000 - -
	Total (1)	4,55,000	4,20,000	1,40,000	1,35,000	11,50,000
2	Other Non-Executive Directors	Saroj Poddar				
	 Fee for attending board committee meetings Commission Others, please specify 	1,85,000 - -	1 1 1	1 1 1		1,85,000 - -
	Total (2)	1,85,000	-	-	_	1,85,000
	Total (B) = (1 + 2)					
	Total Managerial Remuneration					2,29,55,065
	Overall Ceiling as per the Act Refer Note No. 1					

Note:

No ceiling is applicable, since the managing director is a professional covered under clarification no.F.No.14/22/2012-CL-VII
dated 16th August, 2012 and circular No. 7/2015 dated 10th April, 2015 issued by Ministery of Corporate Affairs (MCA).



C. REMUNERATION TO KEY MANAGERIAL PERSONNEL OTHER THAN MD/MANAGER/WTD

Amount in ₹

SI.	Positive have of Parameters	Key Manage	rial Personnel	Tabel
No.	Particulars of Remuneration	Company Secretary	CFO	Total
		R. Y. Patil	V. Seshadri	
1	Gross salary			
	(a) Salary as per provisions contained in section 17(1) of the Income-tax Act, 1961	33,74,300	67,19,552	1,00,93,852
	(b) Value of perquisites u/s 17(2) Income-tax Act, 1961	4,24,014	2,87,800	7,11,814
	(c) Profits in lieu of salary under section 17(3) Income–tax Act, 1961	-	=	-
2	Stock Option	-	-	-
3	Sweat Equity	-	-	=
4	Commission			
	– as % of profit	-	-	-
	- others, specify	-	-	-
5	Others, please specify Contribution to Provident fund, Superannuation fund, and gratuity permium under group gratuity policy	4,56,840	5,83,200	10,40,040
	Total	42,55,154	75,90,552	1,18,45,706

VII. PENALTIES/PUNISHMENT/COMPOUNDING OF OFFENCES:

	Туре	Section of the Companies Act	Brief Description	Details of Penalty / Punishment / Compounding fees imposed	"Authority [RD/NCLT/ COURT]"	Appeal made, if any (give Details)
а	Company					
	Penalty					
	Punishment		NIL			
	Compounding					
b	Directors					
	Penalty					
	Punishment		NIL			
	Compounding					
С	Other Officers in Default					
	Penalty					
	Punishment			NIL		
	Compounding					

ANNEXURE 'F' TO THE DIRECTORS' REPORT

SECRETARIAL AUDIT REPORT

FOR THE FINANCIAL YEAR ENDED 31st MARCH, 2015

[Pursuant to section 204 (1) of the Companies Act, 2013 and Rule No.9 of The Companies (Appointment and Remuneration of Managerial Personnel Rules, 2014]

To.

The Members.

Zuari Agro Chemicals Limited

Jai Kisaan Bhawan, Zuarinagar, Goa 403726

I have conducted the secretarial audit of the compliance of applicable statutory provisions and the adherence to good corporate practices by Zuari Agro Chemicals Limited (hereinafter called the 'Company'). Secretarial Audit was conducted in a manner that provided me a reasonable basis for evaluating the corporate conducts/statutory compliances and expressing my opinion thereon.

Based on my verification of the Company's books, papers, minute books, forms and returns filed and other records maintained by the company and also the information provided by the Company, its officers, agents and authorized representatives during the conduct of secretarial audit, I hereby report that in my opinion, the company has, during the audit period covering the financial year ended 31st March, 2015 (hereinafter referred to as the "Audit Period") complied with the statutory provisions listed hereunder and also that the Company has proper Board–processes and compliance–mechanism in place to the extent, in the manner and subject to the reporting made hereinafter:

I have examined the books, papers, minute books, forms and returns filed and other records maintained by the Company for the financial year ended on 31st March, 2015 according to the provisions of:

- i) The Companies Act, 2013 (the Act) and the rules made there under;
- ii) The Securities Contracts (Regulation) Act, 1956 and the rules made there under;
- iii) The Depositories Act, 1996 and the Regulations and Bye-laws framed there under;
- iv) Foreign Exchange Management Act, 1999 and the rules and regulations made there under to the extent of Foreign Direct Investment and Overseas Direct Investment (provisions of external commercial borrowing not applicable to the Company during the Audit Period);
- v) The following Regulations and Guidelines prescribed under the Securities and Exchange Board of India Act, 1992 ('SEBI Act'):
 - a) The Securities and Exchange Board of India (Substantial Acquisition of Shares and Takeovers) Regulations, 2011;
 - b) The Securities and Exchange Board of India (Prohibition of Insider Trading) Regulations, 1992;
 - c) The Securities and Exchange Board of India (Issue of Capital and Disclosure Requirements) Regulations, 2009;
 - d) The Securities and Exchange Board of India (Employee Stock Option Scheme and Employee Stock Purchase Scheme) Guidelines, 1999 (Not applicable to the Company during the audit period);
 - e) The Securities and Exchange Board of India (Issue and Listing of Debt Securities) Regulations, 2008 (Not applicable to the Company during the audit period);
 - f) The Securities and Exchange Board of India (Registrars to an Issue and Share Transfer Agents) Regulations, 1993 regarding the Companies Act and dealing with client;
 - g) The Securities and Exchange Board of India (Delisting of Equity Shares) Regulations, 2009 (Not applicable to the Company during the audit period); and
 - h) The Securities and Exchange Board of India (Buyback of Securities) Regulations, 1998 (Not applicable to the Company during the audit period).

- vi) The following laws and Regulations applicable specifically to the Company viz.
 - a) Essential Commodities Act, 1955;
 - b) Seeds Act, 1966, Seeds Rules, 1968 and Seeds (Control) Order, 1983;
 - Insecticide Act, 1968, Insecticides Rules, 1971 and Insecticides (Price, Stock Display and Submission of Reports)
 Order, 1986;
 - d) Fertiliser (Control) Order, 1985 and Fertilizer (Movement Control) Order, 1973;
 - e) Explosives Act, 1884; and
 - f) Static and Mobile Pressure Vessels (Unfired) Rules, 1981.
- vii) I have also examined compliance with the applicable clauses of the following:
 - Secretarial Standards issued by The Institute of Company Secretaries of India (During the Audit Period, not notified under the Act and hence not applicable).
 - ii. The Listing Agreements entered into by the Company with Stock Exchanges.

During the period under review, the Company has generally complied with the provisions of the Act, Rules, Regulations, Guidelines, Standards, etc. mentioned above. It is observed that, upon the acquisition of 16.43% equity shares of Mangalore Chemicals and Fertilisers Limited during the period April to July, 2013, Competition Commission of India has passed an Order u/s 43 of the Competition Act, 2002 during the Audit Period, imposing penalty on the Company and its wholly owned subsidiary, Zuari Fertilisers and Chemicals Limited for failure to give notice u/s 6 (2) of the Competition Act.

I further report that -

The Board of Directors of the Company is duly constituted with proper balance of Executive Directors, Non–Executive Directors and Independent Directors as prescribed. The changes in the composition of the Board of Directors that took place during the period under review were carried out in compliance with the provisions of the Act.

Adequate notice is given to all directors to schedule the Board Meetings, agenda and detailed notes on agenda were sent at least seven days in advance, and a system exists for seeking and obtaining further information and clarifications on the agenda items before the meeting and for meaningful participation at the meeting.

Majority decision is carried through while the dissenting members' views are captured and/or recorded as part of the minutes during the audit period.

I further report that there are adequate systems and processes in the company commensurate with the size and operations of the company to monitor and ensure compliance with applicable laws, rules, regulations and guidelines.

I further report that during the audit period the company has passed a Special Resolution to issue and allot equity shares for an amount upto $\ref{thm:prop}$ 400 crores through private placement and / or preferential allotment and / or qualified institutional placement and / or any other permitted modes.

Place : Panaji, Goa Date : 14th May. 2015 Shivaram Bhat Practicing Company Secretary ACS No. 10454 & CP No. 7853

This Report is to be read with our letter of even date which is annexed as Annexure - a and Forms an integral part of this report.

'Annexure - a' (My report of even date is to be read along with this Annexure)

- 1. Maintenance of Secretarial record is the responsibility of the management of the company. My responsibility is to express an opinion on these secretarial records based on my audit.
- 2. I have followed the audit practices and processes as were appropriate to obtain reasonable assurance about the correctness of the contents of the Secretarial records. The verification was done on test basis to ensure that correct facts are reflected in secretarial records. I believe that the processes and practices I followed provide a reasonable basis for my opinion.
- 3. I have not verified the correctness and appropriateness of financial records and Books of Accounts of the company.
- 4. Where ever required, I have obtained the Management representation about the compliance of laws, rules and regulations and happening of events etc.
- 5. The compliance of the provisions of Corporate and other applicable laws, rules, regulations, standards is the responsibility of management. My examination was limited to the verification of procedures on test basis.
- 6. The secretarial Audit report is neither an assurance as to the future viability of the company nor of the efficacy or effectiveness with which the management has conducted the affairs of the company.

Place : Panaji, Goa Date : 14th May, 2015 Shivaram Bhat Practicing Company Secretary ACS No. 10454 & CP No. 7853

ANNEXURE 'G' TO THE DIRECTORS' REPORT

Form No. AOC - 2

(Pursuant to clause (h) of sub-section (3) of section 134 of the Act and Rule 8(2) of the Companies (Accounts) Rules, 2014)

Form for diclosure of particulars of contracts / arrangements entered into by the Company with related parties referred to in sub-section (1) of Section 188 of the Companies Act, 2013 including certain arms length transactions under third proviso thereto.

1 Details of contracts or arrangements or transactions not at arm's length basis :

There were no contracts / arrangements entered into by the Company with related parties referred to in sub-section (1) of Section 188 of the Companies Act, 2013 which are not at arm's length basis during the year ended 31st March, 2015.

2 Details of material contracts or arrangements or transactions at arm's length basis:

Name(s) of the related party and nature of relationship	Nature of contracts/ arrangements/ transactions	Durations of the contracts/ arrangements/ transactions	Salient terms of the contracts or arrangements or transactions including the value, if any	Justification for entering into such contracts or arrangements or transactions	Date(s) of approval by the Board	Amount paid as advance, if any
(a)	(b)	(c)	(d)	(e)	(f)	(g)
Zuari Global Limited ("ZGL"). It is an Associate	Purchase of shares of Nagarjuna Fertilizers and Chemicals Limited	Not applicable	Proposal for purchase of 3,22,67,741 shares of Nagarjuna Fertilizers and Chemicals Limited ("NFCL") for a consideration that shall be at par with the market value or book value of investments held by ZGL whichever is higher and is at arm's length basis.	The purchase of shares of NFCL is a strategic Investment made by the Company. The transaction has been approved by the shareholders by way of Postal Ballot on 11th September, 2014.	30/07/2014	The company has paid an advance of ₹ 119.20 crores to ZGL subsequent to obtaining shareholders approval.

Note:

The threshold for materiality has been decided by the Board in accordance with the provisions of Section 188 read with Rule 15 (3) of the Companies (Meetings of Board and its Powers) Rules, 2014.

For and on behalf of the Board

Date : 15th May, 2015
Place : Gurgaon
S. K. Poddar
Chairman

ANNEXURE 'H' TO THE DIRECTORS' REPORT

Format of reporting of Corporate Social Responsibility (CSR)

[Pursuant to clause (o) of sub–section (3) of section 134 of the Companies Act, 2013 and Rule 9 of the Companies (Corporate Social Responsibility) Rules, 2014]

1. A brief outline of the company's CSR policy, including overview of projects or programs proposed to be undertaken and a reference to the web-link to the CSR policy and projects or programs:

Our projects and initiatives are guided by our CSR Policy, and reviewed closely by the CSR Committee instituted and adopted by the Board of Directors as per the "Section 135 of Companies Act, 2013".

Driven by our passion to make a difference to society, ZACL is committed to upholding the highest standards of Corporate Social Responsibility. ZACL has continued its progress on community initiatives with renewed vigour and devotion.

As a responsible business corporation, we have built sustainable and effective CSR initiatives that are vital towards fulfilling critical societal needs in the communities we operate in. We also believe that we have a larger responsibility towards making a difference within our industry and also society at large. Our initiatives include promotion of rural development, healthcare & WASH (Water, Sanitation and Hygiene), and Education. Furthermore, we have also responded positively, to natural disasters and emergencies and provided necessary support for relief and reconstruction.

2. The Composition of the CSR Committee:

Mr. Gopal Krishna Pillai – Chairman (w.e.f. 22nd January, 2015)

Mr. J. N. Godbole – Member
Mr. Akshay Poddar – Member

Mr. Arun Duggal – Chairman (upto 4th November, 2014)

3. Average net profit of the company for last three financial years :

Average of profit (in lacs) ₹ 1,847.76

4. Prescribed CSR Expenditure (two percent of the amount as in item 3 above) :

2% of Profit before tax (in lacs) ₹ 36.97

5. Details of CSR spent during the financial year :

Total amount to be spent for the financial year (in lacs) ₹ 36.97

Amount unspent, (in lacs) ₹ 27.33

6. Manner in which the amount spent during the financial year is detailed below :

SI. No	CSR Project or activity Identified	Sector in which the project is covered	Projects or programs 1. Local area or other 2. Specify the state and District where projects or programs was undertaken	Amount outlay (budget) project or programs wise	Amount spent on the projects or programs Sub heads 1. Direct expenditure on projects or programs 2. Overheads	Cumulative expenditure upto the reporting period	Amount spent: Direct Or through implementing agency
1	Rural Drinking Water Supply Initiative in Goa	"Safe drinking water"	Bellam and Dando Villages, Mormugao, Goa	₹ 9,26,000	Direct expenditure — 100% Overheads — Nil	₹ 9,26,000	(Direct)
2	Educational Scholarships for economically backward	"Promoting education"	Mormugao Taluka, Goa	₹ 34,000	Direct expenditure — 100% Overheads — Nil	₹ 34,000	(Direct)

SI. No	CSR Project or activity Identified	Sector in which the project is covered	Projects or programs 1. Local area or other 2. Specify the state and District where projects or programs was undertaken	Amount outlay (budget) project or programs wise	Amount spent on the projects or programs Sub heads 1. Direct expenditure on projects or programs 2. Overheads	Cumulative expenditure upto the reporting period	Amount spent: Direct Or through implementing agency
3	Support to the health department for Pulse Polio drive by Urban Health Centre (UHC), Vasco	"Preventive healthcare"	Mormugao Taluka, Goa	₹ 4,000	Direct expenditure — 100% Overheads — Nil	₹ 4,000	(Direct)

The two percent of the average net profit of the last three financial years for the company is ₹ 36.97 Lac (Rupees Thirty Six lacs and Ninety Seven Thousand only). During the year 2014-15 the company spent a total of ₹ 9.64 Lac (Rupees Nine lacs and Sixty Four Thousand only) while implementing the CSR activities as per item no. 6 above.

The Company continued in its efforts towards educating farmers, nurturing the farming community, but with the commencement of the Companies Act, 2013, the CSR activities of the Company had to be re-visited and re-aligned as per the CSR provisions contained in Companies Act, 2013 and rules made thereunder and hence the company has not been able to meet the minimum spending requirements of 2 % of the average net profits. However, the Company will strive to spend the unspent amount in the financial year ending 31st March, 2016; in addition to the expenditures for activities in pipeline which are slated to be completed during 2015-16. The CSR interventions slated to be implemented during the year 2015-16 have been designed. The upcoming CSR interventions will be implemented in partnership with credible NGOs and are carefully identified to address community issues related to livelihood, healthcare and WASH (Water, Sanitation and Hygiene) and Education.

7. A responsibility statement of the CSR Committee that the implementation and monitoring of CSR Policy, is in compliance with CSR objectives and Policy of the Company:

The CSR Committee of the Company hereby confirms that the implementation and monitoring of CSR Policy, is in compliance with CSR objectives and Policy of the Company.

Date: 15th May, 2015 Kapil Mehan Gopal Krishna Pillai

Place: Gurgaon Managing Director Chairman of CSR Committee

ANNEXURE 'I' TO THE DIRECTORS' REPORT

Statement of particulars as per Rule 5 of Companies (Appointment and Remuneration of Managerial Personnel) Rules, 2014.

(i) The ratio of the remuneration of each Director to the median remuneration of the employees of the Company for the financial year:

SI. No.	Name of the Director	Ratio of the remuneration to the median remuneration of the employees
1	S. K. Poddar– Chairman*	Nil
2	N. Suresh Krishnan – Managing Director	1 : 25.87
3	Akshay Poddar – Executive Director #	1 : 4.40
4	Arun Duggal – (Independent Director)**	Nil
5	J. N. Godbole – (Independent Director)*	Nil
6	Marco Wadia – (Independent Director)*	Nil
7	Gopal Krishna Pillai – (Independent Director)*	Nil

^{*} Mr. S. K. Poddar - Chairman, Mr. Arun Duggal, Mr. J. N. Godbole, Mr. Marco Wadia and Mr. Gopal Krishna Pillai were paid sitting fees for attending the Meetings.

(ii) The percentage increase in remuneration of each Director, Chief Financial Officer, Chief Executive Officer, Company Secretary or Manager, if any in the financial year:

SI.No.	Name of the Director	Ratio of the remuneration to the median remuneration of the employees
1	S. K. Poddar– Chairman*	Nil
2	N. Suresh Krishnan– Managing Director	13 %
3	Akshay Poddar – Executive Director #	Nil
4	Arun Duggal – (Independent Director)**	Nil
5	J. N. Godbole – (Independent Director)*	Nil
6	Marco Wadia – (Independent Director)*	Nil
7	Gopal Krishna Pillai – (Independent Director)*	Nil
8	V. Seshadri – Vice President Finance (CFO)	40%
9	R. Y. Patil – Chief General Manager & Company Secretary	20.51%

^{*} Mr. S. K. Poddar-Chairman, Mr. Arun Duggal, Mr. J.N. Godbole, Mr. Marco Wadia and Mr. Gopal Krishna Pillai were paid sitting fees for attending the Meetings.

^{**} Ceases to be Director w.e.f. 4th November, 2014.

[#] Ceases to be Executive Director w.e.f. 20th December, 2014 but continues to be on the Board of Directors of the Company.

^{**} Ceases to be Director w.e.f. 4th November, 2014.

[#] Ceases to be Executive Director w.e.f. 20th December, 2014 but continues to be on the Board of Directors of the Company.

- (iii) The percentage increase in the median remuneration of employees in the financial year : $8.51\ \%$
- (iv) The number of permanent employees on the rolls of Company :

There are 780 permanent employees on the rolls of the Company.

(v) The explanation on the relationship between average increase in remuneration and Company performance :

Average increase in remuneration	Company performance
8 %	The Company has made a net profit of ₹ 1236.60 lakhs for the year ended 31st March, 2015.

(vi) Comparison of the remuneration of the Key Managerial Personnel against the performance of the Company:

Remuneration of Key Managerial Personnel for the current year	Remuneration of Key Managerial Personnel for the previous year	Comparison	Performance of the Company
₹3,14,61,431	₹ 2,62,99,351	The overall remuneration increase was 19.64 %.	The Company has made a net profit of ₹ 1,236.60 lakhs for the year ended 31st March, 2015.

(vii) Variations in the market capitalisation of the company, price earnings ratio as at the closing date of the current financial year and previous financial year and percentage increase over decrease in the market quotations of the shares of the company in comparison to the rate at which the company came out with the last public offer.

Particulars	As at 31st March, 2015	As at 31st March, 2014
Market Capitalisation		
BSE	₹ 9,420,150,498	₹ 5,365,416,506
NSE	₹ 9,463,471,930	₹ 5,383,004,188
Price Earnings Ratio		
BSE	76.18	20.51
NSE	76.53	20.58

Note: Percentage increase over decrease in the market quotations of the shares of the Company is not provided as the Company has not come out with any public offer.

(viii) Average percentile increase already made in the salaries of employees other than the managerial personnel in the last financial year and its comparison with the percentile increase in the managerial remuneration and justification thereof and point out if there are any exceptional circumstances for increase in the managerial remuneration:

The percentile increase in salaries of employees other than managerial personnel was on an average of 15%. There were no exceptional circumstances for increase in managerial remuneration.

(ix) Comparison of the each remuneration of the Key Managerial Personnel against the performance of the Company:

SI. No	Name	Remuneration of Managerial Personnel for the year ended 31st March, 2015	Key Performance of the Company
1	N. Suresh Krishnan Managing Director	₹ 1,96,15,725	The Company has made
2	V. Seshadri Vice President - Finance (CFO)	₹ 75,90,552	a net profit of ₹ 1,236.60 lacs for the year ended
3	R. Y. Patil Chief General Manager & Company Secretary	₹ 42,55,154	31st March, 2015.

(x)	The key parameters for an	v variable component of	remuneration availed by	the directors ·

The variable component paid to Managing Director is based on the company's turnover, EBITDA and the profit after tax. No remuneration is paid to other Directors other than sitting fees.

(xi) The ratio of the remuneration of the highest paid director to that of the employees who are not directors but receive remuneration in excess of the highest paid director during the year :

None

(xii) The Remuneration paid to Key Managerial Personnel is as per the Remuneration Policy of the Company.

For and on behalf of the Board

Place : Gurgaon
Date : 15th May, 2015

Chairman



ZOAM AGNO CHEMICA

ANNEXURE 'J' TO THE DIRECTORS' REPORT PART - A

Statement containing salient features of the financial statement of Subsidiaries (Pursuant to proviso to sub-section (3) of section 129 read with Rule 5 of Companies (Accounts) Rules, 2014)

₹ in lacs

SI. No.	Name of the Subsidiary	Reporting Period	Reporting Currency	Share Capital	Reserves & Surplus	Total Assets	Total Liabilities	Investment	Turnover	Profit before taxation	Tax Expenses/ (Credit)	Profit after taxation	Proposed Dividend	% of Share- holding
	Indian Subsidiaries													
1	Zuari Agri Sciences Ltd. (formerly known as Zuari Seeds Ltd.)	2014-15	INR	2,817.42	(2,620.22)	5,380.24	5,183.04	-	4,917.27	(15.36)	11.40	(26.76)	-	100
2	Zuari Fertilisers and Chemicals Ltd.	2014-15	INR	1,535.00	(3,625.97)	27,099.68	29,190.65	10,121.73	-	(2,380.49)	-	(2,380.49)	-	100

Note 1: Subsidiary which are yet to commence operations- Zuari Fertilisers and Chemicals Ltd.

Note 2: Subsidiary which have been sold during the year- Nil

PART - B Statement containing salient features of the financial statement of Joint Ventures (Pursuant to proviso to sub-section (3) of section 129 read with Rule 5 of Companies (Accounts) Rules, 2014)

₹ in lacs

	Name of the Joint Ventures	Zuari Rotem Speciality Fertilisers Limited	Zuari Maroc Phosphates Private Limited (Consolidated)	MCA Phosphates Pte. Limited (Consolidated) (Refer Note 1 below)
1	Latest audited Balance Sheet Date	31st March, 2015	31st March, 2015	31st March, 2015
2	Shares of Joint Ventures held by the Company on the year end			
	Number of Shares	34,57,501	1798,16,228	190,35,000
	Amount of Investment in Joint Venture	345.75	17,981.62	10,247.37
	Extend of holding	50.00%	50.00%	30.00%
3	Description of how there is significant influence	Based on the Percentage of Holding in the Joint Venture Company	Based on the Percentage of Holding in the Joint Venture Company	Based on the Percentage of Holding in the Joint Venture Company
4	Reason why the Joint venture is not consolidated	Not Applicable	Not Applicable	Not Applicable
5	Networth attributable to Shareholding as per latest audited Balance Sheet	438.00	60,794.84	10,761.08
6	Profit for the year (Profit after Tax)	143.57	3,480.93	(755.37)
	i. Considered in Consolidation	71.78	1,740.47	(226.61)
	ii. Not Considered in Consolidation	71.78	1,740.47	(528.76)

Note 1: Financial Statements of MCA Phosphates Pte. Limited for the year ended March, 31, 2015 are unaudited.

Note 2: Associates or Joint Ventures which are yet to commence operations - Nil

Note 3: Associates or Joint Ventures which have been sold during the year - Nil

For and on behalf of Board of Directors of Zuari Agro Chemicals Limited

Place : GurgaonS. K. PoddarKapil MehanMarco WadiaV. SheshadriR. Y. PatilDate : 15th May, 2015ChairmanManaging DirectorDirectorVice President - FinanceChief General Manager
& Company Secretary

INDEPENDENT AUDITOR'S REPORT

То

The Members of Zuari Agro Chemicals Limited

Report on the Financial Statements

We have audited the accompanying standalone financial statements of Zuari Agro Chemicals Limited ("the Company"), which comprise the Balance Sheet as at March, 31, 2015, the Statement of Profit and Loss and Cash Flow Statement for the year then ended, and a summary of significant accounting policies and other explanatory information.

Management's Responsibility for the Financial Statements

The Company's Board of Directors is responsible for the matters stated in Section 134(5) of the Companies Act, 2013 ("the Act") with respect to the preparation of these standalone financial statements that give a true and fair view of the financial position, financial performance and cash flows of the Company in accordance with accounting principles generally accepted in India, including the Accounting Standards specified under Section 133 of the Act, read with Rule 7 of the Companies (Accounts) Rules, 2014. This responsibility also includes maintenance of adequate accounting records in accordance with the provisions of the Act for safeguarding of the assets of the Company and for preventing and detecting frauds and other irregularities; selection and application of appropriate accounting policies; making judgments and estimates that are reasonable and prudent; and the design, implementation and maintenance of adequate internal financial control that were operating effectively for ensuring the accuracy and completeness of the accounting records, relevant to the preparation and presentation of the financial statements that give a true and fair view and are free from material misstatement, whether due to fraud or error.

Auditor's Responsibility

Our responsibility is to express an opinion on these standalone financial statements based on our audit. We have taken into account the provisions of the Act, the accounting and auditing standards and matters which are required to be included in the audit report under the provisions of the Act and the Rules made thereunder. We conducted our audit in accordance with the Standards on Auditing, issued by the Institute of Chartered Accountants of India, as specified under Section 143(10) of the Act. Those Standards require that we comply with ethical requirements and plan and perform the audit to obtain reasonable assurance about whether the financial statements are free from material misstatement.

An audit involves performing procedures to obtain audit evidence about the amounts and disclosures in the financial statements. The procedures selected depend on the auditor's judgment, including the assessment of the risks of material misstatement of the financial statements, whether due to fraud or error. In making those risk assessments, the auditor considers internal financial control relevant to the Company's preparation of the financial statements that give a true and fair view in order to design audit procedures that are appropriate in the circumstances but not for the purpose of expressing an opinion on whether the Company has in place an adequate internal financial controls systems over financial reporting and the effectiveness of such controls. An audit also includes evaluating the appropriateness of accounting policies used and the reasonableness of the accounting estimates made by the Company's Directors, as well as evaluating the overall presentation of the financial statements. We believe that the audit evidence we have obtained is sufficient and appropriate to provide a basis for our audit opinion on the standalone financial statements.

Opinion

In our opinion and to the best of our information and according to the explanations given to us, the standalone financial statements give the information required by the Act in the manner so required and give a true and fair view in conformity with the accounting principles generally accepted in India of the state of affairs of the Company as at March, 31, 2015, its profit, and its cash flows for the year ended on that date.

Report on Other Legal and Regulatory Requirements

- 1. As required by the Companies (Auditor's report) Order, 2015 ("the Order") issued by the Central Government of India in terms of sub–section (11) of Section 143 of the Act, we give in the Annexure a statement on the matters specified in paragraphs 3 and 4 of the Order.
- 2. As required by Section 143 (3) of the Act, we report that:
 - (a) We have sought and obtained all the information and explanations which to the best of our knowledge and belief were necessary for the purpose of our audit;

- (b) In our opinion proper books of account as required by law have been kept by the Company so far as it appears from our examination of those books;
- (c) The Balance Sheet, Statement of Profit and Loss and Cash Flow Statement dealt with by this Report are in agreement with the books of accounts;
- (d) In our opinion, the aforesaid standalone financial statements comply with the Accounting Standards specified under Section 133 of the Act, read with Rule 7 of the Companies (Accounts) Rules, 2014;
- (e) On the basis of written representations received from the directors as on March, 31, 2015, and taken on record by the Board of Directors, none of the directors is disqualified as on March, 31, 2015, from being appointed as a director in terms of Section 164 (2) of the Act;
- (f) With respect to the other matters to be included in the Auditor's Report in accordance with Rule 11 of the Companies (Audit and Auditors) Rules, 2014, in our opinion and to the best of our information and according to the explanations given to us:
 - i. The Company has disclosed the impact of pending litigations on its financial position in its financial statements Refer Note No.26(a), (e) and (f) to the financial statements;
 - ii. The Company did not have any long-term contracts including derivative contracts for which there were any material foreseeable losses;
 - iii. There were no amounts which were required to be transferred to the Investor Education and Protection Fund by the Company.

For S. R. Batliboi & Co. LLP Chartered Accountants ICAI Firm Registration No.301003E

per Anil Gupta

Partner Membership No: 87921

Place : Gurgaon Date : May 15, 2015

Annexure referred to in paragraph under the heading 'Report on Other Legal and Regulatory Requirements' of our report of even date

Re: Zuari Agro Chemicals Limited

- (i) (a) The Company has maintained proper records showing full particulars, including quantitative details and situation of fixed assets.
 - (b) The fixed assets are physically verified by the management in a phased manner over a period of two years and accordingly, part of the fixed assets were physically verified during the year and the discrepancies observed on such verification, as compared to the book records, were not material. In our opinion, the frequency of physical verification is reasonable having regard to the size of the Company and the nature of the assets.
- (ii) (a) The management has conducted physical verification of inventory at reasonable intervals during the year.
 - (b) The procedures of physical verification of inventory followed by the management are reasonable and adequate in relation to the size of the Company and the nature of its business.
 - (c) The Company is maintaining proper records of inventory and no material discrepancies were noticed on physical verification.
- (iii) (a) The Company has granted loans to two companies covered in the register maintained under Section 189 of the Companies Act, 2013. In respect of loan granted, repayment of the principal amount is as stipulated and payment of interest has been regular except in case of a company where payment of interest is not regular.
 - (b) There is no overdue amount of loan granted to two companies, firms or other parties listed in the register maintained under Section 189 of the Companies Act, 2013 except interest on loan to a company of ₹ 225.19 lacs, where reasonable steps have been taken by the Company for the recovery of the interest amount.
- (iv) In our opinion and according to the information and explanations given to us, there is an adequate internal control system commensurate with the size of the Company and the nature of its business, for the purchase of inventory and fixed assets and for the sale of goods and services. During the course of our audit, we have not observed any major weakness or continuing failure to correct any major weakness in the internal control system of the Company in respect of these areas.
- (v) The Company has not accepted any deposit from the public.
- (vi) We have broadly reviewed the books of account maintained by the Company pursuant to the rules made by the Central Government for the maintenance of cost records under Section 148(1) of the Companies Act, 2013, related to manufacture of Fertilisers and are of the opinion that prima facie, the prescribed accounts and records have been made and maintained. We have not, however, made a detailed examination of the same.
- (vii) (a) The Company is regular in depositing with appropriate authorities undisputed statutory dues including provident fund, employees' state insurance, income–tax, sales–tax, wealth–tax, service tax, customs duty, excise duty, value added tax, cess and other material statutory dues applicable to it.
 - (b) According to the information and explanations given to us, no undisputed amounts payable in respect of provident fund, investor education and protection fund, employees' state insurance, income_tax, wealth_tax, service tax, sales_tax, customs duty, excise duty, value added tax, cess and other material undisputed statutory dues were outstanding, at the year end, for a period of more than six months from the date they became payable.
 - (c) According to the records of the Company, the dues outstanding of income—tax, sales—tax, wealth—tax, service tax, customs duty, excise duty, value added tax and cess on account of any dispute, are as follows.

Name of the statute	Nature of dues	Amount (₹ in lacs)	Period to which amount relates	Forum where dispute is pending
Service Tax Act	Service tax liability	189.39	2006–07 to 2012–13	CESTAT
Central Sales Tax Act	Demand for non submission of "F form"	120.38	2010–11 to 2012–13	Commercial Tax Department
Rajasthan Value Added Tax Act, 2003	Excess input credit availed	22.33	2011–12	Commercial Tax Department

Name of the statute Nature of dues		Amount (₹ in lacs)	Period to which amount relates	Forum where dispute is pending	
			24.03.2011 to 02.12.2011		
Customs Act. 1962	Demand for differential custom duty	459.12	01.04.2001 to 28.02.2006	CESTAT	
Customs Act, 1902			2002-03 to 2003-04		
			2006-07 to 2008-09		
Customs Act, 1962	Customs Act, 1962 Demand for differential custom duty 67.37		2006–07 to 2008–09	Commissioner of Customs Appeals	
Income Tax Act, 1961	Income tax demand	1550.66	2011–12	Commissioner of Income Tax (Appeals)	

- (d) There were no amounts which were required to be transferred to the Investor Education and Protection Fund by the Company in accordance with the relevant provisions of the Companies Act, 1956 (1 of 1956) and rules made thereunder.
- (viii) The Company has no accumulated losses at the end of the financial year and it has not incurred cash losses in the current and immediately preceding financial year.
- (ix) Based on our audit procedures and as per the information and explanations given by the management, we are of the opinion that the Company has not defaulted in repayment of dues to banks. The Company did not have any outstanding debentures and loan from financial institution during the year.
- (x) According to the information and explanations given to us, the Company has not given any guarantee for loans taken by others from banks or financial institutions.
- (xi) Based on information and explanations given to us by the management, term loans were applied for the purpose for which the loans were obtained.
- (xii) Based upon the audit procedures performed for the purpose of reporting the true and fair view of the financial statements and as per the information and explanations given by the management, we report that no fraud on or by the Company has been noticed or reported during the course of our audit.

For S. R. Batliboi & Co. LLP Chartered Accountants ICAI Firm Registration No.301003E

per Anil Gupta

Partner

Membership No: 87921

Place : Gurgaon Date : 15th May, 2015

Balance Sheet as at 31st March, 2015

₹ in lacs

					₹ in lacs
			Notes	31st March, 2015	31st March, 2014
I.	EQU	ITY AND LIABILITIES			
	Shar	eholders' funds			
	(a)	Share capital	3	4,205.80	4,205.80
	(b)	Reserves and surplus	4	76,130.88	76,359.49
				80,336.68	80,565.29
	Non-	-current liabilities			
	(a)	Deferred tax liabilities (Net)	5	2,505.53	1,641.51
	(b)	Trade payables	6	18.41	=
	(c) (d)	Other non-current liabilities Long-term provisions	6 7	7,123.34 45.10	6,236.96 68.73
	(u)	Long-term provisions	,		
				9,692.38	7,947.20
		ent liabilities	0	0 00 001 00	0.61.076.76
	(a) (b)	Short-term borrowings Trade payables	8 6	2,38,201.02 93,980.89	2,61,376.76 58,566.16
	(c)	Other Current Liabilities	6	17,176.85	24,879.45
	(d)	Short-term provisions	7	3,599.76	4,252.40
				3,52,958.52	3,49,074.77
			Total	4,42,987.58	4,37,587.26
II.	ASSI	ETS			
	Non-	-current assets			
	(a)	Fixed assets			
	(<i>,</i>	Tangible assets	9	26,470.48	23,477.44
		Intangible assets	9(a)	130.04	138.70
	iii	Capital work-in-progress		9,781.23	7,829.96
	(b)	Non-current investments	10	32,927.34	32,890.19
	(c)	Long-term loans and advances	11	37,295.71	8,036.79
	(d)	Other non-current assets	12	494.44	711.79
				1,07,099.24	73,084.88
	Curr	ent assets			
	(a)	Inventories	13	55,791.02	55,904.13
	(b)	Trade receivables	14	2,65,160.13	2,86,259.85
	(c)	Cash and bank balances	15	96.01	183.26
	(d) (e)	Short-term loans and advances Other current assets	11 12	4,775.21 10,065.97	18,040.11 4,115.04
	(6)	Other Culterit assets	12	,	
			Total	3,35,888.34	3,64,502.39
0			Total	4,42,987.58	4,37,587.26
Sun	ımary	of significant accounting policies	2.1		

The accompanying notes are an integral part of the financial statements.

As per our report of even date

For and on behalf of Board of Directors of Zuari Agro Chemicals Limited

For S. R. Batliboi & Co. LLP **Chartered Accountants** Firms Registration No.301003E S. K. Poddar Chairman

Kapil Mehan Managing Director Marco Wadia Director

per Anil Gupta

Partner Membership No: 87921 V. Seshadri

Vice President – Finance

R. Y. Patil Chief General Manager

& Company Secretary

Place : Gurgaon Place : Gurgaon Date: 15th May, 2015 Date: 15th May, 2015



Statement of Profit and Loss for the year ended 31st March, 2015

₹ in lacs

			Notes	31st March, 2015	31st March, 2014
I.	Incon	ne			
	(a)	Revenue from operations (gross) Less : excise duty	16	5,52,374.81 1,613.67	5,18,858.72 1,268.98
	(b)	Revenue from operations (net)		5,50,761.14	5,17,589.74
	(c)	Other income	17	4,869.81	4,396.52
	Total	Revenue		5,55,630.95	5,21,986.26
II.	Exper	nses			
	(a)	Cost of raw materials consumed	18	2,73,995.30	2,35,863.82
	(b)	Purchase of traded goods	19	1,50,523.32	1,78,389.20
	(c)	(Increase)/Decrease in inventories of finished goods, work-in-progress and traded goods	20	3,661.12	(12,807.07)
	(d)	Employee benefits expense	21	8,248.18	7,769.79
	(e)	Depreciation and amortization expense	23	1,786.82	2,069.67
	(f)	Finance costs	24	23,280.20	26,046.69
	(g)	Other expenses	22	92,063.39	90,788.75
	(h)	Exceptional items	25	_	(8,204.33)
	Total	Expenses		5,53,558.33	5,19,916.52
III.	Profit	before tax		2,072.62	2,069.74
IV.	Tax e	xpenses			
	(a)	Current income tax		429.69	404.54
	(b)	MAT Credit		(429.69)	(143.75)
	(c)	Income Tax credit of earlier years		(260.79)	(1,278.42)
	(d)	Deferred tax charge		1,096.81	473.33
	Total	tax expense/(credit)		836.02	(544.30)
	Profit	for the year (III–IV)		1,236.60	2,614.04
	Basic		20		
	Earni	ngs per equity share [nominal value of share ₹ 10/–	39	₹ 2.94	₹ 6.22
	Dilute	March, 2014 – ₹ 10/–)]			
		eu ngs per equity share [nominal value of share ₹ 10/–			
	(31st	March, 2014 – ₹ 10/–)]		₹ 2.94	₹ 6.22
Sum	nmary	of significant accounting policies	2.1		

As per our report of even date

For and on behalf of Board of Directors of Zuari Agro Chemicals Limited

For S. R. Batliboi & Co. LLP Chartered Accountants Firms Registration No.301003E **S. K. Poddar** Chairman

The accompanying notes are an integral part of the financial statements.

Kapil Mehan Managing Director Marco Wadia Director

per Anil Gupta
Partner

Membership No: 87921

Place : Gurgaon Date : 15th May, 2015 V. Seshadri Vice President – Finance R. Y. Patil Chief General Manager

& Company Secretary

Place : Gurgaon Date : 15th May, 2015

Cash Flow Statement for the year ended 31st March, 2015

			₹ in lacs
	Particulars	Year ended 31st March, 2015	Year ended 31st March, 2014
Α.	Cash flow from operating activities: ***		
	Profit / (loss) before tax	2,072.62	2,069.74
	Adjustment to reconcile profit before tax to net cash flows		
	Depreciation / amortisation	1,786.82	2,069.67
	(Gain)/Loss on fixed assets sold / discarded (net)	(361.99)	96.61
	Loss / (Profit) on sale of current investments	_	(1.18)
	Excess Provision / Unclaimed Liabilities / unclaimed balances written back	(153.36)	(170.48)
	Unrealized foreign exchange fluctuation loss	97.32	234.40
	Interest expense	16,169.57	16,393.58
	Interest income	(3,124.62)	(1,638.01)
	Dividend income	(42.07)	(42.78)
	Exceptional Items- Profit on sale of fixed assets	_	(16,353.19)
		14,371.67	588.62
	Operating profit before working capital changes	16,444.29	2,658.36
	Movements in working capital :	- <u>·</u>	
	Increase in trade payables	35,375.01	11,023.89
	(Decrease) in provisions	(172.13)	(329.81)
	Increase / (Decrease) in other current liabilities	(7,576.35)	17,540.86
	Decrease in trade receivables	21,099.72	10,029.85
	Decrease in Inventories	113.11	2,208.99
	Decrease / (increase) in loans and advances	4,138.09	(5,892.78)
	(Increase) in other current assets	(4,686.96)	(1,033.46)
		48,290.49	33,547.54
	Cash generated from operations	64,734.78	36,205.91
	Direct Tax paid (net of refunds)	(803.38)	(460.59)
	Net cash flow from operating activities (A)	63,931.40	35,745.32
В.	Cash flow from investing activities:	<u> </u>	· · · · · · · · · · · · · · · · · · ·
	Purchase of fixed assets, including intangible assets, CWIP and capital advances	(7,418.15)	(7,263.85)
	Proceeds from sale of fixed assets	493.36	16,481.26
	Purchase of non-current investments	(11,957.15)	(2,685.22)
	Purchase of current investments	(38,442.07)	(51,542.78)
	Proceeds from sale/ maturity of current investments	38,442.07	51,543.96
	Interest received	2,078.02	1,723.04
	Dividend received	42.07	42.78
	Loans/ICD given to bodies corporate **	(8,426.00)	(12,266.00)
	Loans/ICD given to bodies corporate received back **	1,455.00	800.00
	Net cash flow (used in) investing activities (B)	(23,732.85)	(3,166.81)



Cash Flow Statement for the year ended 31st March, 2015

₹ in lacs

·	Particulars	Year ended 31st March, 2015	Year ended 31st March, 2014
C.	Cash flow from financing activities:		
	Proceeds from/ repayment of short term borrowings	(35,568.94)	(12,613.94)
	Proceeds from Buyer's Credit	2,23,511.79	2,63,491.78
	Repayment of Buyer's Credit	(2,11,118.60)	(2,80,882.09)
	Dividend paid on equity shares	(1,256.74)	(1,256.84)
	Tax on equity dividend paid	(214.43)	(214.43)
	Interest paid	(15,638.88)	(16,594.95)
Net c	eash flow (used in) in financing activities (C)	(40,285.80)	(48,070.47)
Net (decrease) / In cash and cash equivalents (A $+$ B $+$ C)	(87.25)	(15,491.96)
Cash	and cash equivalents (Opening)	183.26	15,675.22
Cash	and cash equivalents (Closing)	96.01	183.26

Notes:

Previous years figures have been regrouped wherever necessary to confirm to current year classification.

₹ in lacs

CASH AND CASH EQUIVALENTS	As at 31st March,2015	As at 31st March,2014
Cash on hand	1.51	0.85
Cheques/drafts on hand	66.28	46.41
with banks – on current accounts	13.60	126.38
unpaid dividend accounts*	14.62	9.62
Total cash and cash equivalents	96.01	183.26

^{*} These balances are not available for use as they represent corresponding unpaid dividend liabilities.

As per our report of even date

For and on behalf of Board of Directors of Zuari Agro Chemicals Limited

R. Y. Patil

For S. R. Batliboi & Co. LLP Chartered Accountants Firms Registration No.301003E S. K. Poddar Kap Chairman Mar

Kapil MehanMarco WadiaManaging DirectorDirector

per Anil Gupta Partner

Membership No: 87921

V. Seshadri
Vice President – Finance

Vice President – Finance Chief General Manager & Company Secretary

Place : Gurgaon Place : Gurgaon
Date : 15th May, 2015 Date : 15th May, 2015

^{**} During previous year purchase of investments in subsidiaries were considered as non cash transactions as inter-corporate deposits had been converted into equity shares aggregating to ₹ 1,305 lacs and loan had been converted into preference shares aggregating to ₹ 750 lacs.

^{***} Cash Flow from operating activities for the March, 31, 2015 is after considering Corporate Social Responsibility Expenditure of ₹ 9.64 lacs

1. Corporate Information

The Company is a public limited company domiciled in India. It was incorporated on 10th September, 2009. The name of the Company was changed to Zuari Agro Chemicals Limited from Zuari Holdings Limited vide fresh certificate of incorporation dated September 28, 2012 issued by the Registrar of Companies, Goa Daman and Diu.

The Company is a manufacturer of chemical fertilizers. The Company is also into trading business of complex fertilizers, water soluble fertilizers, Pesticides and seeds. The Company caters to the demand of the farmers all over the country, through its "Jai Kisaan" brand of Fertilizers.

2. Basis for preparation

The financial statements of the Company have been prepared in accordance with the generally accepted accounting principles in India (Indian GAAP). The Company has prepared these financial statements to comply in all material respects with the accounting standards notified under Section 133 of the Companies Act, 2013, read together with paragraph 7 of the Companies (Accounts) Rule 2014. The financial statements have been prepared on an accrual basis and under the historical cost convention. The accounting policies have been consistently applied by the Company and are consistent with those used in previous year, except for the change in accounting policy explained below.

2.1 Summary of Significant Accounting Policies

i. Change in accounting policy

A. Depreciation on Fixed Assets

Till the year ended 31st March, 2014, Schedule XIV to the Companies Act, 1956, prescribed requirements concerning depreciation of fixed assets. From the current year, Schedule XIV has been replaced by Schedule II to the Companies Act, 2013. The applicability of Schedule II has resulted in the following changes related to depreciation of fixed assets. Unless stated otherwise, the impact mentioned for the current year is likely to hold good for future years also.

a. Useful lives/ depreciation rates

Till the year ended 31st March, 2014, depreciation rates prescribed under Schedule XIV were treated as minimum rates and the Company was not allowed to charge depreciation at lower rates even if such lower rates were justified by the estimated useful life of the asset. Schedule II to the Companies Act, 2013 prescribes useful lives for fixed assets which, in many cases, are different from lives prescribed under the erstwhile Schedule XIV. However, Schedule II allows companies to use higher/ lower useful lives and residual values if such useful lives and residual values can be technically supported and justification for difference is disclosed in the financial statements.

Considering the applicability of Schedule II, the management has re–estimated useful lives and residual values of all its fixed assets. As per the transition provision, the Company has adjusted \ref{table} 452.81 lacs (Previous year \ref{table} Nil) [net of deferred tax of \ref{table} 232.79 lacs (Previous year \ref{table} Nil)] with the opening balance of retained earnings. Had the Company continued to follow the earlier useful life, the depreciation expense for the year ended March, 31,2015 would have been higher by \ref{table} 581.99 lacs (Previous year \ref{table} Nil), Profit before tax would have been lower by \ref{table} 581.99 lacs for the year ended March, 31,2015 (Previous year \ref{table} Nil).

ii. Basis of classification of Current and Non Current

Assets and Liabilities in the balance sheet have been classified as either current or non-current based upon the requirements of Schedule III notified under the Companies Act, 2013.

An asset has been classified as current if (a) it is expected to be realized in, or is intended for sale or consumption in, the Company's normal operating cycle; or (b) it is held primarily for the purpose of being traded; or (c) it is expected to be realized within twelve months after the reporting date; or (d) it is cash or cash equivalent unless it is restricted from being exchanged or used to settle a liability for at least twelve months after the reporting date. All other assets have been classified as non-current.

A liability has been classified as current when (a) it is expected to be settled in the Company's normal operating cycle; or (b) it is held primarily for the purpose of being traded; or (c) it is due to be settled within twelve months after the reporting date; or (d) the Company does not have an unconditional right to defer settlement of the liability for at least twelve months after the reporting date. All other liabilities have been classified as non–current.

An operating cycle is the time between the acquisition of assets for processing and their realization in cash or cash equivalents.

Notes to financial statements for the year ended 31st March, 2015

iii. Use of Estimates

The preparation of financial statements in conformity with generally accepted accounting principles (Indian GAAP) requires management to make judgements, estimates and assumptions that affect the reported amounts of revenues, expenses, assets and liabilities and disclosure of contingent liabilities at the date of the financial statements and the results of operations during the reporting period. Although these estimates are based upon management's best knowledge of current events and actions, uncertainty about the assumptions and estimates could result in the outcomes requiring material adjustments to the carrying amounts of assets and liabilities in future period.

iv. Fixed Assets

Fixed assets are stated at cost less accumulated depreciation/amortization and impairment losses, if any. The cost comprises the purchase price and any attributable cost of bringing the asset to its working condition for its intended use.

Machinery spares which are specific to a particular item of fixed asset and whose use is expected to be irregular are capitalized as fixed assets.

Subsequent expenditure related to an item of fixed asset is added to its book value only if it increases the future benefits from the existing asset beyond its previously assessed standard of performance. All other expenses on existing fixed assets, including day—to—day repair and maintenance expenditure and cost of replacing parts, are charged to the statement of profit and loss for the year during which such expenses are incurred.

Gains or losses arising from de–recognition of tangible assets are measured as the difference between the net disposable proceeds and the carrying amount of the asset and are recognized in the Statement of Profit and Loss when the asset is derecognized.

v. Depreciation

- a. Depreciation on tangible fixed assets (other than specific asset referred under Para b and c below) is provided using the Straight Line Method as per the useful lives of the assets as estimated by the management, which are equal to the rates prescribed under Schedule II of the Companies Act, 2013. For this purpose, a major portion of the plant has been considered as continuous process plant.
- b. Insurance/Machinery spares are depreciated prospectively over the estimated remaining useful lives of the respective mother assets.
- c. Fixed assets whose value is less than ₹ 5,000/- are depreciated fully in the year of purchase.

vi. Intangible Assets

Intangible assets acquired separately are measured on initial recognition at cost. The cost of intangible assets acquired in an amalgamation in the nature of purchase is their fair value as at the date of amalgamation. Following initial recognition, intangible assets are carried at cost less accumulated amortization and accumulated impairment losses, if any. Intangibles representing computer software are amortized using the straight line method over their estimated useful lives of three years.

vii. Impairment of Tangible and Intangible Assets

The carrying amounts of Tangible and Intangible fixed assets are reviewed at each balance sheet date if there is any indication of impairment based on internal/external factors. An impairment loss is recognized wherever the carrying amount of an asset exceeds its recoverable amount. The recoverable amount is the greater of the asset's net selling price and value in use. In assessing value in use, the estimated future cash flows are discounted to their present value using a pre–discount rate that reflects current market assessment of the time value of the money and rates specific to that asset. After impairment, depreciation is provided on the revised carrying amount of the asset over its remaining useful life.

viii. Inventories

Inventories are valued at the lower of Cost and Net Realisable Value.

The Cost is determined as follows:

- (a) Stores and spares, Fuel oil, Raw Materials and Packing Materials: Moving weighted average method
- (b) Work-in-process: Material cost on moving weighted average method and appropriate manufacturing overheads based on normal operating capacity

- (c) (i) Finished goods (manufactured): Material cost on moving weighted average method and appropriate manufacturing overheads based on normal operating capacity including Excise Duty
 - (ii) Traded goods: Moving weighted average method

Materials and other items held for use in the production of inventories are not written down below cost if the finished products in which they will be incorporated are expected to be sold at or above cost.

Net Realisable Value is the estimated selling price in the ordinary course of business, less the estimated costs of completion and the estimated costs necessary to make the sale.

ix. Investments

Investments that are readily realisable and intended to be held for not more than a year from the date on which such investments are made are classified as current investments. All other investments are classified as long—term investments. On initial recognition, all investments are measured at cost. The cost comprises purchase price and directly attributable acquisition charges such as brokerage, fees and duties. Current investments are carried in the financial statements at lower of cost and fair value determined on an individual investment basis. Long—term investments are carried at cost. However, provision for diminution in value is made to recognize a decline other than temporary in the value of the investments. On disposal of investments, the difference between its carrying amount and net disposal proceeds is charged to the Statement of profit & loss.

x. Retirement and other Employee Benefits

a) Provident Fund and Family Pension Fund

Retirement benefits in the form of Provident Fund defined benefit obligation and is provided for on the basis of actuarial valuation of projected unit credit method made at the end of each financial year. The difference between the actuarial valuation of the provident fund of employees at the year end and the balance of own managed fund is provided for as liability in the books in terms of the provisions under Employee Provident Fund and Miscellaneous Provisions Act. 1952.

Retirement benefit in the form of pension fund and National Pension Scheme are defined contribution scheme. The Company has no obligation, other than the contribution payable to the pension fund. The Company recognizes contribution payable to the pension fund scheme as expenditure, when an employee renders the related service. If the contribution payable to the scheme for service received before the balance sheet date exceeds the contribution already paid, the deficit payable to the scheme is recognized as a liability after deducting the contribution already paid. If the contribution already paid exceeds the contribution due for services received before the balance sheet date, then excess is recognized as an asset to the extent that the pre—payment will lead to, for example, a reduction in future payment or a cash refund.

b) Gratuity

The Company operated one defined benefit plan for its employees viz. gratuity. The cost of providing benefits under this plan is determined on the basis of actuarial valuation at each year end. Actuarial valuation is carried out for each plan using the projected unit credit method. The Company has taken an insurance policy under the Group gratuity scheme with The Life Insurance Corporation of India (LIC) to cover the gratuity liability of the employees. Actuarial gains and losses for the defined plan are recognized in full in the period in which they occur in the statement of profit and loss.

c) Leave Encashment

Accumulated leave, which is expected to be utilized within the next 12 months, is treated as short term employee benefit. The Company measures the expected cost of such absences as the additional amount that it expects to pay as a result of the unused entitlement that has accumulated at the reporting date.

The Company treats accumulated leave expected to be carried forward beyond twelve months as long term employee benefit for measurement purpose. Such long term compensated absences are provided for based on actuarial valuation using the projected unit credit method at the year end. Actuarial gains/losses are immediately taken to the statement of profit and loss and are not deferred.

The Company presents the leave as a current liability in the balance sheet, to the extent it does not have an unconditional right to defer its settlement for 12 months after the reporting date. Where company has the unconditional legal and contractual right to defer the settlement for a period beyond 12 months, the same is presented as non–current liability.



d) Superannuation and Contributory Pension Fund

Retirement benefit in the form of Superannuation Fund and Contributory Pension Fund are defined contribution scheme. The Company has no obligation, other than the contribution payable to the Superannuation Fund and Contributory Pension Fund to Life Insurance Corporation of India (LIC) against the insurance policy taken with them. The Company recognizes contribution payable to the Superannuation Fund and Contributory Pension Fund scheme as expenditure, when an employee renders the related service. If the contribution payable to the scheme for service received before the balance sheet date exceeds the contribution already paid, the deficit payable to the scheme is recognized as a liability after deducting the contribution already paid. If the contribution already paid exceeds the contribution due for services received before the balance sheet date, then excess is recognized as an asset to the extent that the pre–payment will lead to, for example, a reduction in future payment or a cash refund.

- e) Actuarial gains/losses related to gratuity, long term compensated absences and provident fund in form of defined obligation plan are immediately taken to the Statement of Profit and Loss and are not deferred.
- f) Payments made/to be made under the voluntary retirement scheme are charged to the Statement of Profit and Loss immediately.

xi. Foreign currency transactions

a. Initial recognition

Foreign currency transactions are recorded in the reporting currency, by applying to the foreign currency amount the exchange rate between the reporting currency and the foreign currency at the date of the transaction.

b. Conversion

Foreign currency monetary items are retranslated using the exchange rate prevailing at the reporting date. Non-monetary items which are carried in terms of historical cost denominated in a foreign currency are reported using the exchange rate at the date of the transaction; and non-monetary items which are carried at fair value or other similar valuation denominated in a foreign currency, are reported using the exchange rates that existed when the values were determined.

c. Exchange Differences

Exchange differences arising on the settlement of monetary items or on reporting 's monetary items at rates different from those at which they were initially recorded during the year, or reported in previous financial statements, are recognized as income or as expenses in the year in which they arise except in case of long term foreign currency monetary items for acquisition of a depreciable capital asset, which are added to or deducted from the cost of the asset and are depreciated over the balance life of the asset.

d. Forward exchange contracts entered into to hedge foreign currency risk of an existing asset/ liability

The premium or discount arising at the inception of forward exchange contracts is amortized as expense or income over the life of the contract. Exchange differences on such contracts are recognised in the statement of profit and loss in the year in which the exchange rates change. Any profit or loss arising on cancellation or renewal of forward exchange contract is recognised as income or as expense for the year.

xii. Revenue Recognition

Revenue is recognized to the extent that it is probable that the economic benefits will flow to the Company and the revenue can be reliably measured.

Revenue from sale of goods, including concession in respect of Urea, DAP, MOP and Complex Fertilizers receivable from the Government of India under the New Pricing Scheme/Concession Scheme, is recognized when the significant risk and rewards of ownership of the goods have passed to the customers. The Company collects sales taxes and value added taxes (VAT) on behalf of the government and, therefore, these are not economic benefits flowing to the Company. Hence, they are excluded from revenue. Excise Duty deducted from turnover (gross) is the amount that is included in the amount of turnover (gross) and not the entire amount of liability assessed during the year.

Concessions in respect of Urea as notified under the New Pricing Scheme is recognized with adjustments for escalation/de-escalation in the prices of inputs and other adjustments as estimated by the management in accordance with the known policy parameters in this regard.

Subsidy for Phosphatic and Potassic (P&K) fertilisers are recognized as per rates notified by the Government of India in accordance with Nutrient Based Subsidy Policy from time to time.

Uniform freight subsidy on Urea, Complex fertilisers, Imported DAP and MOP has been accounted for in accordance with the parameters and notified rates.

Insurance claims and receivable on account of interest from dealers on delayed payment are accounted for to the extent the Company is reasonably certain of their ultimate collection.

Other interest income is recognised on a time proportion basis taking into account the amount outstanding and the rate applicable.

Dividend is recognized when the shareholders' right to receive payment is established by the balance sheet date.

xiii. Borrowing costs

Borrowing costs includes interest and amortization of ancillary costs incurred in connection with the arrangement of borrowings and exchange differences arising from foreign currency borrowings to the extent they are regarded as an adjustment to the interest cost.

Borrowing costs directly attributable to the acquisition, construction or production of an asset that necessarily takes a substantial period of time to get ready for its intended use or sale are capitalized as part of the cost of the respective asset. All other borrowing costs are expensed in the period they occur.

xiv. Operating Leases

Where the Company is the lessee

Leases where the lessor effectively retain substantially all the risks and benefits of ownership of the leased item, are classified as operating leases. Operating lease payments are recognized as an expense in the Statement of Profit and Loss on a straight–line basis over the lease term.

xv. Income Taxes

Tax expense comprises current and deferred tax. Current income tax is measured at the amount expected to be paid to the tax authorities in accordance with the Income Tax Act, 1961. Deferred income taxes reflect the impact of timing differences between taxable income and accounting income for the year and reversal of timing differences of earlier years. Deferred tax is measured based on the tax rates and the tax laws enacted or substantively enacted at the balance sheet date.

Deferred tax assets are recognized only to the extent that there is reasonable certainty that sufficient future taxable income will be available against which such deferred tax assets can be realised. In situations where the Company has carry forward of unabsorbed depreciation and tax losses, all deferred tax assets are recognised only if there is virtual certainty supported by convincing evidence that such deferred tax assets can be realised against future taxable profits. Unrecognised deferred tax assets of earlier years are re—assessed at each balance sheet date and recognised to the extent that it has become reasonably certain or virtually certain, as the case may be, that sufficient future taxable income will be available against which such deferred tax assets can be realised.

The carrying amount of deferred tax assets are reviewed at each balance sheet date. The Company writes—down the carrying amount of a deferred tax asset to the extent that it is no longer reasonably certain or virtually certain, as the case may be, that sufficient future taxable income will be available against which deferred tax asset can be realised. Any such write—down is reversed to the extent that it becomes reasonably certain or virtually certain, as the case may be, that sufficient future taxable income will be available.

Minimum Alternate Tax (MAT) paid in a year is charged to the statement of profit and loss as current tax. The Company recognizes MAT credit available as an asset only to the extent that there is convincing evidence that the Company will pay normal income tax during the specified period, i.e., the period for which MAT credit is allowed to be carried forward. In the year in which the company recognizes MAT credit as an asset in accordance with the Guidance Note on Accounting for Credit Available in respect of Minimum Alternative Tax under the Income—tax Act, 1961, the said asset is created by way of credit to the statement of profit and loss and shown as "MAT Credit Entitlement." The Company reviews the "MAT credit entitlement" asset at each reporting date and writes down the asset to the extent the Company does not have convincing evidence that it will pay normal tax during the specified period.

xvi. Provisions

A provision is recognised when an enterprise has a present obligation as a result of past event and it is probable that an outflow of resources will be required to settle the obligation, in respect of which a reliable estimate can be made. Provisions are not discounted to their present value and are determined based on best estimates required to settle the



obligation at the balance sheet date. These are reviewed at each balance sheet date and are adjusted to reflect the current best estimates.

xvii. Earnings per Share

Basic Earnings per Share (EPS) is calculated by dividing the net profit or loss for the year attributable to the equity shareholders (after deducting attributable taxes) by the weighted average number of equity shares outstanding during the year.

For the purpose of calculating diluted earnings per share, net profit or loss for the year attributable to equity shareholders and the weighted average number of shares outstanding during the year are adjusted for the effects of all dilutive Potential Equity Shares.

xviii. Derivative Instruments

In accordance with the ICAI announcement, derivative contracts, other than foreign currency forward contracts covered under AS 11, are marked to market on portfolio basis, and the net loss, if any, after considering the offsetting effect of gain on the underlying hedged item, is charged to the Statement of profit and loss. Net gain, if any, after considering the offsetting effect of loss on the underlying hedged item, is ignored.

xix Cash and Cash equivalents

Cash and cash equivalents in the cash flow statement comprises cash at bank and in hand and short term investments with an original maturity periods of three months or less.

xx. Government grants and subsidies

Grants and subsidies from the government are recognized when there is reasonable assurance that the grant/subsidy will be received and all attaching conditions will be complied with.

When the grant or subsidy relates to an expenses item, it is recognised as income over the periods necessary to match them on a systematic basis to the costs, which it is intended to compensate.

Where the grant or subsidy relates to an asset, its value is deducted from the gross value of the asset concerned in arriving at the carrying amount of the related asset.

xxi. Contingent Liabilities

A contingent liability is a possible obligation that arises from past events whose existence will be confirmed by the occurrence or non–occurrence of one or more uncertain future events beyond the control of the Company or a present obligation that is not recognized because it is not probable that an outflow of resources will be required to settle the obligation. A contingent liability also arises in extremely rare cases where there is a liability that cannot be recognized because it cannot be measured reliably. The Company does not recognize a contingent liability but discloses its existence in the financial statements.

-This space has been intentionally left blank	

3. Share Capital

₹ in lacs

Particulars	31st March, 2015	31st March, 2014
Authorised :		
6,50,00,000 (31st March, 2014:: 4,20,58,006) Equity Shares of ₹10/– Each	6,500.00	4,205.80
	6,500.00	4,205.80
Issued *		
4,20,58,006 (31st March, 2014:: 4,20,58,006) Equity Shares of ₹ 10/– Each Fully paid.	4,205.80	4,205.80
Subscribed and Paid-up *		
4,20,58,006 (31st March, 2014:: 4,20,58,006) Equity Shares of ₹ 10/– Each Fully paid	4,205.80	4,205.80
Total	4,205.80	4,205.80

a. Reconciliation of Shares Outstanding at the beginning and end of the reporting year

Equity Shares	31st March, 2015		31st March, 2014	
	In Numbers	₹ in lacs	In Numbers	₹ in lacs
At the beginning of the year	420,58,006	4,205.80	420,58,006	4,205.80
Issued during the year	_	-	=	=
Outstanding at the end of the year	420,58,006	4,205.80	420,58,006	4,205.80

b. Terms / Rights attached to equity Shares

The Company has only one class of equity shares having a par value of ₹ 10/– Share. Each share holder of equity shares is entitled to one vote per share. The Company declares and pays dividend in Indian rupees. The dividend proposed by Board of Directors is subject to the approval of shareholders in the ensuing Annual General Meeting.

During the year 31st March,, 2015, the amount of per share dividend recognised for distribution to equity share holders was ₹ 2/– per share, subject to approval of shareholders (31st March, 2014:: ₹ 3/–)

In the event of liquidation of the Company, the holders of equity shares will be entitled to receive remaining assets of the Company, after distribution of all preferential amounts. The distribution will be in proportion to the number of equity shares held by the shareholders.

c. Details of Shareholders holding more than 5% of equity shares in the Company

Name of Shareholder	31st March, 2015		As at 31st March, 2014	
	No. of Shares held % Holding in Class N		No. of Shares held	% Holding in Class
Zuari Global Limited	84,11,601	20.00	84,11,601	20.00
SIL Investments Limited	32,08,000	7.63	32,08,000	7.63
Texmaco Infrastructure & Holdings Limited	30,00,125	7.13 30,00,125	7.13	
Globalware Trading and Holdings Limited	70,12,000	16.67	70,12,000	16.67
Zuari Management Services Limited	50,78,909	12.08	50,78,909	12.08

As per records of the Company including its register of share holders/members and other declarations received from share holders regarding beneficial interest, the above share holding represents both legal and beneficial ownership of shares.



d. Shares issued for consideration other than cash, during the period of five years immediately preceding the reporting date:

Equity Shows	31st March, 2015		31st March, 2014	
Equity Shares	in Numbers	₹ in lacs	in Numbers	₹ in lacs
Equity shares allotted as fully paid-up pursuant to the Scheme of Arrangement and Demeger for consideration other than cash		2,944.06	294,40,604	2,944.06

^{*} Pursuant to the Scheme of Arrangement and Demerger ("the Scheme") between Zuari Agro Chemicals Limited and Zuari Global Limited, Zuari Agro Chemicals Limited had issued 29,440,604 equity shares of ₹ 10/− each aggregating to ₹ 2944.06 to the existing shareholders of Zuari Global Limited in the ratio of 1 fully paid up Equity share of ₹ 10/− each of Zuari Agro Chemicals Limited during the financial year ending 31st March, 2013. Out of the above shares issued pursuant to the Scheme, 8,051 (previous year 8,051) Equity Shares entitlements have been kept in abeyance pursuant to Section 206A of the Companies Act, 1956 in accordance with instructions from the Special Court (Trial of Offences relating to Transactions in Securities) Act, 1992 and in respect of shareholders who could not exercise their rights in view of disputes, mistakes, discrepancy in holdings, etc.

4. Reserves and Surplus

Particulars	31st March, 2015	31st March, 2014
Business Restructuring Reserve *		
Balance as per last financial statements	65,404.84	65,404.84
Closing Balance	65,404.84	65,404.84
General Reserve		
Balance as per last financial statements	6,000.00	5,500.00
Add: Amount transferred from surplus balance in the statement of profit and loss	150.00	500.00
Closing Balance	6,150.00	6,000.00
Surplus in the statement of profit and loss		
Balance as per last financial statements	4,954.65	4,316.78
Charged to Opening Retained earnings due to implementation of Schedule II of the Companies Act, 2013 (net of deferred tax reversal of ₹ 232.79 lacs)	(452.81)	-
Net profit for the year	1,236.60	2,614.04
Less : Appropriations		
Proposed final equity dividends:: ₹ 2/- per equity share (31st March, 2014:: ₹ 3/- Per Equity Share)	841.16	1,261.74
Tax on proposed equity dividend	171.24	214.43
Transfer to general reserve	150.00	500.00
Total appropriations	1,162.40	1,976.17
Net surplus in the statement of profit and loss	4,576.04	4,954.65
Total reserves and surplus	76,130.88	76,359.49

^{*} The said reserve be treated as free reserve and be restricted and not utilized for declaration of dividend by the Company.

5. Deferred tax liabilities (Net)

₹ in lacs

Particulars	31st March, 2015	31st March, 2014
Deferred tax liabilities		
Fixed assets Impact of difference between tax depreciation and depreciation/ amortisation charged for the financial reporting	4,187.47	3,293.22
Gross deferred tax liabilities	4,187.47	3,293.22
Deferred tax assets		
Provision for doubtful debts	16.37	16.08
Expenses allowable in Income tax on payment basis and deposition of Statutory dues	1,382.25	1,635.63
Unabsorbed Depreciation	283.32	=
Gross deferred tax assets	1,681.94	1,651.71
Net deferred tax liabilities	2,505.53	1,641.51

6. Trade Payables and Other Liabilities

Particulars	Non C	urrent	Current	
Particulars	31st March, 2015	31st March, 2014	31st March, 2015	31st March, 2014
Trade payables (Including acceptance) (refer note.43 for details of dues to Micro and Small Enterprises)	18.41	-	93,980.89	58,566.16
	18.41	=	93,980.89	58,566.16
Other Liabilities				
Trade deposits – dealers and others	7,123.34	6,236.96	-	-
Unclaimed statutory liabilities to be credited to Investor Education and Protection Fund as and when due – Unclaimed dividends	-	-	14.62	9.62
Interest accrued but not due on loans and deposits	-	=	714.70	184.01
Forward cover payable	-	-	3,836.60	9,090.67
Advances from dealers and others	-	-	7,262.38	10,576.04
Payables towards capital goods	-	-	757.98	423.36
Employee benefit payable	-	-	14.87	0.93
Statutory obligations	_	_	4,575.70	4,594.82
	7,123.34	6,236.96	17,176.85	24,879.45
Total	7,141.75	6,236.96	1,11,157.74	83,445.61



LOAM AGRO CHEMICA

Notes to financial statements for the year ended 31st March, 2015

7. Provisions

₹ in lacs

Particulars Particulars	Long	Long-term		-term
Particulars	31st March, 2015	31st March, 2014	31st March, 2015	31st March, 2014
Provision for employee benefits				
Gratuity (funded) [Refer note 42 (A)]	-	=	114.49	=
Provision for voluntary retirement scheme	45.10	68.73	22.83	35.57
Leave encashment (unfunded)	-	=	2,335.07	2,694.65
	45.10	68.73	2,472.39	2,730.22
Others provisions				
Provision for current tax (net of advance tax)	-	=	-	40.36
Provision for wealth tax	-	=	114.97	5.65
Provision for proposed equity dividend	-	=	841.16	1,261.74
Provision for tax on proposed equity dividend	-	=	171.24	214.43
	-	-	1,127.37	1,522.18
Total	45.10	68.73	3,599.76	4,252.40

8. Short term borrowings

	Particulars	31st March, 2015	31st March, 2014
Fror	n Banks		
Sec	ured		
а	Cash credit (including working capital demand loans) # (The rate of interest on cash credit varies according to the banks between 11.20% – 13.50% and are repayable on demand, the rate of interest on working capital demand loans varies between 10.00% – 10.90% and are repayable over a period of 60 to 90 days)	68,912.43	67,648.03
b	Buyers credit # (The rate of Interest on buyers credit varies between 0.55% – 0.95% and are repayable over a period of 90 – 180 days)	1,04,288.59	91,895.40
С	Short term loans		
	(i) 10.90% (31st March, 2014: 11.25%) bridge loan to be secured against subsidy receivable to the extent of Loan availed, repayable at the end of 60th day from the date of availment	30,000.00	30,000.00
	(ii) Nil (31st March, 2014: 10.40%) [including Nil (31st March, 2014: 8.00%) paid directly by Government of India to the bank] secured against subsidy receivable of equal amount from GOI, Ministry of Chemicals and Fertlizer under Special Banking Arrangement	_	51,833.33

₹ in lacs

	Particulars	31st March, 2015	31st March, 2014
		2,03,201.02	2,41,376.76
Uns	ecured		
а	Short term loans		
	Working capital demand loans (The rate of Interest on loans varies between $11.00\ \%-11.25\%$ and are repayable over a period of 30 to 90 days)	35,000.00	20,000.00
		35,000.00	20,000.00
	Total	2,38,201.02	2,61,376.76

[#] The cash credit (including working capital demand loans) and buyers credit are secured by the first charge by way of hypothecation on the current assets (excluding assets against which specific loans have been availed), both present and future, wherever situated pertaining to the Company and the Company's present and future book debts outstanding, moneys receivable, claims, bills, contracts, engagements, rights and assets.

9. Tangible assets

Particulars	Freehold Land	Buildings	Railway Siding	Plant & machinery	Furniture & fixtures	Office equipment	Vehicles	Total
Cost								
As at 01.04.2013	93.52	2,460.76	1,500.59	40,160.03	657.00	1,386.83	739.35	46,998.08
Additions*	-	741.94	-	5,882.98	18.06	305.41	-	6,948.39
Disposals	20.58	0.40	_	882.38	8.54	8.55	120.03	1,040.47
As at 31.03.2014	72.94	3,202.30	1,500.59	45,160.63	666.51	1,683.69	619.32	52,905.99
Additions	-	391.96	151.66	4,500.27	87.82	174.88	176.26	5,482.85
Disposals	-	0.38	-	981.35	14.17	128.07	113.42	1,237.39
As at 31.03.2015	72.94	3,593.89	1,652.25	48,679.55	740.16	1,730.50	682.16	57,151.46
Depreciation								
As at 01.04.2013	-	1,180.25	1,045.38	24,419.40	343.36	972.42	219.97	28,180.78
Charge for the year	-	76.89	71.72	1,755.39	31.26	65.93	62.39	2,063.57
Deductions	-	0.11	=	743.88	4.58	7.02	60.19	815.79
As at 31.03.2014	-	1,257.03	1,117.10	25,430.91	370.03	1,031.32	222.17	29,428.56
Charge for the year	-	71.14	24.65	1,247.40	56.31	174.46	99.63	1,673.59
Charged to Reserves due to implementation of Schedule II of the Companies Act 2013	-	125.05	127.29	295.58	7.83	129.10	I	684.85
Deductions	-	0.38	-	909.90	9.08	125.84	60.81	1,106.01
As at 31.03.2015	_	1,452.84	1,269.04	26,063.99	425.09	1,209.05	261.00	30,680.98
Net block								
As at 31.03.2015	72.94	2,141.04	383.21	22,615.56	315.07	521.45	421.16	26,470.48
As at 31.03.2014	72.94	1,945.27	383.49	19,729.72	296.48	652.37	397.15	23,477.44



* Additions to building during the year Nil (31st March, 2014 :: ₹ 17.50 lacs) constructed / erected on rented land.

9 (a) Intangible assets

₹ in lacs

Particulars	Software	Total
Gross block		
As at 31.03.2013	785.91	785.91
Additions	143.91	143.91
Disposals	-	_
As at 31.03.2014	929.82	929.82
Additions	104.57	104.57
Disposals	-	-
As at 31.03.2015	1,034.39	1,034.39
Amortization		
As at 31.03.2013	785.01	785.01
Charge for the year	6.10	6.10
Disposals	-	-
As at 31.03.2014	791.11	791.11
Charge for the year	113.23	113.23
Deductions	-	_
As at 31.03.2015	904.35	904.35
Net block		
As at 31.03.2015	130.04	130.04
As at 31.03.2014	138.70	138.70

10. Investments

Particulars	31st March, 2015	31st March, 2014
Non-Current Investments Trade Investments (valued at cost, unless stated otherwise)		
Unquoted equity instruments Investment in subsidiaries		
2,06,74,162 (31st March, 2014:: 2,06,74,162) Equity shares of ₹ 10/– each fully paid–up of Zuari Agri Sciences Limited (formerly known as Zuari Seeds Limited)	2,067.60	2,067.60
1,53,50,000 (31st March, 2014:: 1,53,50,000) Equity shares of ₹ 10/– each fully paid–up of Zuari Fertilisers and Chemicals Limited	1,535.00	1,535.00
Investment in Joint Ventures		
17,98,16,228 (31st March, 2014:: 17,98,16,228) Equity shares of ₹ 10/– each fully paid–up of Zuari Maroc Phosphates Private Limited (Formerly known as Zuari Maroc Phosphates Limited)	17,981.62	17,981.62
34,57,501 (31st March, 2014:: 34,57,501) Equity shares of ₹ 10/– each fully paid–up of Zuari Rotem Speciality Fertilizers Limited	345.75	345.75

₹ in lacs

Particulars	31st March, 2015	31st March, 2014
1,90,35,000 (31st March, 2014:: 1,89,75,000) Equity shares of USD 1/– each fully paid of MCA Phosphate Pte. Limited	10,247.37	10,210.22
Unquoted preference shares Investment in subsidiaries		
75,00,000 (31st March, 2014:: 75,00,000) 12% Redeemable preference shares of ₹ 10/- each fully paid-up of Zuari Agri Sciences Limited (formerly known as Zuari Seeds Limited).	750.00	750.00
Total	32,927.34	32,890.19
Aggregate Amount of unquoted Investments	32,927.34	32,890.19
Total	32,927.34	32,890.19

- (a) The Company has invested a sum of ₹ 2,067.60 lacs (31st March, 2014 :: ₹ 2067.60 lacs) in the equity shares and ₹ 750.00 lacs (31st March, 2014 :: ₹ 750.00 lacs) in Preference shares of Zuari Agri Sciences Limited (formerly known as Zuari Seeds Limited). Further, the Company has receivables of ₹ 843.60 lacs (31st March, 2014 :: ₹ 854.28 lacs) by way of loans, interest and trade advances. The Company has promised to provide continuous financial support. The said preference shares shall be redeemable on the expiry of ten years from the date of allotment with an option to the company / preference shareholders to redeem the same any time earlier. In the event of liquidation of the company, the holders of preference shares will have priority over equity shares in the payment of dividend and repayment of capital. As per the latest audited financial statements of this subsidiary, accumulated losses of this subsidiary has resulted in erosion of its net worth substantially. The above being in the nature of long term strategic investment and also in view of the projected profitable operations of the above company, management is of the view that the provision for diminution in the value of these investments is not required to be made there against.
- (b) The Company has invested a sum of ₹ 1,535.00 lacs (31st March, 2014 :: ₹ 1,535.00 lacs) in the equity shares of Zuari Fertilisers and Chemicals Limited (ZFCL). The net worth of the subsidiary company (ZFCL) is fully eroded as its accumulated loss as at the reporting date stands at ₹ 3,625.97 lacs as against the shareholders' fund of ₹ 1,535.00 lacs. The subsidiary company (ZFCL) has also incured net loss of ₹ 2,380.49 lacs during the year. Further, based on the future profitability projections, the management of the said subsidiary (ZFCL) is hopeful that the company would be in a position to generate positive cash flows and profits in the near future. Considering the above, the financial statements of the subsidiary have been drawn up on going concern assumption, which is appropriate in the opinion of the management of the subsidiary (ZFCL).
- (c) The Company has invested in the equity shares of Zuari Rotem Speciality Fertilizers Limited. After the lock–in period which got over on November 2012, the Company may transfer its shares only after the joint venturer has been granted the right of first refusal.
- (d) The Company had invested ₹ 37.15 lacs in the equity shares of MCA Phosphate Pte.Limited by acquisition of 60,000 fully paid equity shares of USD 1/- each in the current year.
- (e) The Company had converted intercorporate deposit of ₹ Nil (31st March, 2014 ₹ 750 lacs) given to its subsidiary Zuari Agri Sciences Limited (formerly known as Zuari Seeds Limited) into Nil (31st March, 2014 75 lacs) preference shares of ₹ 10 each.
- (f) The Company had converted intercorporate deposit of ₹ Nil (31st March, 2014 ₹ 1305 lacs given to its subsidiary Zuari Fertlisers and Chemicals Limited into Nil (31st March, 2014 130.5 lacs) equity shares of ₹ 10 each.

11. Loans and Advances

Particulars	Non Current		Current	
	31st March, 2015	31st March, 2014	31st March, 2015	31st March, 2014
Capital advances				
Unsecured, considered good				



Notes to financial statements for the year ended 31st March, 2015

Postindos.	Non Current		Current	
Particulars	31st March, 2015	31st March, 2014	31st March, 2015	31st March, 2014
Related Parties (Refer note 38)	692.05		-	-
Others	763.29	1,242.00	_	_
	1,455.34	1,242.00	-	-
Security deposits				
Unsecured, considered good	308.51	339.42	91.38	33.42
	308.51	339.42	91.38	33.42
Loans and advances to related parties (Refer Note 38)				
Unsecured, considered good	31,494.25	2,975.00	3,006.63	15,314.59
	31,494.25	2,975.00	3,006.63	15,314.59
Advances recoverable in Cash or Kind				
Unsecured, considered good	1,098.27	1,500.00	1,188.35	2,120.82
	1,098.27	1,500.00	1,188.35	2,120.82
Other Loans and Advances				
Secured, considered good				
Loans to employees (secured)	41.95	64.29	18.83	26.83
Unsecured, considered good				
Loans to employees	126.91	170.09	36.81	47.84
Prepaid expenses	0.68	-	298.16	370.84
Advance income tax (net of provision for income tax)	1,932.66	1,602.24	-	-
VAT credit receivable	-	-	123.05	121.92
MAT credit entitlement	837.14	143.75	-	-
Balances with customs, port trust and excise authorities	_	_	12.00	3.85
	2,939.34	1,980.37	488.85	571.28
Total	37,295.71	8,036.79	4,775.21	18,040.11
Loans to employees include				
Due from Managing Director of the Company	13.20	18.00	4.80	4.80

⁽i) The Company has till date recognised ₹ 837.14 lacs (Previous year ₹ 143.75 lacs) as Minimum Alternate Tax (MAT) credit entitlement which represents that portion of the MAT Liability, the credit of which would be available based on the provision of Section 115JAA of the Income Tax Act, 1961. The management based on the future profitability projections and also profit earned during the year is confident that there would be sufficient taxable profits in future which will enable the Company to utilize the above MAT credit entitlement.

(ii) Provision for Tax

₹ in lacs

Particulars	31st March, 2015	31st March, 2014
Provision for Tax	429.69	404.54
Less : MAT credit entitlement	429.69	143.75
Total	-	260.79

12. Other Assets

₹ in lacs

Particulars	Non Current		Current	
Particulars	31st March, 2015	31st March, 2014	31st March, 2015	31st March, 2014
Interest accrued on loans, advances and deposits	0.20	0.02	6.81	6.92
Interest receivable from subsidiaries on loans	-	-	225.19	259.98
Interest receivable from customers	_	-	2,046.25	946.63
Interest accrued on loans to employees	88.89	104.18	14.02	17.02
Claim receivable	_	-	4,156.42	411.81
Claim for Entry Tax receivable	-	-	760.46	-
Accrued service income				
– From related parties (Refer Note 38)	404.50	606.74	202.25	202.25
- Others	-	-	_	46.53
Unamortised Premium on forward contracts*	_	-	2,654.57	2,223.90
	493.59	710.94	10,065.97	4,115.04
Non current bank balances	0.85	0.85	-	-
	0.85	0.85	_	-
Total	494.44	711.79	10,065.97	4,115.04

^{*} The Unamortised Foreign Exchange Premium on Outstanding Forward Exchange Contracts is being carried forward to be charged to the statement of Profit and Loss of subsequent year

Interest accrued on employee's loan include amount due from officers of the Company ₹ 9.14 lacs [(including ₹ 8.76 lacs from the Managing Director of the Company (31st March, 2014 :: ₹ 7.42 lacs)],(31st March, 2014 :: ₹ 9.48 lacs).

13. Inventories (valued at lower of cost and net realisable value)

Particulars	31st March, 2015	31st March, 2014
Raw materials [includes material in transit ₹ 7,485.74 lacs and includes material lying with others ₹ Nil) (31st March, 2014 :: includes in transit ₹ 4628.20 lacs and lying with others ₹ Nil)]	18,661.10	9,047.54
Packing materials [includes material lying with others ₹ 60.61 lacs (31st March, 2014:: ₹ 81.31 lacs]	458.03	590.05
Work-in-progress	2,762.76	2,526.99



₹ in lacs

Particulars	31st March, 2015	31st March, 2014
Finished goods [(includes material lying with others ₹ Nil (31st March, 2014 :: ₹ 168.59 lacs)]	6,917.94	6,881.81
Traded goods [includes material in transit ₹ 15,425.20 lacs and includes material lying with others ₹ 338.80 lacs (31st March, 2014 :: includes material in transit ₹ 5746.18 lacs and includes material lying with others ₹ 728.41 lacs)]	22,474.03	31,552.82
Fuel Oil	247.31	347.47
Stores and spares	4,269.85	4,957.45
Total	55,791.02	55,904.13

14. Trade receivables

₹ in lacs

Particulars	Cur	Current		
railiculais	31st March, 2015	31st March, 2014		
Trade receivables outstanding for a period exceeding six months from the date they are due for payment				
Secured, considered good	677.88	718.12		
Unsecured, considered good [(including subsidy receivable ₹ 5,856.77 lacs (31st March, 2014:: ₹ 23,379.77 lacs)]	11,792.90	38,722.00		
Unsecured, considered doubtful	47.31	47.31		
	12,518.09	39,487.43		
Less : Provision for doubtful debts	47.31	47.31		
(A)	12,470.78	39,440.12		
Other receivables				
Secured, considered good	3,115.52	3,511.20		
Unsecured, considered good [(including subsidy receivable ₹ 1,91,138.07 lacs (31st March, 2014:: ₹ 1,84,768.39 lacs)]	2,49,573.83	2,43,308.53		
(B)	2,52,689.35	2,46,819.73		
Total	2,65,160.13	2,86,259.85		

15. Cash and bank balances

Particulars		Non Current		Current	
	raiticulais	31st March, 2015	31st March, 2014	31st March, 2015	31st March, 2014
Cash and cash equivalents					
a.	Balances with banks				
	– On Current accounts	-	=	13.60	126.38
	- On Unpaid dividend accounts	-	=	14.62	9.62
b.	Cash on hand	-	-	1.51	0.85
c.	Cheque on hand	-	-	66.28	46.41
		-	_	96.01	183.26

₹ in lacs

Particulars		Non Current		Current	
	raiticulais	31st March, 2015	31st March, 2014	31st March, 2015	31st March, 2014
Other bank balances					
	Deposits with original maturity for more than 12 months (pledged with sales tax authorities ₹ 0.85 lac 31st March, 2014 :: ₹ 0.85 lac)		0.85	-	-
Tota	al	0.85	0.85	_	-
Am	ount disclosed under non current assets	(0.85)	(0.85)	-	_
Tota	I	_	=	96.01	183.26

16. Revenue from operations

Particulars	31st March, 2015	31st March, 2014
Revenue from operations		
Sale of products*		
Finished products	3,73,021.96	3,40,169.09
Traded products	1,79,135.26	1,78,521.19
Other operating revenues		
Scrap sales	217.59	168.45
Revenue from operations (gross)	5,52,374.81	5,18,858.72
Less : Excise duty	1,613.67	1,268.98
Revenue from operations (net)	5,50,761.14	5,17,589.74
Details of products sold		
Finished Products sold:		
Urea	1,56,878.10	1,76,263.71
Complex fertilisers of the grades:		
18:46:0	56,031.55	17,011.54
10:26:26	1,20,524.56	95,296.77
12:32:16	13,568.91	17,497.02
19:19:19	25,350.45	29,015.55
20:20:0:13	17.32	2,264.69
CO2	-	21.48
SSP	651.07	2,798.32
	3,73,021.96	3,40,169.08
Traded Products sold:		
MOP	79,140.30	53,057.20



Notes to financial statements for the year ended 31st March, 2015

₹ in lacs

Particulars	31st March, 2015	31st March, 2014
DAP	77,919.84	96,838.40
SSP	254.11	816.31
Complex Fertilisers	(47.67)	5,476.57
Speciality Fertilisers	9,705.01	9,236.57
Pesticides	10,476.88	5,732.23
Seeds	398.79	656.66
Ammonia	-	1,196.81
Phosphoric Acid	1,288.00	5,510.44
Total	1,79,135.26	1,78,521.19

- a. Sales of Finished Product and Traded Products include government subsidies. Subsidies include ₹ 513.92 lacs (31st March, 2014 :: ₹ 203.26 lacs) in respect of earlier years, notified during the year.
- b. Subsidy for Urea has been accounted based on Stage III parameters of the New Pricing Scheme and other adjustments as estimated in accordance with the known Policy parameters in this regard. The stage III of New Pricing Scheme which was operational for the period 1st October, 2006 to 31st March, 2010 was extended on provisional basis. Department of Fertilisers have notified on 2nd April, 2014, modified NPS-III for existing urea units for a period of one year ending March, 2015.
- c. Excise duty on sales amounting to ₹ 1,613.67 lacs (31st March, 2014 :: ₹ 1,268.98 lacs) has been reduced from sales in statement of profit and loss and excise duty on increase / decrease in stock amounting to (₹ 4.38 lacs) (31 March, 2014 :: ₹ 28.80 lacs) has been considered as other expense in financial statements.

17. Other income

Particulars Particulars	31st March, 2015	31st March, 2014
Interest Income on		
Bank deposits	4.33	0.07
Intercorporate loans	1,922.14	1,625.91
Overdue debtors, employee loans etc.	1,198.15	12.03
Dividend Income on		
Current investments	42.07	42.78
Rent received	8.78	7.66
Service Income - staff deployment and other supports	166.45	1,937.36
Excess provision / unclaimed liabilities / unclaimed balances written back	153.36	170.48
Profit on sale of current investments	_	1.18
Profit on disposal of fixed assets (net)	361.99	=
Foreign exchange variation (net)	740.60	=
Miscellaneous income	271.94	599.05
Total	4,869.81	4,396.52

18. Cost of raw materials consumed :

₹ in lacs

Particulars	31st March, 2015	31st March, 2014
Opening Stocks	9,047.54	22,454.72
Add : Purchases	2,78,463.09	2,22,456.64
Add: Transfer of Stock for captive consumption	5,145.77	_
Less: Inventory at the end of the year	18,661.10	9,047.54
Cost of raw materials consumed	2,73,995.30	2,35,863.82
Details of raw materials consumed		
Natural Gas	1,00,092.47	94,895.40
Naphtha	-	9,900.33
Phosphoric acid	91,007.03	59,355.31
Muriate of potash	39,373.19	41,090.88
Ammonia	31,492.46	21,330.64
Purchased urea	5,590.18	6,403.94
DAP	5,190.83	ı
Rock phosphate	0.85	1,641.34
Other raw materials	1,248.29	1,245.98
Total	2,73,995.30	2,35,863.82
Details of inventory: Raw materials		
Phosphoric acid	12,140.73	2,375.33
Muriate of potash	4,425.41	6,336.33
Ammonia	29.34	31.99
Purchased urea	1,843.20	126.60
Rock phosphate	-	1.42
Other raw materials	222.42	175.87
Total	18,661.10	9,047.54

19. Details of purchase of traded products :

Particulars	31st March, 2015	31st March, 2014
Traded products purchase details		
Traded fertilisers:		
DAP	69,138.80	1,01,129.11
MOP	62,146.42	55,722.14
SSP	246.22	758.67
Complex Fertilisers	28.53	5,192.23
Speciality Fertilisers	8,803.13	6,069.62



₹ in lacs

Particulars	31st March, 2015	31st March, 2014
Pesticides	8,906.89	5,790.82
Seeds	(20.64)	(35.39)
Ammonia	-	1,132.35
Phosphoric Acid	1,273.97	2,629.65
Total	1,50,523.32	1,78,389.20

20. (Increase) / Decrease in inventories

₹ in lacs

Particulars	31st March, 2015	31st March, 2014	(Increase)/decrease
Inventories at the end of the year			
Finished goods	6,917.94	6,881.81	(36.13)
Traded goods	22,474.03	31,552.82	9,078.79
Work-in-progress	2,762.76	2,526.99	(235.77)
	32,154.73	40,961.62	8,806.89
Inventories at the beginning of the year			
Finished goods	6,881.81	14,773.31	7,891.50
Traded goods	31,552.82	11,161.94	(20,390.88)
Work-in-progress	2,526.99	2,219.30	(307.69)
Less : Captive consumption	(5,145.77)	-	5,145.77
	35,815.85	28,154.55	(7,661.30)
Total	3,661.12	(12,807.07)	

Details of Inventory

Particulars	31st March, 2015	31st March, 2014
Finished Goods		
Urea	3,103.84	1,819.92
18:46:00	1,981.50	1,362.32
10:26:26	895.69	2,146.73
12:32:16	52.41	244.04
19:19:19	884.48	668.05
Others	0.02	640.75
Total	6,917.94	6,881.81
Traded Goods		
DAP	11,251.16	17,209.61
MOP	8,012.79	10,964.26
Complex Fertilisers	194.89	241.30
Speciality Fertilisers	1,650.06	1,230.97

₹ in lacs

Particulars	31st March, 2015	31st March, 2014
Pesticides	459.49	551.77
Seeds	905.64	1,354.91
Total	22,474.03	31,552.82
Work in Progress		
Ammonia	2,762.76	2,526.99
Total	2,762.76	2,526.99

21. Employee benefit expense

₹ in lacs

Particulars	31st March, 2015	31st March, 2014
Salaries, wages and bonus	5,978.29	5,738.14
Contribution to provident and other funds	765.48	721.89
Gratuity (Refer note 42 A)	179.46	-
Staff welfare expenses	1,324.95	1,309.76
Total	8,248.18	7,769.79

22. Other expenses

Particulars	31st March, 2015	31st March, 2014
Consumption of packing materials	4,152.98	3,851.57
Stores and spares consumed	1,588.77	756.38
Power, fuel and water	39,623.91	38,982.87
Bagging and other contracting charges	2,125.88	2,268.16
Outward freight and handling	27,979.45	25,864.76
Rent	1,632.86	2,338.29
Lease rentals	550.32	176.88
Rates and taxes	295.25	49.74
Insurance	620.52	686.50
Repairs and maintenance		
Buildings	576.61	496.76
Plant & machinery	3,705.87	3,359.49
Others	343.59	434.83
Payment to statutory auditors (Refer details below)	82.94	87.11
Cash rebate	382.17	274.93
Excise duty on Increase/(Decrease) on inventory	(4.38)	28.80
Subsidy claims written off	149.67	28.43



Notes to financial statements for the year ended 31st March, 2015

₹ in lacs

Particulars	31st March, 2015	31st March, 2014
Business support services	226.34	-
Loss on disposed fixed assets (net)	-	96.61
Premium on forward exchange contract amortized	4,198.03	2,846.27
Foreign exchange variation (net)	-	4,843.88
Donation	21.00	-
CSR expenditure (Refer Note No. 53)	9.64	-
Miscellaneous expenses	3,801.97	3,316.49
Total	92,063.39	90,788.75
Payments to statutory auditors		
As statutory auditors		
Audit fees	26.57	26.57
Tax audit fee	6.92	5.47
Limited review fees	9.27	9.27
In other capacity		
Certification fees, etc.	36.47	42.75
Reimbursement of expenses	3.71	3.05
Total	82.94	87.11

23. Depreciation and amortisation expense

₹ in lacs

Particulars	31st March, 2015	31st March, 2014
Depreciation of tangible assets	1,673.59	2,063.57
Amortization of intangible assets	113.23	6.10
Total	1,786.82	2,069.67

24. Finance costs

Particulars	31st March, 2015	31st March, 2014
Interest expense [including interest on income tax ₹ 5.09 lacs (31st March, 2014 :: ₹ (94.44) lacs)]	16,169.57	16,393.58
Exchange difference to the extent considered as an adjustment to borrowing cost	6,586.07	9,317.98
Bank charges	524.56	335.13
Total	23,280.20	26,046.69

25. Exceptional Items

₹ in lacs

Particulars	31st March, 2015	31st March, 2014
Income		
Profit on sale of Freehold land (Refer Note 48)	-	(16,353.19)
	-	(16,353.19)
Expenses		
Compensation paid to contract labour	-	1,633.04
Voluntary Retirement Scheme payment to employees	-	119.92
Exchange variation (attributable to the sharp depreciation of rupee)	-	6,395.90
	-	8,148.86
Total	-	(8,204.33)

26 (a) Contingent liabilities not provided for:

	Particulars	Year Ended 31st March, 2015	Year Ended 31st March, 2014
I	Demand Notices received from Income Tax Authorities*		
	i Demand in respect of Asst.Year 2012–2013 for which an appeal is pending with CIT (Appeals)	1,550.66	-
Ш	Demand Notices received from Sales tax authorities*		
	i Demand notice from Commercial Tax Department, Jaipur towards non submission of "F Form" for the year 2010–11, 2011–12 and 2012–13	124.23	49.84
	ii Demand notice from Commercial Tax Department, Jaipur towards Excess Input Tax Credit availed for the year 2011–12.	22.33	22.33
III	Demand notice from Customs department, Mumbai towards non eligibility of exemption under notification no. 04/06–CE dt 01/03/2006(as amended by notification no. 4/2011–CE dt. 01/03/2011) towards Counter-Vailing Duty (CVD) for the imports at Navasheva port for the period 24.3.2011 to 02.12.2011. Appeal filed with West Zonal Branch of the Customs, Excise and Service Tax Appellate Tribunal at Mumbai for waiver of pre-deposit and penalty.	26.10	26.10
IV	Demand notice from Customs Department, Chennai towards denial of import of MOP at concessional rate of duty for the period 01.04.2001 to 28.02.2006. Appeal filed with South Regional branch of the Customs, Excise and Service Tax Appellate Tribunal at Bangalore for waiver of pre–deposit and stay of impugned order.	284.74	284.74
V	Demand notice from Customs Department, Chennai towards denial of import of MOP at concessional rate of duty for the period 2002–03 and 2003–04. Appeal filed with South Regional branch of the Customs, Excise and Service Tax Appellate Tribunal at Bangalore for waiver of pre–deposit and stay of impugned order.	148.28	148.28
VI	Customs Duty Differential on finalised Bill of Entries–Dharamatar Port–Order by Deputy Commissioner of Customs(P) Alibaug Division	67.37	_



Notes to financial statements for the year ended 31st March, 2015

₹ in lacs

	Particulars	Year Ended 31st March, 2015	Year Ended 31st March, 2014
VII	The Company had a long term agreement for supply of water with Public Works Dept. (PWD), Government of Goa (GOG) dated October 20, 2006 which is valid upto March, 31, 2016. Since PWD was not able to supply the daily required quantity of 10,000 M3, the Company had entered into another agreement on March, 28, 2014 with Water Resource Deptt (WRD), Govt of Goa. Consequently, the Company had made representation for revision in the Contract with PWD, GOG for revision of minimum daily quantity from 8500 M3 to 1500 M3 effective 1st May, 2014, however in absence of revision in agreement PWD, GOG has continued with raising invoices with daily minimum quantity of 8500 M3. The Company is given to understand that proposal for revision of the agreement with PWD, GOG is in active consideration, hence Company has been paying them monthly for minimum quantity of 1500 M3.	771.54	-
VIII	Claim against the Company not acknowledged as debt.*	151.17	151.17

- * Based on discussions with the solicitors/ favorable decisions in similar cases/ legal opinions taken by the Company, the management does not expect these claims to succeed and hence, no provision there against is considered necessary.
- 26 (b) Aggregate amount of guarantees issued by the Banks to various government authorities and others are secured by a charge created by way of hypothecation on the current assets, both present and future, wherever situated pertaining to the Company and the Company's present and future book debts outstanding, moneys receivable, claims, bills, contracts, engagements, rights and assets ₹ 17,430.38 lacs (Previous year ₹ 8,126.74 lacs).
- 26 (c) The Company has given a letter of Comfort to Ratnakar Bank Limited for the purpose of facilitating the loans of ₹ 2,000.00 lacs (Previous year ₹ 5,000.00 lacs) taken by Gobind Sugar Mills Limited.
- 26 (d) Guarantee issued by the Ratnakar Bank Limited of ₹ 3,075 lacs in favour of ICICI Securities Limited for the purpose of compliance with the provisions of Securities and Exchange Board of India (Substantial Acquisition of Shares and Takeovers) Regulations for making public offer to the shareholders of Mangalore Chemicals & Fertilisers Limited.
- 26 (e) The Company is involved in various litigations, the outcomes of which are considered probable, and in respect of which the Company has made aggregate provisions of ₹ 205.20 lacs as at March, 31, 2015.
- 26 (f) The Company is involved in various litigations, the adverse outcomes of which are considered remote by the Company, and in respect of which the Company has not made any provisions aggregating to of ₹ 598.42 lacs as at 31st March, 2015.
- 26 (g) As on March, 31, 2015 the Company has an outstanding corporate guarantee o ₹ 1100.00 lacs (previous year ₹ NIL) issued in favour of banks on behalf of Zuari Agri Sciences Limited.

27. Estimated amount of contracts remaining to be executed not provided for

₹ in lacs

Particulars	Year Ended 31st March, 2015	Year Ended 31st March, 2014
Estimated amount of contracts remaining to be executed on capital account not provided for	4,336.31	4,452.78

28. Value of imports on CIF basis are in respect of

Particulars	Year Ended 31st March, 2015	Year Ended 31st March, 2014
Raw Materials	1,63,230.68	1,20,306.30
Spare Parts	200.49	289.89
Capital goods	749.93	1,996.79
Traded goods	1,26,173.08	1,53,756.52

29. (a) Imported and indigenous raw materials consumption

₹ in lacs

Particulars	%	Year ended 31st March, 2015	%	Year ended 31st March, 2014
Indigenously obtained	36.99%	1,01,340.77	41.17%	97,113.88
Imported	63.01%	1,72,654.53	58.83%	1,38,749.94
Total	100.00%	2,73,995.30	100.00%	2,35,863.82

⁽b) The Company has taken a view that "Stores and Spares" cover only such items as go directly into production, hence disclosure for indigenous and imported stores consumption is not disclosed.

30. Expenditure in foreign currency (on accrual Basis) :

₹ in lacs

Particulars	Year Ended 31st March, 2015	Year Ended 31st March, 2014
Basic engineering design and technical fee	303.23	1,025.50
Travelling expenses	29.38	35.49
Interest expense	595.71	1,319.14
Share transfer fee in case of investments purchased	_	25.25

31. Earning in Foreign Currency (on accrual basis):

₹ in lacs

Particulars	Year Ended 31st March, 2015	Year Ended 31st March, 2014
Prepayment Discount	140.43	335.89
Market Development Income	-	1,651.39
Claim Receivable	-	20.78

32. Remittances in foreign currency in respect of dividend :

₹ in lacs

Particulars	Year Ended 31st March, 2015	Year Ended 31st March, 2014
Period to which it relates	1st April, 2013 to 31st March, 2014	1st April, 2012 to 31st March, 2013
Number of non-resident shareholders	2	2
Number of equity shares held on which dividend was due	74,91,750	74,91,750
Amount remitted (in USD)	3,71,430.34	3,56,806.63
Amount remitted (₹ in lacs)	224.75	224.75

The above information pertains to those non-resident shareholders where direct remittances have been made by the Company.



Notes to financial statements for the year ended 31st March, 2015

33. Particulars of Foreign Currency Exposures:

i) Forward Contracts outstanding as at the Balance Sheet Date:

Details of derivatives	31st March, 2015	31st March, 2014	Purpose
Buy (Amount in USD)	24,57,27,161	20,60,62,361	To hedge the purchases of raw materials, traded goods and buyers credit

ii) Unhedged foreign currency exposures as at the Balance Sheet date:

Particulars		31st March, 2015	31st March, 2014
Accrued Interest	USD	158,538.77	868.00
Accrued interest	₹ in lacs	99.09	0.52
Trada Davablea	USD	32,124,984.70	11,292,371.51
Trade Payables	₹ in lacs	20,078.12	6,765.80
Claima Dagairebla / (Davabla)	USD	534,969.52	8,482,610.50
Claims Receivable / (Payable)	₹ in lacs	334.36	5,082.36
	Exchange Rate	1 USD = 62.5000 INR	1 USD = 59.9150 INR 1 EURO = 82.6850 INR

34. Managerial Remuneration

₹ in lacs

Particulars	Year Ended 31st March, 2015	Year Ended 31st March, 2014
Salary	195.75	185.98
Contribution to Provident fund and Superannuation fund	21.63	19.89
Perquisites	12.18	12.48
Total	229.56	218.35

^{*} As the liabilities of gratuity and leave encashment are provided on an actuarial basis for the Company as a whole, the amounts pertaining to the directors are not included above.

35. Following are the details of loans and advances given to subsidiaries and associates in which directors are interested:

Sr. No.	Particulars Name of the entity C		Balance outstanding as on 31st March, 2015	Maximum amount outstanding during the year
1	Loans and advances in the nature of loans to subsidiaries	Zuari Agri Sciences Limited (formerly known as Zuari Seeds Limited)	750.00 (750.00)	750.00 (1,500.00)
		Zuari Fertilizers and Chemicals Limited	21,799.25 (14,828.25)	21,799.25 (16,383.25)

₹ in lacs

Sr. No.	Particulars	Name of the entity	Balance outstanding as on 31st March, 2015	Maximum amount outstanding during the year
2	Loans and advances in the nature of Loans where there is no repayment schedule or repayment is beyond seven years	-	Nil (Nil)	Nil (Nil)
3	Loans and advances in the nature of loans where there is no interest or interest is below Section 372A of the Companies Act, 1956.	-	Nil (Nil)	Nil (Nil)
4	Loans and advances in the nature of loans to firms / companies in which directors are interested	-	Nil (Nil)	Nil (Nil)
5	Investments by the loanees in the shares of the Company or any of its subsidiaries	-	Nil (Nil)	Nil (Nil)

36. Information in respect of Joint Ventures:

₹ in lacs

S. No	Particulars	Zuari Maroc Phosphates Private Limited (formerly known as Zuari Maroc Phosphates Limited) (Consolidated) Zuari Rotem Speciality Fertilizers Limited Pte.Limited			own as Zuari			
		(Aud	ited)	(Aud	ited)	(Unaudited)		
1	Proportion of ownership interest	50	0%	50)%	30% (w.e.f.27	7 th March,'14)	
2	Country of incorporation	Inc	dia	Inc	dia	Singa	apore	
3	Accounting period ended	31st March, 2015	31st March, 2014	31st March, 2015	31st March, 2014	31st March, 2015	31st March, 2014	
4	Assets	1,97,236.25	1,98,888.80	1,879.04	1,498.91	10,772.98	9,561.31	
5	Liabilities	1,26,088.19	1,29,904.74	1,441.03	1,132.70	11.9	11.31	
6	Revenue	2,12,307.16	2,16,265.07	3,294.36	3,294.36 1,876.73		-	
7	Depreciation & Amortization	1,684.27	1,237.12	59.43	59.43 41.02		-	
8	Other expenses	2,08,628.68	2,21,726.73	3,167.20	2,011.18	-	-	
9	Profit before tax	1,994.22 (6,698.77)		67.73	(175.46)	-	-	
10	Contingent Liabilities	18,652.67 18,352.06		0.61 0.61		-	-	
11	Capital Commitments	17,248.88	14,724.07	-	-	-	-	

The above details represent proportionate amount of the Company's share in the Joint Ventures.

Notes to financial statements for the year ended 31st March, 2015

37. Segmental Information

Primary Segment

The Company is engaged in the manufacture, sale and trading of fertilizers and seeds which, in the context of Accounting Standard 17 (Segmental Information) notified by Companies (Accounting Standard) Rules, 2006 (as amended), is considered as the only business segment. Accordingly, no separate segmental information has been provided herein.

Secondary Segment – Geographical Segment

The Company operates in India and therefore caters to the needs of the domestic market. Therefore, there is only one geographical segment and hence, segment information is not required to be disclosed.

38. Related Party disclosures under Accounting Standard - 18

The list of related parties as identified by the management is as under:

A. Related parties where control exists:

- . Subsidiaries of the Company:
 - (1) Zuari Agri Sciences Limited (formerly known as Zuari Seeds Limited)
 - (2) Zuari Fertilisers and Chemicals Limited

B. Related parties with whom transactions have taken place during the year:

- I. Enterprises in respect of which Company is an associate:-
 - (1) Zuari Global Limited
 - (2) Indian Furniture Products Limited
 - (3) Soundaryaa IFPL Interiors Limited (subsidiary of Indian Furniture Products Limited w.e.f. 04th December, 2014)
 - (4) Simon India Limited
 - (5) Zuari Management Services Limited
 - (6) Zuari Infraworld India Limited (formerly known as Adventz Infraworld India Limited)
 - (7) Zuari Infra Middle East Limited (subsidiary of Zuari Infraworld India Limited w.e.f. 10th September,2014)
 - (8) Globex Limited
 - (9) Zuari Investments Limited
 - (10) Zuari Insurance Brokers Limited Subsidiary of Zuari Investments Limited
 - (11) Zuari Commodity Trading Limited Subsidiary of Zuari Investments Limited
 - (12) Zuari Financial Services Limited Subsidiary of Zuari Investments Limited up to 14th January 2015 and thereafter wholly owned subsidiary of Zuari Global Limited
 - (13) Gobind Sugar Mills Limited (Subsidiary of Zuari Investments Limited w.e.f 25th August 2014)
 - (14) Zuari Indian Oiltanking Private Limited (formerly known as Zuari Indian Oil Tanking Limited)—Joint Venture of Zuari Global Limited
 - (15) Gulbarga Cements Limited (Joint Venture of Zuari Global Limited up to 12th January ,2015)
 - (16) Style Spa Furniture Limited (merged with Indian Furniture Products Limited w.e.f. 09th May 2014)

- II. Joint Ventures of the Company:
 - (1) Zuari Maroc Phosphates Private Limited (formerly known as Zuari Maroc Phosphates Limited)
 - (2) Paradeep Phosphates Ltd. Subsidiary of Zuari Maroc Phosphates Private Limited (formerly known as Zuari Maroc Phosphates Limited)
 - (3) Zuari Rotem Speciality Fertilizers Limited
 - (4) MCA Phosphates Pte. Limited
- III. Key Management Personnel
 - (1) Mr. N. Suresh Krishnan Managing Director (up to 31st March, 2015)
 - (2) Mr. Akshay Poddar Executive Director (up to 19th December 2014)
- IV. Relatives of Key Management Personnel of the Company
 - (1) Mr. S. K. Poddar (Father of Mr. Akshay Poddar)
- V. Enterprise owned or significantly influenced by managing personnel or their relatives.
 - (1) Gobind Sugar Mills Limited.

 This space has been intentionally left blan	k



Notes to financial statements for the year ended 31st March, 2015

Related Party Transaction as per Accounting Standard 18 for Zuari Agro Chemicals Limited

Following transactions were carried out with related parties in the ordinary course of business for the Year ended 31st March, 2015

		2014 15						₹ In lacs			
				2014–15	Enterprises		2013–14				
SI. No.	Transaction details	Subsi– diaries	Joint Ventures	Enterprises having Significant Influence	owned or significantly influenced by key management personnel or their relatives	Key Manage— ment Personnel	Subsi– diaries	Joint Ventures	Enterprises having Significant Influence	Enterprises owned or significantly influenced by key management personnel or their relatives	Key Manage— ment Personnel
1	Payment made on their behalf										
	– Zuari Agri Sciences Limited*	1.12	_	_	_	_	0.02	_	_	_	_
	Zuari Management Services Limited	_	-	4.54	_	-	_	_	3.85	_	_
	Zuari Maroc Phosphates Private Limited**	_	_	_	_	_	_	0.05	_	_	_
	– Paradeep Phosphates Limited	-	75.69	-	-	-	-	82.78	_	-	_
	– Zuari Infraworld India Limited	-	-	_	-	-	_	_	5.28	_	_
	– Zuari Rotem Speciality Fertilizers Limited	-	0.22	-	-	-	-	0.63	-	-	-
	– Zuari Investment Limited	-	_	2.87	-	_	_	_	1.42	_	-
	— Zuari Fertilisers and Chemicals Limited	22.86	-	_	-	_	8.09	-	_	-	-
	— Gobind Sugar Mills Limited	-	-	0.24	-	-	-	-	-	-	-
	- Globex Limited	-	-	_	-	-	-	-	9.33	-	_
	- Simon India Limited	-	-	0.30	-	-	-	-	2.27	_	1
	- Indian Furniture Products Limited	_	-	0.05	-	-	-	-	0.07	_	_
	- Gulbarga Cement Limited	_	_	0.01	_	_	_	_	_	_	_
	– Zuari Global Limited	_	-	82.00	_	1	ı	-	19.70	_	_
2	Payment made on our behalf										
	– Zuari Agri Sciences Limited*	9.35	-	_	_	_	_	_	_	-	-
	– Paradeep Phosphates Limited	_	9.22	-	-	_	_	7.23	-	-	-
	– Zuari Fertilisers and Chemicals Limited	0.69	-	_	_	-	0.71	_	_	-	-
	– Zuari Global Limited	_	_	7.50	-	_	_	_	1.34	-	-
	– Simon India Limited	_	_	0.29	_	_	_	_	0.18	_	_
	– Zuari Management Services Limited	_	_	6.00	_	_	_	_	6.15	_	-
	— Style Spa Furniture Limited***	-	-	_	-	-	-	_	9.16	_	-
	– Indian Furniture Products Limited	-	-	0.03	-	-	-	-	-	-	-
	– Globex Limited	-	-	2.01	-	-	-	-	-	-	_
	– Zuari Investments Limited	_	-	0.01	-	_	-	-	_	-	_
	– Adventz Industries India Limited	-	-	0.02	-	_	-			-	_
3	Material Taken on Swap Basis										
	– Paradeep Phosphates Limited (P205)	_	2,546.47	_	-	_	-	4,713.59	_	-	_
4	Material Given on Swap Basis										
	– Paradeep Phosphates Limited (P205)	_	-	-	-	-	-	7,260.05	_	-	_
5	Purchase of Investments										
	– Zuari Global Limited	_	_	_	-	_	-	_	10,184.96	-	_
6	Service charges paid										
	– Zuari Investments Limited	_	-	-	_	_	-		0.01	_	_

										₹ in lacs	
				2014–15					2013–14		
SI. No.	Transaction details	Subsi– diaries	Joint Ventures	Enterprises having Significant Influence	Enterprises owned or significantly influenced by key management personnel or their relatives	Key Manage– ment Personnel	Subsi– diaries	Joint Ventures	Enterprises having Significant Influence	Enterprises owned or significantly influenced by key management personnel or their relatives	Key Manage— ment Personnel
	– Zuari Management Services Limited	_	_	414.47	_	-	-	_	212.20	_	-
	— Zuari Global Limited	_	_	_	-	-	-	_	15.08	_	-
	– Indian Furniture Products Limited	_	_	_	-	_	-	_	0.81	-	-
	— Gobind Sugar Mills Limited	_	_	_	_	_	-	_	_	44.94	-
	– Zuari Agri Sciences Limited*	226.34	-	_	-	-	-	-	-	-	-
7	Inter–corporate Deposits / Loans/ Advances given										
	Zuari Fertilisers and Chemicals Limited	8,426.00	-	_	-	-	12,266.00	_	-	-	-
	– Indian Furniture Products Limited	_	_	700.00	_	-	-	_	_	-	-
8	Repayment of Inter—corporate Deposits / loans given										
	— Zuari Fertilisers and Chemicals Limited	1,455.00	-	_	-	-	800.00	-	-	-	-
9	Advance given for purchase of shares										
	– Zuari Global Limited	-	-	11,920.00	-	-	-	-	-	-	-
10	Purchase of finished goods										
	– Zuari Agri Sciences Limited*	-	-	_	-	-	174.00	-	_	-	-
	– Zuari Rotem Speciality Fertilizers Limited	-	6,431.21	_	-	-	-	3,162.33	-	-	-
	– Zuari Global Limited	1	_	3,973.74	-	_	_	ı	10,362.63	-	_
	– Zuari Fertilisers and Chemicals Limited	246.22	-	-	-	-	-	ı	-	-	-
11	Purchase Return of finished goods										
	– Zuari Agri Sciences Limited*	20.64	_	_	-	-	209.26	ı	-	-	-
12	Sale of Finished Goods										
	— Gobind Sugar Mills Limited	1	_	_	-	-	-	ı	-	1,005.26	_
	– Zuari Rotem Speciality Fertilizers Limited		192.00								
13	Purchase of Assets										
	— Indian Furniture Products Limited	-	_	68.81	-	-	-	-	1.02	_	_
	— Style Spa Furniture Limited***	-	_	_	-	_	-	-	0.99	-	_
14	Sale of Fixed Assets										
	– Zuari Global Limited	_	-	3.24	-	-	-	-	16,359.32	-	-
15	Interest Paid										
	– Zuari Rotem Speciality Fertilizers Limited	_	12.64	_	-	-	-	42.10	_	-	-
	— Gobind Sugar Mills Limited	-	-	_	-	-	-	-	-	0.01	-
16	Interest Accrued/Received on loan/deposit										
	– Zuari Fertilisers and Chemicals Limited	1,820.89	-	_		_	1,427.59	-	-	-	-
	– Zuari Rotem Speciality Fertilizers Limited	_	12.47	_	-	_	-	-	_	-	-
	– Zuari Agri Sciences Limited*	101.25	-	-	-	-	198.32	_	_	-	-
	— Mr. N. Suresh Krishnan	_		_	-	1.34	_	-	_	-	1.65



Notes to financial statements for the year ended 31st March, 2015

		2014 15					₹ in lacs				
				2014–15	F				2013–14	F.1	
SI. No.	Transaction details	Subsi– diaries	Joint Ventures	Enterprises having Significant Influence	Enterprises owned or significantly influenced by key management personnel or their relatives	Key Manage— ment Personnel	Subsi– diaries	Joint Ventures	Enterprises having Significant Influence	Enterprises owned or significantly influenced by key management personnel or their relatives	Key Manage— ment Personnel
17	Service Income Received										
	– Zuari Fertilisers and Chemicals Limited	124.57	-	-	-	-	118.49	_	-	-	_
18	Management Fees Received										
	– Zuari Management Services Limited	-	-	-	-	-	_	_	20.22	_	_
	– Zuari Global limited	-	-	-	-	-	-	_	31.31	-	_
19	Rent Paid										
П	– Zuari Global Limited	-	-	44.73	-	-	_	_	44.17	_	_
	– Zuari Management Services Limited	-	-	11.69	-	-	-	_	2.63	-	-
	— Gobind Sugar Mills Limited	-	_	-	-	-	_	_	_	1.07	_
20	Conversion of Loan/ICD into Share Capital										
	– Zuari Fertilisers and Chemicals Limited	_	-	_	-	-	1,305.00	_	_	-	_
	– Zuari Agri Sciences Limited *	-	-	-	-	_	750.00	-	-	-	-
21	Allotment of Equity Shares										
	Zuari Fertilisers and Chemicals Limited	-	-	-	-	-	225.00	_	-	-	-
	- Zuari Agri Sciences Limited *	-	-	-	-	-	650.00	-	-	-	-
22	Deposit Received										
	– Gobind Sugar Mills Limited	-	-	-	-	-	_	_	-	0.25	-
23	Rebate Received										
	- Paradeep Phosphates Limited	-	-	-	-	-	-	41.71	-	-	-
	– Zuari Agri Sciences Limited *	_	-	-	-	-	650.00	_	-	_	_
24	Rebate Paid										
	- Paradeep Phosphates Limited	_	-	-	-	_	_	19.75	-	_	_
	– Gobind Sugar Mills Limited	_	-	-	_	ı	-	I	-	20.76	ı
25	Dividend Paid										
	– Zuari Global Limited	_	-	252.35	_	ı	_	ı	252.35	_	-
	- Zuari Management Services Limited	_	_	152.37	-	_	_	_	129.17	_	_
26	Managerial Remuneration										
	– Mr. N. Suresh Krishnan	_	_	_	-	196.16	_	_	_	_	173.47
Щ	— Mr. Akshay Poddar	_	-	-	-	33.39	_	_	-	-	44.88
27	Bank guarantee given on their behalf										
Щ	- Zuari Fertilisers and Chemicals Limited	3,075.00	_	-	-	_	_	_	_	-	_
28	Corporate guarantee given on their behalf										
Щ	– Zuari Agri Sciences Limited *	1,100.00		-	-	-	-	_		-	_
29	Sitting fees Paid										
	– Mr. S.K.Poddar	_	-	_	_	1.85	_	_		-	1.00

^{*} The name of the Company "Zuari Seeds Limited" has been changed to "Zuari Agri Sciences Limited" w.e.f.11th Spetember, 2014.

** The name of the Company "Zuari Maroc Phosphates Limited" has been changed to "Zuari Maroc Phosphates Private Limited" w.e.f.30th March, 2015.

^{***} Style Spa Furniture Limited has been merged with Indian Furniture Products Limited w.e.f.09th May, 2014.

Balance Outstanding for the period ended 31st, March, 2015

₹ in lacs

		2014–15				2012 14					
		<u> </u>		ZU14-13					2013–14		
SI. No.	Transaction details	Subsi– diaries	Joint Ventures	Enterprises having Significant Influence	Enterprises owned or significantly influenced by key management personnel or their relatives	Key Manage— ment Personnel	Subsi– diaries	Joint Ventures	Enterprises having Significant Influence	Enterprises owned or significantly influenced by key management personnel or their relatives	Key Manage— ment Personnel
1	Loan/ ICD Given										
	– Zuari Fertilisers and Chemicals Limited	21,799.25	_	-	_	-	14,828.25	_	_	_	-
	– Zuari Agri Sciences Limited*	750.00	_	-	_	-	720.22	_	-	_	_
	– Mr. N. Suresh Krishnan	_	_	-	-	18.00	_	_	-	-	22.80
	- Paradeep Phosphates Limited	_	_	-	_	_	-	2,546.46	-	_	_
2	As Trade Payables										
	 Zuari Maroc Phosphates Private Limited** 	_	18.68		_	_	_	18.68	_	_	_
	- Zuari Rotem Speciality Fertilizers Limited	_	1,048.84	_	_	-	_	228.19	_	_	_
	 Indian Furniture Products Limited 	_	_	7.66	_	_	_	_	2.09	_	-
	Style Spa Furniture Limited***	_	_	_	_	_	_	_	0.13	_	_
	– Zuari Global Limited	_	_	-	_	-	_	_	3,937.91	_	_
	 Zuari Fertilisers and Chemicals Limited 	78.42	_	-	_	-	_	_	-	_	_
	 Zuari Management Services Limited 	-	_	4.91	_	_	-	_	_	_	_
	– Zuari Agri Sciences Limited*	131.59	_	_	_	_	_	_	-	_	_
3	As Trade Receivable										
	— Gobind Sugar Mills Limited.	_	_	156.73	-	-	_	_	-	516.08	_
4	As Advances Recoverable										
	— Zuari Fertilisers and Chemicals Limited	-	_	-	_	_	127.72	_	-	-	_
	 Zuari Management Services Limited 	_	_	-	_	_	-	_	24.30	-	_
	– Simon India Limited	_	_	0.30	_	_	-	_	0.24	-	_
	 Adventz Industries India Limited 	-	_	2.05	_	_	-	_	2.03	-	_
	 Paradeep Phosphates Limited 	-	24.59	-	_	_	_	38.04	_	_	_
<u> </u>	– Zuari Global Limited	_	_	_	_	_	_	_	_	_	_
\vdash	– Globex Limited	_	_	-	_	_	_	_	2.33	_	_
$oxed{oxed}$	Indian Furniture Products Limited	_	_	692.05	_	_	_	_		_	_
\vdash	– Zuari Infraworld India Limited	_	_	4.69	_	_	_	_	_	_	_
<u> </u>	– Gulbarga Cement Limited	_	_	0.01	_	_	_	_	_	_	_
5	Accrued Service Income										
<u> </u>	– Zuari Indian Oiltanking Private Limited#	_	_	606.74	_	_	_	_	808.99	_	
6	Advance against purchase of Investment			11.000.00							
<u> </u>	- Zuari Global Limited	_	_	11,920.00	_	_	-	_	_	_	_
7	Interest on ICD/Loan						10= 01				
\vdash	Zuari Fertilisers and Chemicals Limited		_		_	_	125.92	_		_	_
\vdash	- Zuari Agri Sciences Limited*	225.19	_	_	_	- 0.70	134.06	_	_	_	- 7.40
	– Mr. N. Suresh Krishnan	_	_	-	_	8.76	-	_		_	7.42
8	Bank guarantee given on their behalf	2.075.00									
	Zuari Fertilisers and Chemicals Limited	3,075.00	_		_	_	-	_		_	_
9	Corporate Guarantee	1 100 00									
10	– Zuari Agri Sciences Limited*	1,100.00	_	_	_	_	_	_		_	_
10	Deposit Received			0.05						0.05	
$ldsymbol{le}}}}}}}}$	— Gobind Sugar Mills Limited	_	_	0.25	_	_	_	_	_	0.25	_

Note : 1. The Company has given a letter of Comfort to Ratnakar Bank Limited for the purpose of facilitating the loans of ₹ 5,000 lacs taken by Gobind Sugar Mills Limited.

^{*} The name of the Company "Zuari Seeds Limited" has been changed to "Zuari Agri Sciences Limited" w.e.f.11th Spetember, 2014.

^{**} The name of the Company "Zuari Maroc Phosphates Limited" has been changed to "Zuari Maroc Phosphates Private Limited" w.e.f. 30th March, 2015.

^{***} Style Spa Furniture Limited has been merged with Indian Furniture Products Limited w.e.f.01st April, 2014.

[#] The name of the Company "Zuari Indian Oiltanking Limited" has been changed to "Zuari Indian Oiltanking Private Limited" w.e.f. 15th April, 2015.



39. Earnings Per Share (EPS):

Particulars	Year ended 31st March, 2015	Year ended 31st March, 2014
Profit after taxation as per statement of Profit and Loss (₹ in lacs)	1,236.60	2,614.04
Weighted average number of shares used in computing earnings per share	4,20,58,006	4,20,58,006
Basic and Diluted Earnings per share – Basic and diluted (in ₹) (annualised)	2.94	6.22
Face value per share (in ₹)	10	10

- **40.** The Revenue Department of the Government of Goa had issued a notification under sub–section (1) of section 4 of the Land Acquisition Act, 1984 on 5th February, 2007 and further notification on 19th April, 2007 proposing to acquire 159,700 sq. mts.of the land belonging to Company for public purpose. The Company had filed an appeal with the High Court of Bombay at Goa against the notification. The High Court has quashed section 4 notification for acquisition proceedings.
- 41. Department of Fertilizers (DOF), Government of India, issued an office memorandum dated July 8, 2013, whereby Imported Phosphatic and Potassic (P&K) fertilizers dispatched by the Fertiliser companies to their warehouse for onward sale during the month of February and March, 2013 without having any supply plan issued by DOF was regularized as per Nutrient Based Subsidy (NBS) rates applicable for the year 2013–14. However, these NBS rates, as per the Government of India's policy, are notified after approval by Cabinet Committee for Economic Affairs (CCEA) before the start of financial year and therefore, cannot be changed before next financial year. Accordingly, the Company has recognized ₹ 2,223.11 lacs in the previous years being the difference between the applicable NBS rates of 2012–13 and 2013–14 for the dispatches made to its warehouse during February and March, 2013 but sold in 2012–13 and 2013–14 respectively. During the year the Company has reversed the subsidy income of ₹ 274.08 lacs for the quantities imported and dispatched during the month of February and March, 2013. The Company is in discussions with the Department of Fertilisers for receiving the short amount of subsidy and, if required, take appropriate legal steps to recover the aforesaid differential subsidy amount. The Company is hopeful to realise the aforesaid subsidy amount, hence no provision for balance amount of ₹1,949.03 lacs has been made in the accounts.

42. Employee benefits:

A. Gratuity

The Company has a defined benefit gratuity plan. Every employee who has completed five years or more of service gets a gratuity on departure at 15 days salary (last drawn salary) for each completed year of service. The scheme is funded with an insurance company in the form of a qualifying insurance policy.

The following tables summarize the components of net benefit expense recognized in the statement of profit & loss and the funded status and amounts recognized in the balance sheet.

Statement of Profit and Loss

Net employee benefit expense (recognized in Employee Cost) for the year ended 31st March, 2015

Particulars	2014 – 15	2013 – 14
Current Service Cost	314.24	308.97
Interest Cost	202.23	191.80
Expected return on plan assets	(185.93)	(203.74)
Net actuarial (gain) / loss recognized in the year	(147.70)	(355.44)
Net benefit expense / (income)*	182.84	(58.41)
Actual return on plan assets	185.78	213.24

^{*} Excluding ₹ 3.38 lacs (Previous year ₹ 7.74 lacs) for Gratuity receipt of employees transferred from other company.

Balance sheet

Details of provision for gratuity benefits as at 31st March, 2015:

₹ in lacs

Particulars	2014 – 15	2013 – 14	2012 – 13	2011 – 12
Defined benefit obligation	2,445.55	2,436.90	2,512.98	2,287.93
Fair value of plan assets	2,331.06	2,503.05	2,237.70	2,206.00
Plan asset/(liability)	(114.49)	66.15	(275.28)	(81.93)
Experience (gain)/loss on obligation	(210.09)	(193.14)	(117.01)	(71.70)
Experience gain/(loss) on plan assets	(0.15)	9.50	(18.69)	-

Changes in the present value of the defined benefit obligation for the year ended 31st March, 2015 are as follows:

₹ in lacs

Particulars	2014 – 15	2013 – 14
Opening defined obligation	2,436.90	2,512.98
Current service cost	314.24	308.97
Interest Cost	202.23	191.80
Transfer In	19.81	40.05
Benefits paid	(379.78)	(270.96)
Actuarial (gain)/loss on obligation	(147.85)	(345.94)
Closing defined benefit obligation	2,445.55	2,436.90

Changes in the fair value of plan assets are as follows:

₹ in lacs

Particulars	2014 – 15	2013 – 14
Opening fair value of plan assets	2,503.05	2,237.70
Expected return	185.93	203.74
Contribution by employer	2.20	283.02
Benefits paid	(379.78)	(270.96)
Service cost (Transfer in)	19.81	40.05
Actuarial gain/(loss) on plan asset	(0.15)	9.50
Closing fair value of plan assets	2,331.06	2,503.05

The Company expects to contribute ₹ 114.49 lacs (Previous year ₹ NiI) towards gratuity during the year 2015–16.

The major categories of plan assets as a percentage of the fair value of total plan assets are as follows:

Particulars	2014 – 15	2013 – 14
Investment with insurer (Life Insurance Corporation of India)	100%	100%

The overall expected rate of return is determined based on the market prices prevailing at that date, applicable to the period over which the obligation is to be settled. These rates are different from the actual rate of return during the current year.



The principal assumptions used in determining gratuity obligation for the Company's plans are shown below:

Particulars	2014 – 15	2013 – 14
Discount rate	8.00%	9.00%
Expected rate of return on assets	8.00%	9.00%
Increase in Compensation cost	9.00%	9.00%
Employee turnover	8.00%	0.50%

- a) The estimates of future salary increases, considered in actuarial valuation, take account of inflation, seniority, promotion and other relevant factors, such as supply and demand in the employment market.
- b) The current year being the fourth year of adoption of AS 15 (revised) by the Company, disclosures as required by Para 120 (n) (i) of Accounting Standard 15 (Revised) have been furnished only for four years.

B. Provident Fund

As per the Guidance Note on implementing AS–15, Employee Benefits (revised 2005) issued by the Accounting Standard Board (ASB), provident funds set up by employers, which requires interest shortfall to be met by the employer, needs to be treated as defined benefit plan. During the current year, actuarial valuation of Provident Fund was carried out in accordance with the guidance note issued by Actuary Society of India.

The following tables summarize the components of net benefit expense recognized in the statement of profit and loss and the funded status and amounts recognized in the balance sheet.

Statement of Profit and Loss

₹ in lacs

Particulars	2014 – 15	2013 – 14
Current Service Cost	293.64	299.89
Interest Cost	_	-
Net Asset / (Liability)	_	_
Reversal of provision	_	-
Net benefit expense/(income)	293.64	299.89

Balance sheet

Funding Status and amount recognized in the Balance Sheet

₹ in lacs

Particulars	2014 – 15	2013 – 14	2012 – 13	2011 – 12
Defined benefit obligation	10,895.97	10,189.21	9,725.10	9,251.53
Fair value of plan assets	11,075.78	10,300.22	9,815.42	9,205.55
Plan asset*/(liability)	179.81	111.00	90.32	(45.98)

^{*} Plan asset has not been recognized in the financial statement, as the surplus of the trust is distributable among the beneficiaries of the provident fund trust.

The current year being the fourth year of adoption of Guidance Note on implementing AS-15, Employee Benefits (revised 2005) issued by the Accounting Standard Board (ASB), provident funds set up by employers; disclosures have been furnished only from the year of adoption.

Changes in the present value of the defined benefit obligation for the year ended 31st March, 2015 are as follows:

₹ in lacs

Particulars	2014 – 15	2013 – 14
Opening defined benefit obligation	10,189.21	9,725.10
Current service cost	293.64	299.89
Interest Cost	815.14	850.94
Contributions by Employee / plan participants	600.46	475.08
Benefits Paid out of funds	(1,048.07)	(1,145.24)
Actuarial (gain)/loss on obligation	(15.13)	(38.43)
Settlements / transfer in	60.73	21.87
Closing defined benefit obligation	10,895.97	10,189.21

Changes in the fair value of plan assets are as follows:

₹ in lacs

Particulars Particulars	2014 – 15	2013 – 14
Opening fair value of plan assets	10,300.22	9815.42
Expected return on plan assets	901.27	858.85
Employer Contribution	293.64	299.89
Plan participants / Employee contribution	600.46	475.08
Benefits paid	(1,048.07)	(1,145.24)
Actuarial gains/ (loss) on plan assets	(32.46)	(25.65)
Settlements / Transfer in	60.73	21.87
Closing fair value of plan assets	11,075.78	10,300.22

- 1. The Company expects to Contribute ₹ 300.00 lacs (Previous year ₹ 300.00 lacs) to provident fund trust in the financial year 2015–16.
- 2. The information related to experience adjustment on plan assets and liabilities are not available but the amount would not be material in the opinion of the management.

The principal assumptions used in determining provident fund obligations:

Particulars	31st March, 2015	31st March, 2015
Discount Rate	8.75%	8.75%
Expected Rate of Return	8.75%	8.75%
Employee turnover Rate	1%–3%	1%–3%

C. Defined Contribution Plan

Particulars	Year ended 31st March, 2015	Year ended 31st March, 2014
Contribution to Superannuation Fund	246.46	251.10
Contribution to Family Pension Scheme	81.77	49.65
Contribution to Contributory Pension Fund	133.51	118.16
Contribution to National Pension Fund	10.10	3.09
Total	471.84	422.00



Notes to financial statements for the year ended 31st March, 2015

43. Disclosure as per Section 22 of "The Micro, Small and Medium Enterprises Development Act, 2006".

₹ in lacs

SI. No.	Particulars	Year ended 31st March, 2015	Year ended 31st March, 2014
i)	The principal amount and the interest due thereon remaining unpaid to any supplier:		
	– Principal amount	Nil	Nil
	– Interest thereon	0.52	0.29
ii)	the amount of interest paid by the buyer in terms of section 16, along with the amounts of the payment made to the supplier beyond the appointed day.	Nil	Nil
iii)	the amount of interest due and payable for the period of delay in making payment (which have been paid but beyond the appointed day during the year) but without adding the interest specified under this Act	Nil	Nil
iv)	the amount of interest accrued and remaining unpaid	0.81	0.04
v)	The amount of further interest remaining due and payable even in the succeeding years, until such date when the interest dues above are actually paid to the small investor	Nil	Nil

44. a. The Company has obtained office premises, apartments, warehouses and vehicles on operating leases for the period upto 6 years. In all the cases, the agreements are further renewable at the option of the Company except in case of vehicle lease agreement. There is an escalation clause in the respective lease agreements except on vehicle lease. All these leases are cancellable in nature. The total lease payments in respect of such leases recognized in the statement of profit and loss for the year are ₹ 1,558.59 lacs (31st March, 2014: ₹ 2,338.29 lacs).

b. Operating Leases:

The Company obtained office premises and retail outlets on operating leases. These leases have an average life ranging between 2 years to 12 years and renewable at the option of the Company. There are no restrictions imposed by the lease arrangements. There are no subleases.

SI.No	Particulars	2014–15	2013–14
i)	Lease payments for the year	74.27	_
ii)	Payable for a period not later than one year	98.40	
iii)	Payable for a period later than one year and not later than 5 years	329.40	_
iv)	Payable for the period later than 5 years	218.71	

- **45.** Based on the circulars received for revision in uniform freight relating to secondary freight and direct road movement, the Company has accrued additional freight subsidy income of ₹ 601.52 lacs (upto Previous year ₹ 1,471.34 lacs) relating to Urea and ₹ Nil (upto Previous year ₹ 2,910.62 lacs) for Phosphoric and Potassic Fertilisers, for which the claims are yet to be submitted. The Company is hopeful to realise above entire amount of ₹ 4,983.48 lacs.
- **46.** In the previous financial year, Ministry of Agriculture, Government of India, has declared 47,635 MT (₹ 15,565.23 lacs) of DAP, imported by the Company as not meeting the standards specified by Fertilizer Control Order, 1985 (FCO). During the current year, out of the total quantity, based on the permission given by Department of Fertilisers (DOF), 31,174.15 MT has been re–exported back and out of 16,460.85 MT remaining material lying in the field, 15,484.80 MT has been / is being used as raw material for non–agriculture purpose. The Company has based on its estimate accounted for claim of ₹ 2,712.87 lacs

(pending confirmation from the supplier) for loss suffered by it as the contract with the supplier provides that the Company has the right to claim entire amount as compensation from the supplier in the event it is found the goods are not conforming to FCO norms by laboratory authorized by Government of India and accordingly the Company has considered the aforesaid amount as fully recoverable.

- 47. a. The Company along with its 100% subsidiary Zuari Fertilisers and Chemicals Limited (ZFCL) entered into a Shareholders' Agreement with United Breweries (Holdings) Limited. Kingfisher Finvest India Limited and McDowell Holdings Limited on 12th May, 2014 made an open offer under Securities and Exchange Board of India (Substantial Acquisition of Shares and Takeovers) Regulations, 2011 to acquire up to 36.56% of the equity share capital of Mangalore Chemicals & Fertilizers Limited (MCFL). Upon the closure of the open offer, ZFCL has been classified as a promoter of MCFL w.e.f. November 3, 2014.
 - b. The Company as a Person Acting in Concert (PAC) along with ZFCL, who is the acquirer, has made a public announcement on 4th December 2014 of a voluntary open offer for acquisition of up to 3,07,00,000 (Three Crores and Seven Lakhs) fully paid equity shares of face value of ₹ 10 each of MCFL at an offer price of ₹ 91.92 per equity share from the public shareholders under Regulation 6, Regulation 13 (3) and Regulation 15 (1) of the Securities and Exchange Board of India (Substantial Acquisition of Shares and Takeovers) Regulation, 2011 representing 25.90% of the voting share capital of MCFL. Subsequently on 30th December 2014 the offer size has been revised upward to 4,33,29,000 shares representing 36.56% of the voting share capital of MCFL at an offer price of ₹ 91.92 per equity share.
- **48.** During the previous year, the Company had sold part of freehold land at a consideration of ₹ 16,359.32 lacs. The possession of the said parcel of land was handed over on 28th March, 2014, however the transfer of title is under progress. The Company had received full consideration from the buyer during the previous year.
- **49.** In terms of Demerger of fertilizer undertaking from Zuari Global Limited in an earlier year, the title deeds of Immovable properties are in the process of being transferred in the name of the Company.
- **50.** The agreement with Zuari Maroc Phosphates Private Limited for providing management services to Paradeep Phosphates Limited, which got suspended on 1st October, 2005, continues to remain so and consequently no management services fees has been accounted for the year.

51. Disclosure required under Section 186 (4) of the Companies Act 2013

a) Particulars of Loans given:

₹ in lacs

Sr. No	Name of the Loanee	Opening Balance as on 1st April, 2014	Loan Given	Loan Repaid	Outstanding Balance as on 31st March, 2015	Purpose
1	Zuari Fertilisers and Chemicals Limited	14,828.25	8,426.00	1,455.00	21,799.25	General Business Purpose
2	Zuari Agri Sciences Limited	750.00	-	-	750.00	General Business Purpose

b) Particulars of Guarantee given made:

Sr. No.	Name of the Entity	Opening Balance	Guarantee Given	Guarantee Discharged	Closing Balance as on 31st March, 2015	Purpose
1	Zuari Fertilisers and Chemicals Limited	-	3,075.00	ı	3,075.00	Compliance with the provisions of Securities and Exchange Board of India (Substantial Acquisition of Shares and Takeovers) Regulations for making public offer to the shareholders of Mangalore Chemicals & Fertilizers Limited
2	Zuari Agri Sciences Limited	-	1100.00	-	1100.00	General Business Purpose



(c) Particulars of Investments made during the year:

₹ in lacs

Sr.No.	Name of the Investee	Investment Made	Purpose
1	MCA Phosphates Pte. Limited	37.15	Strategic investment

- 52. The Ammonia and Urea plants were shutdown from 8th August, 2014 due to mechanical breakdown and resumed production on 22nd September, 2014. Further, the Company took shutdown of Ammonia / Urea plants from 15th January, 2015 due to high pressure drop across the Low temperature Shift Converter and replaced the Catalysts to address the problem. Ammonia / Urea plants were re-started on 30th January, 2015 and are now running normal.
- 53. In light of section 135 of the Companies act 2013, the Company has incured expences on corporate social responsibility (CSR) agregating to ₹ 9.64 lacs for CSR activities carried out during the current year.

Sr.No.	Particulars	₹ in lacs
а	Gross amount required to be spent by the Company during the year	36.97
b	Amount spent during the year on the following in cash	
	1. Construction / acquisition of any asset	-
	On purposes other than (i) above Safe drinking water Promoting education Preventive healthcare	9.26 0.34 0.04

54. Previous year's figures have been reclassified /regrouped where ever necessary to confirm to current years classification.

As per our report of even date

For and on behalf of Board of Directors of Zuari Agro Chemicals Limited

For S. R. Batliboi & Co. LLP **Chartered Accountants** Firms Registration No.301003E S. K. Poddar Chairman

Kapil Mehan Managing Director

Marco Wadia Director

per Anil Gupta

Partner Membership No: 87921 V. Seshadri

Vice President - Finance

R. Y. Patil

Chief General Manager & Company Secretary

Place: Gurgaon Place: Gurgaon

Date: 15th May, 2015 Date: 15th May, 2015

INDEPENDENT AUDITOR'S REPORT

To the Members of Zuari Agro Chemicals Limited

Report on the Consolidated Financial Statements

We have audited the accompanying consolidated financial statements of Zuari Agro Chemicals Limited (hereinafter referred to as "the Holding Company"), its subsidiaries (the Holding Company and its subsidiaries together referred to as "the Group") its associates and joint controlled entities, comprising of the consolidated Balance Sheet as at 31st March, 2015, the consolidated Statement of Profit and Loss and consolidated Cash Flow Statement for the year then ended, and a summary of significant accounting policies and other explanatory information (hereinafter referred to as 'the consolidated financial statements').

Management's Responsibility for the Consolidated Financial Statements

The Holding Company's Board of Directors is responsible for the preparation of these consolidated financial statements in terms with the requirement of the Companies Act, 2013 ("the Act") that give a true and fair view of the consolidated financial position, consolidated financial performance and consolidated cash flows of the Group in accordance with accounting principles generally accepted in India, including the Accounting Standards specified under Section 133 of the Act, read with Rule 7 of the Companies (Accounts) Rules, 2014. The respective Board of Directors of the companies included in the Group are responsible for maintenance of adequate accounting records in accordance with the provisions of the Act for safeguarding of the assets of the Group and for preventing and detecting frauds and other irregularities; the selection and application of appropriate accounting policies; making judgments and estimates that are reasonable and prudent; and the design, implementation and maintenance of adequate internal financial control that were operating effectively for ensuring the accuracy and completeness of the accounting records, relevant to the preparation and presentation of the financial statements that give a true and fair view and are free from material misstatement, whether due to fraud or error, which have been used for the purpose of preparation of the consolidated financial statements by the Directors of the Holding Company, as aforesaid.

Auditor's Responsibility

Our responsibility is to express an opinion on these consolidated financial statements based on our audit. While conducting the audit, we have taken into account the provisions of the Act, the accounting and auditing standards and matters which are required to be included in the audit report under the provisions of the Act and the Rules made thereunder. We conducted our audit in accordance with the Standards on Auditing, issued by the Institute of Chartered Accountants of India, as specified under Section 143(10) of the Act. Those Standards require that we comply with ethical requirements and plan and perform the audit to obtain reasonable assurance about whether the financial statements are free from material misstatement.

An audit involves performing procedures to obtain audit evidence about the amounts and disclosures in the consolidated financial statements. The procedures selected depend on the auditor's judgment, including the assessment of the risks of material misstatement of the consolidated financial statements, whether due to fraud or error. In making those risk assessments, the auditor considers internal financial control relevant to the Holding Company's preparation of the consolidated financial statements that give a true and fair view in order to design audit procedures that are appropriate in the circumstances but not for the purpose of expressing an opinion on whether the Holding Company has in place an adequate internal financial controls system over financial reporting and the operating effectiveness of such controls. An audit also includes evaluating the appropriateness of accounting policies used and the reasonableness of the accounting estimates made by the Holding Company's Board of Directors, as well as evaluating the overall presentation of the consolidated financial statements. We believe that the audit evidence obtained by us and the audit evidence obtained by the other auditors in terms of their reports referred to in paragraph (a) of the Other Matters below, is sufficient and appropriate to provide a basis for our audit opinion on the consolidated financial statements.

Opinion

In our opinion and to the best of our information and according to the explanations given to us, the aforesaid consolidated financial statements give the information required by the Act in the manner so required and give a true and fair view in conformity with

the accounting principles generally accepted in India, of consolidated the state of affairs of the Group, its associates and jointly controlled entities as at March, 31, 2015, of their consolidated profit/loss and their consolidated cash flows for the year ended on that date.

Report on Other Legal and Regulatory Requirements

- 1. As required by the Companies (Auditor's Report) Order, 2015 ("the Order"), issued by the Central Government of India in terms of sub-section (11) of Section 143 of the Act, based on the comments in the auditor's report of the Holding company, its subsidiaries, associate companies and jointly controlled entities incorporated in India, to whom the Order applies, we give in the Annexure a statement on the matters specified in paragraphs 3 and 4 of the Order, to the extent applicable.
- 2. As required by Section 143(3) of the Act, to the extent applicable, we report that:
 - We have sought and obtained all the information and explanations which to the best of our knowledge and belief were necessary for the purpose of our audit of the aforesaid consolidated financial statements;
 - b) In our opinion proper books of account as required by law relating to preparation of the aforesaid consolidated financial statements have been kept by the Company so far as appears from our examination of those books and the reports of the other auditors;
 - c) The consolidated Balance Sheet, consolidated Statement of Profit and Loss, and consolidated Cash Flow Statement dealt with by this Report are in agreement with the books of account maintained for the purpose of preparation of the consolidated financial statements;
 - d) In our opinion, the aforesaid consolidated financial statements comply with the Accounting Standards specified under Section 133 of the Act, read with Rule 7 of the Companies (Accounts) Rules, 2014;
 - e) On the basis of the written representations received from the directors of the Holding Company as on 31st March, 2015 taken on record by the Board of Directors of the Holding Company and the reports of the auditors who are appointed under Section 139 of the Act, of its subsidiary companies, associate companies and jointly controlled companies incorporated in India, none of the directors of the Group's companies, its associates and jointly controlled companies incorporated in India is disqualified as on 31st March, 2015 from being appointed as a director in terms of Section 164 (2) of the Act.
 - f) With respect to the other matters to be included in the Auditor's Report in accordance with Rule 11 of the Companies (Audit and Auditors) Rules, 2014, in our opinion and to the best of our information and according to the explanations given to us:
 - i. The consolidated financial statements disclose the impact of pending litigations on its consolidated financial position of the Group, its associates and jointly controlled entities Refer Note 30 (a), (f) and (g) to the consolidated financial statements;
 - ii. The Group, its associates and jointly controlled entities did not have any long term contracts including derivative contracts for which there were any material foreseeable losses.
 - iii. There were no amounts which were required to be transferred to the Investor Education and Protection Fund by the Holding Company, its subsidiaries, associates and jointly controlled companies incorporated in India.

Other Matter

a. The accompanying consolidated financial statements include total assets of ₹ 29,967.31 lacs as at 31st March, 2015, and total revenues and net cash outflows of ₹ 606.52 lacs and ₹ 474.19 lacs for the year ended on that date, in respect of one of the subsidiary, which have been audited by other auditors, which financial statements, other financial information and auditor's reports have been furnished to us by the management. Our opinion on the consolidated financial statements, in so far as it relates to the amounts and disclosures included in respect of this subsidiary and our report in terms of sub-sections (3) and (11) of Section 143 of the Act, in so far as it relates to the aforesaid subsidiary is based solely on the report of such other auditor.

b. The accompanying consolidated financial statements include total assets of ₹ 10,772.98 lacs as at 31st March, 2015, and total revenues and net cash outflows of ₹ Nil and ₹ 22.54 lacs for the year ended on that date, in respect of a jointly controlled entity, which have not been audited, which unaudited financial statements and other unaudited financial information have been furnished to us. Our opinion, in so far as it relates amounts and disclosures included in respect of jointly controlled entity and our report in terms of sub-sections (3) and (11) of Section 143 of the Act in so far as it relates to the aforesaid jointly controlled entity, is based solely on such unaudited financial statement and other unaudited financial information. In our opinion and according to the information and explanations given to us by the Management, these financial statements and other financial information are not material to the Group.

Our opinion on the consolidated financial statements, and our report on Other Legal and Regulatory Requirements above, is not modified in respect of the above matters with respect to our reliance on the work done and the reports of the other auditors and the financial statements and other financial information certified by the Management.

For S. R. Batliboi & CO. LLP

Chartered Accountants

ICAI Firm Registration Number: 301003E

per Anil Gupta

Partner

Membership Number: 087921

Place : Gurgaon

Date: 15th May, 2015

Annexure referred to in paragraph under the heading "Report on other Legal and Regulatory requirements" of our report of even date

The Group, comprising Zuari Agro Chemicals Limited ('Holding Company') and its subsidiaries, joint controlled entities and associates incorporated in India and to whom the provisions of the Order apply (together referred to as "the Covered entities" in this report).

Re: Zuari Agro Chemicals Limited (the Company)

- (i) (a) The Holding company and covered entities of the Group have maintained proper records showing full particulars, including quantitative details and situation of fixed assets.
 - (b) The Holding company and covered entities of the Group have a plan of verifying the fixed assets in a phased manner and the fixed assets have been physically verified by the management during the year as per such plan. In our opinion, the frequency of verification is reasonable having regard to the size of the Group and the nature of its assets. As informed, no material discrepancies were noticed on such verification.
- (ii) (a) The management of the Holding Company and the Covered entities of the Group have conducted physical verification of inventory at reasonable intervals during the year. In respect of a Covered entity of the Group, management has conducted the physical verification of the Inventory at the year end. As reported by the other auditors who audited the financial statements / financial information of the other covered entity of the Group, the frequency of verification is reasonable. Inventories lying with outside parties have been confirmed by them as at year end.
 - (b) The procedures of physical verification of inventory followed by the management are reasonable and adequate in relation to the size of the Holding Company and the Covered entities of the Group and the nature of their business.
 - (c) The Holding Company and the Covered entities of the Group are maintaining proper records of inventory and no material discrepancies were noticed on physical verification.
- (iii) According to the information and explanation given to us and as reported by the other auditors who audited the financial statements / financial information of certain entities of the Group, the Holding company and Covered entities of the Group have not granted any loans, secured or unsecured to Companies, firms or other parties covered in the register maintained under the Section 189 of the Companies Act. Accordingly provisions of clause (iii) (a) and (b) are not applicable to the Covered entities of the Group and hence not commented upon.
- (iv) In our opinion and according to the information and explanations given to us and as reported by the other auditors who audited the financial statements / financial information of certain entities of the Group having regard to the explanations that some of the items purchased are of unique and specialized nature and suitable alternative sources for obtaining comparable quotations are not readily available, there are adequate internal control system commensurate with the size of the Holding company and the Covered entities of the Group and the nature of its business, for the purchase of inventory and fixed assets and for the sale of goods and services. During the course of our audit, we have not observed any major weakness or continuing failure to correct any major weakness in the internal control system of the Holding company and the covered entities of the Group in respect of these areas.
- (v) The Holding Company and the Covered entities of the Group have not accepted any deposits from the public.
- (vi) We have broadly reviewed the books of account maintained by the Holding company and certain covered entities of the Group pursuant to the rules made by the Central Government for the maintenance of cost records under sub section (1) of Section 148 of the Companies Act, related to the manufacture of fertilizers, and are of the opinion that prima facie, the prescribed accounts and records have been made and maintained. We have not, however, made a detailed examination of the same. To the best of our knowledge and as explained and as reported by the other auditors who audited the financial statements / financial information of certain covered entities of the Group the Central Government has not specified the maintenance of cost records under clause 148(1) of the Companies Act, 2013, for the products/services of certain other Covered entities of the Group.
- (vii) (a) The Holding Company and the Covered entities of the Group are generally regular in depositing with appropriate authorities undisputed statutory dues including provident fund, employees' state insurance, income-tax, sales-tax, wealth-tax, service tax, customs duty, excise duty, value added tax, cess and other material statutory dues applicable to it, however there is a slight delay in large number of cases in one of the subsidiary of the Group. The provisions relating to employees' state insurance are not applicable to one of the joint controlled entity of the Group.

- (b) According to the information and explanations given to us, no undisputed amount payable in respect provident fund, employees' state insurance, income-tax, sales-tax, wealth-tax, service tax, customs duty, excise duty, value added tax, cess and other material statutory dues applicable to it were outstanding at the year end, for a period of more than six months from the date they became payable for the Covered entities of the Group;
- (c) According to the records of the Holding company and the Covered entities of the Group, the dues outstanding of incometax, sales-tax, wealth-tax, service tax, customs duty, excise duty, value added and cess on account of any dispute, are as follows:

Name of the statute	Nature of dues	Amount (₹ in lacs)	Period to which the amount relates	Forum where dispute is pending
Service Tax Act	Service tax liability	189.39	2006-07 to 2012-13	CESTAT
Central Sales Tax Act	Demand for non submission of "F form"	120.38	2010-11 to 2012-13	Commercial Tax Department
Rajasthan Value Added Tax Act, 2003	Excess input credit availed	22.33	2011-12	Commercial Tax Department
			24.03.2011 to 02.12.2011	
Ota Aat 1002	Damaged for differential analysis disk.	450.10	01.04.2001 to 28.02.2006	OFOTAT
Customs Act, 1962	Demand for differential custom duty	459.12	2002-03 to 2003-04	CESTAT
			2006-07 to 2008-09	
Customs Act, 1962	Demand for differential custom duty	67.37	2006-07 to 2008-09	Commissioner of Customs Appeals
Income Tax Act, 1961	Income tax demand	1550.66	2011-12	Commissioner of Income Tax (Appeals)
Income Tax Act, 1961	Income Tax Demand	62,063.63	2009-10 and 2010-11	CIT(Appeals), Bhubaneswar
Central Sales Tax Act, 1956	CST Demand on Branch Transfers	4,210.26	2005-2006	Tribunal / Appellate Authority, Odisha
Central Sales Tax Act, 1956	CST Demand on Branch Transfers	1.22	2003-2004	Joint commissioner, Sales Tax Appeal
Orissa Sales Tax Act, 1947	OST Demand on Form issue	1.34	2000-01	Tribunal / Appellate Authority, Odisha
Odisha Entry tax Act, 1999	Entry Tax Demand on Custom Duty component of imported goods	57.89	2002-2003 & 2005-2006	Appellate Authority, Odisha
Odisha Entry tax Act, 1999	Entry Tax Demand on imported materials and Custom Duty component of imported materials	5,020.28	2007-2014	Supreme Court of India / Appellate Authority, Odisha
Odisha Entry tax Act, 1999	Entry Tax Demand on sale of fertilizer, consumption of raw materials & import of stores and spares	3.22	2003-2004	Appellate Authority, Odisha
Uttar Pradesh Trade Tax Act, 1948	Sales Tax Demand on NPK 10:26:26	45.27	2007-2008	Tribunal Commercial Tax, Lucknow

- (d) There are no amounts which are required to be transferred to the Investor Education and Protection Fund by the Holding company and the Covered entities of the Group in accordance with the relevant provisions of the Companies Act, 1956 (1 of 1956) and rules made thereunder.
- (viii) The Holding Company has no accumulated losses at the end of the financial year and has not incurred cash losses in the current and immediately preceding financial year. In case of joint controlled Covered entities of the Group, there are no accumulated losses at the end of the financial year and have not incurred cash losses in the current financial year. However, they have incurred cash losses in the immediately preceding financial year. In case of other Covered entities of the Group, accumulated losses at the end of the financial year are more than fifty percent of its net worth and one of the Covered entity has incurred cash loss in the current financial year. In the immediately preceding financial year, both the entities have incurred cash losses.
- (ix) Based on our audit procedures and as per the information and explanations given by the management and as reported by the other auditors who audited the financial statements / financial information of certain covered entities of the Group, we are of the opinion that the Covered entities of the Group have not defaulted in repayment of dues to a financial institution and banks. The Covered entities of the Group did not have any outstanding debentures during the year.
- (x) According to the information and explanations given to us, the Holding Company and the Covered entities of the Group have not given any guarantee for loans taken by others from bank or financial institutions. However, according to the information and explanations given to us and based on the reports of the other auditors who audited the financial statements / financial information of other covered entities of the group, one of the joint controlled covered entity of the Group has given guarantee for loans taken by entities' dealers from banks, the terms and conditions whereof, in our opinion, are not prima-facie prejudicial to the interest of the entity.
- (xi) Based on information and explanations given to us by the management of the Holding Company and the reports of other auditors who audited the financial statements/ financial information of certain Covered entities of the Group, term loans were applied for the purpose for which the loans were obtained though funds which were not required for immediate utilisation have been invested in fixed deposits with bank. The maximum amount of such unutilised funds invested during the year was ₹ 4,000 lakhs out of which ₹ 3,500 lakhs was outstanding at the end of the year in respect of the Covered entity of the Group.
- (xii) Based upon the audit procedures performed for the purpose of reporting the true and fair view of the consolidated financial statements and as per the information and explanations given by the management and reports of the other auditors who audited the financial statements / financial information of other Covered entities of the group, which we have relied upon, we report that no fraud on or by the Holding Company and the Covered entities of the Group have been noticed or reported during the year.

For S.R. Batliboi & Co. LLP

Chartered Accountants

ICAI Firm Registration Number: 301003E

per Anil Gupta

Partner

Membership Number: 87921

Place : Gurgaon. Date : 15th May, 2015

CONSOLIDATED BALANCE SHEET AS AT 31ST MARCH, 2015

₹ in lacs

		Notes	31st March, 2015	31st March, 2014
	EQUITY AND LIABILITIES			
	Shareholders' funds a) Share capital	3	4.205.80	4,205.80
	b) Reserves and surplus	4	96,474.73	97,534.41
	is the server and surplus	•	100,680.53	101,740.21
	Minority interest	5	10,353.23	9,929.70
	Non-current liabilities	3	10,555.25	3,323.70
	a) Long-term borrowings	6	22,069.44	16,977.95
	b) Deferred tax liabilities	7	2,601.49	1,741.52
	c) Trade payables	8	18.41	
	d) Other long term liabilities e) Long–term provisions	8 9	7,683.77 304.09	7,601.79 369.07
	e) Long-term provisions	9		
			32,677.20	26,690.33
	Current liabilities a) Short-term borrowings	10	317,305.24	356,991.97
	b) Trade payables	8	113,922.71	69,939.47
	c) Other current liabilities	8	30,431.88	32,715.50
	d) Short-term provisions	9	6,474.84	6,814.73
			468,134.67	466,461.67
		Total	611,845.63	604,821.91
II.	ASSETS			
	Non-current assets			
	(a) Goodwill on consolidation (Refer note. 32 (a))		1,832.98	1,832.98
	b) Fixed assets	11.1	46.281.58	42 507 12
	i. Tangible assets ii. Intangible assets	11.1	637.05	42,507.13 643.47
	iii. Capital work–in–progress	11.2	42,389.56	28,175.14
	c) Non Current Investments	12	20,865.32	20,505.94
	d) Loans and advances	13	25,127.41	9,755.67
	e) Other non-current assets	14	545.01	882.00
			137,678.91	104,302.33
	Current assets			
	(a) Current investments	15	71.09	78.39
	b) Inventories c) Trade receivables	16 17	98,789.41 330,990.09	85,546.17 375,951.57
	d) Cash and bank balances	18	3,617.85	2,986.37
	(e) Loans and advances	13	7,146.55	9,675.62
	f) Other current assets	14	33,551.73	26,281.46
			474,166.72	500,519.58
		Total	611,845.63	604,821.91

Summary of significant accounting policies

The accompanying notes are an integral part of the financial statements.

As per our report of even date

For and on behalf of Board of Directors of Zuari Agro Chemicals Limited

R. Y. Patil

For S. R. Batliboi & Co. LLP Chartered Accountants Firms Registration No.301003E **S. K. Poddar** Chairman

Kapil Mehan Managing Director

2.1

Marco Wadia Director

per Anil Gupta Partner

Membership No: 87921

Place : Gurgaon Date : 15th May, 2015 V. Seshadri Vice President – Finance

;

Chief General Manager & Company Secretary

Place : Gurgaon Date : 15th May, 2015



CONSOLIDATED STATEMENT OF PROFIT AND LOSS FOR THE YEAR ENDED 31ST MARCH, 2015

₹ in lacs

		Notes	31st March, 2015	31st March, 2014
I.	Income			
	(a) Revenue from operations (gross)	19	766,496.80	736,479.74
	Less : excise duty	19	2,957.36	2,404.44
	(b) Revenue from operations (net)		763,539.44	734,075.30
	(c) Other income	20	7,113.47	7,998.80
	Total Revenue		770,652.91	742,074.10
П	Expenses			
	(a) Cost of raw material consumed	21	409,665.83	353,374.86
	(b) Purchase of traded goods	22	176,288.69	228,484.32
	(c) (Increase)/decrease in inventories of finished goods, work-in-progress and traded goods	23	5,753.57	(10,137.29)
	(d) Employee benefits expense	24	14,371.86	13,353.57
	(e) Depreciation and amortization expense	26	3,005.57	3,401.63
	(f) Finance costs	27	31,828.62	37,982.41
	(g) Other expenses	25	127,427.60	128,194.52
	(h) Exceptional items	28	-	(5,979.63)
	Total		768,341.74	748,674.39
Ш	Profit/(Loss) before tax (I–II)		2,311.17	(6,600.29)
IV	Tax expenses			
	(a) Current tax		829.07	404.69
	(b) MAT credit entitlement		(829.07)	(143.75)
	(c) Deferred tax charge		1,092.76	163.96
	(d) Income tax credit of earlier years (Net)		(430.56)	(1,369.33)
	Total tax expense / (credit)		662.20	(944.43)
٧	Profit/(Loss) for the year (III–IV)		1,648.97	(5,655.86)
VI	Add: Share in the profits/(losses) of Associates		(211.54)	-
VII	Less: Shares of Minority interest in profits/(Loss)		540.18	(1,230.47)
VIII	Net Profit/(Loss) attributable to shareholders of Zuari Agro Chemicals Limited		897.25	(4,425.39)
	Basic	34		
	Earnings per equity share (nominal value of share ₹ 10/–)		₹ 2.13	₹ (10.52)
	Diluted			
	Earnings per equity share (nominal value of share ₹ 10/–)		₹ 2.13	₹ (10.52)
	Summary of significant accounting policies	2.1		

The accompanying notes are an integral part of the financial statements.

As per our report of even date

For and on behalf of Board of Directors of Zuari Agro Chemicals Limited

For S. R. Batliboi & Co. LLP **Chartered Accountants** Firms Registration No.301003E S. K. Poddar Chairman

Kapil Mehan Managing Director Marco Wadia Director

per Anil Gupta Partner

Membership No: 87921

V. Seshadri

Vice President - Finance

R. Y. Patil Chief General Manager & Company Secretary

Place : Gurgaon Place : Gurgaon Date : 15th May, 2015 Date : 15th May, 2015

CONSOLIDATED CASH FLOW STATEMENT FOR THE YEAR ENDED 31ST MARCH, 2015

₹ in lacs Year ended Year ended S.No. **PARTICULARS** 31st March, 2015 31st March, 2014 A. CASH FLOW FROM OPERATING ACTIVITIES: Profit / (Loss) before tax 2,311.17 (6,600.29)Adjustment for: 3.005.57 Depreciation / amortisation 3,401.63 Diminution in the value of Fertiliser Companies' Government of India 1,199.01 Special Bonds Foreign currency Translation Reserve (0.14)Loss/(Gain) on disposal of fixed assets (net) (293.38)156.52 Bad debts, claims and advances written off 56.65 3.42 238.72 181.54 Provision for doubtful debts, claims and advances Loss on Sale of current Investments 3.70 168.27 Unrealized foreign exchange fluctuation loss 138.73 (932.40)Excess provision / unclaimed liabilities / unclaimed balances written back (2,440.62)(16,353.19)Profit on sale of Free hold land Reversal of charge of diminution in the value of Fertiliser Companies Government of India Special Fertiliser Bonds. (1,766.26)Interest expense 22.404.90 24.403.95 Interest income (3,223.59)(2,163.65)Dividend income (286.80)(305.44)19,371.54 8,225.60 21,682.71 1,625.30 Operating profit before working capital changes Changes in working Capital: Decrease / (Increase) in inventories (13,243.23)8,799.06 Decrease in trade receivables 44.666.13 57.857.33 (Increase) in other assets (4,068.29)(2,100.11)(Increase) in Loans and advances (997.26)(6.150.50)36,696.92 Increase in trade payables and other current liabilities 34,417.56 Increase / (Decrease) in provisions 14.26 (194.95)63.068.53 92.628.39 Cash (used) in operations 84.751.23 94.253.69 (864.16)(2,319.38)Direct tax paid (net of refunds) Net cash flow from in operating activities (A) 83,887.07 91,934.31 B. CASH FLOW FROM INVESTING ACTIVITIES: Purchase of fixed assets, including tangible assets, CWIP and Capital Advances (19,021.99)(23,002.45)Proceeds from sale of fixed assets 518.36 16,490.27 Proceeds from sale of current investments 48.481.05 79.417.11 Purchase of non current investments (12,490.92)(9,550.81)Purchase of non current investments in Associate (1.814.67)Purchase of current investments (48,473.75)(79.421.78)Dividend received 286.80 305.44 Interest received 2,105.89 2,685.78 Redemption / maturity of bank deposits (having original maturity of more 8.87 63.89 than three months) Investment in bank deposits (having original maturity of more than (47.56)(62.72)(28.633.25)Net cash flow (used in) investing activitites (B) (14.889.94)



CONSOLIDATED CASH FLOW STATEMENT FOR THE YEAR ENDED 31ST MARCH, 2015

			₹ in lacs
S.No	PARTICULARS	Year ended 31st March, 2015	Year ended 31st March, 2014
C.	CASH FLOW FROM FINANCING ACTIVITIES:		
	Proceeds from long term borrowing	8,943.75	11,831.02
	Repayment of long term borrowing	(563.58)	(415.89)
	Proceeds from buyers credit	2,55,982.94	4,03,947.44
	Repayment of buyers credit	(2,49,371.68)	(4,46,806.29)
	Proceeds / (Repay) from short term borrowings	(46,297.99)	(36,542.34)
	Dividend Paid	(1,471.17)	(1,471.27)
	Interest paid	(21,902.27)	(25,736.88)
	Net cash flow (used in) financing activitites (C)	(54,680.00)	(95,194.21)
	Net Increase/(Decrease) in Cash & Cash Equivalents (A+B+C)	573.82	(18,149.84)
	Cash & Cash Equivalents (Opening)	2,942.63	21,092.47
	Cash & Cash Equivalents (Closing) (Refer below)	3,516.45	2,942.63

		₹ in lacs
CASH AND CASH EQUIVALENTS	As at	As at
CASH AND CASH EQUIVALENTS	31st March, 2015	31st March, 2014
Cash in hand	3.01	49.05
Cheque in hand	66.28	=
With banks		
- on current accounts	1,525.36	883.96
- on cash cradit accounts	155.43	-
on unclaimed Dividends*	14.62	9.62
on deposits accounts	1,751.75	2,000.00
Cash and Cash Equivalents	3,516.45	2,942.63

^{*} These balances are not available for use as they represent corresponding unpaid dividend liabilities.

As per our report of even date

For and on behalf of Board of Directors of Zuari Agro Chemicals Limited

For S. R. Batliboi & Co. LLP **Chartered Accountants** Firms Registration No.301003E S. K. Poddar Chairman

Kapil Mehan Managing Director

Marco Wadia Director

per Anil Gupta

Partner Membership No: 87921

Place: Gurgaon Date: 15th May, 2015 V. Seshadri

Vice President - Finance

R. Y. Patil

Chief General Manager & Company Secretary

Place: Gurgaon Date: 15th May, 2015

NOTES TO CONSOLIDATED FINANCIAL STATEMENTS OF THE GROUP FOR THE FINANCIAL YEAR 2014-15

1. Basis for preparation

The Consolidated Financial Statements relate to Zuari Agro Chemicals Limited (hereinafter referred to as the "Company") and its subsidiary companies (collectively hereinafter referred to as the "Group").

These financial statements have been prepared in accordance with the generally accepted accounting principles in India (Indian GAAP). The Group has prepared these financial statements to comply in all material respects with the accounting standards notified under Section 133 of the Companies Act, 2013, read together with paragraph 7 of the Companies (Accounts) Rule 2014. The financial statements have been prepared on an accrual basis and under the historical cost convention. The accounting policies have been consistently applied by the Group and are consistent with those used in previous year, except for the change in accounting policy explained below.

2.1 Summary of Significant Accounting Policies

) Change in accounting policy

(a) Depreciation on Fixed Assets

Till the year ended 31 March, 2014, Schedule XIV to the Companies Act, 1956, prescribed requirements concerning depreciation of fixed assets. From the current year, Schedule XIV has been replaced by Schedule II to the Companies Act, 2013. The applicability of Schedule II has resulted in the following changes related to depreciation of fixed assets. Unless stated otherwise, the impact mentioned for the current year is likely to hold good for future years also.

Useful lives/ depreciation rates

Till the year ended 31 March, 2014, depreciation rates prescribed under Schedule XIV were treated as minimum rates and the Group was not allowed to charge depreciation at lower rates even if such lower rates were justified by the estimated useful life of the asset. Schedule II to the Companies Act, 2013 prescribes useful lives for fixed assets which, in many cases, are different from lives prescribed under the erstwhile Schedule XIV. However, Schedule II allows companies to use higher/ lower useful lives and residual values if such useful lives and residual values can be technically supported and justification for difference is disclosed in the financial statements.

Considering the applicability of Schedule II, the Group has re–estimated useful lives and residual values of all its fixed assets. As per the transition provision, the Parent Company and one of the joint venture company of Group has adjusted ₹ 1,060.31 lacs (previous year ₹ Nil) [net of deferred tax of ₹ 232.79 lacs and gross of minority interest of ₹ 116.54 lacs (previous year ₹ Nil and ₹ Nil respectively)] with the opening balance of retained earnings. Had the Group continued to follow the earlier useful life, the depreciation expense for the year ended March, 31,2015 would have been higher by ₹ 836.05 lacs (previous year ₹ Nil), Profit before tax would have been lower by ₹ 836.05 lacs for the year ended March, 31,2015 (previous year ₹ Nil).

(b) Depreciation on assets costing less than ₹ 5,000/-

In respect of subsidiary of a joint venture and one of the subsidiary of the Group, till the year ended 31 March, 2014, to comply with the requirements of Schedule XIV to the Companies Act, 1956, the said companies were charging 100% depreciation on assets costing less than $\ref{thmsparseq}$ 5,000/– in the year of purchase. However, Schedule II to the Companies Act, 2013, applicable from the current year, does not recognize such practice. Hence, to comply with the requirement of Schedule II to the Companies Act, 2013, the subsidiary of joint venture and one of the subsidiary of the Group have changed their accounting policy for depreciation of assets costing less than $\ref{thmsparseq}$ 5,000/–. As per the revised policy, the said companies are depreciating such assets over their useful life as prescribed by the Schedule II to the Companies Act, 2013. These companies have decided to apply the revised accounting policy prospectively from accounting periods commencing on or after 1 April, 2014.

The change in accounting for depreciation of assets costing less than ₹ 5,000/– in respect of these companies did not have any material impact on financial statements of the Group for the current year.

II) Basis of classification of Current and Non Current

Assets and liabilities in the Balance Sheet have been classified as either current or non-current based upon the requirements of revised Schedule III notified under the Companies Act, 2013.

An asset has been classified as current if (a) it is expected to be realized in, or is intended for sale or consumption in, the company's normal operating cycle; or (b) it is held primarily for the purpose of being traded; or (c) it is expected to



NOTES TO CONSOLIDATED FINANCIAL STATEMENTS OF THE GROUP FOR THE FINANCIAL YEAR 2014-15

be realized within twelve months after the reporting date; or (d) it is cash or cash equivalent unless it is restricted from being exchanged or used to settle a liability for at least twelve months after the reporting date. All other assets have been classified as non–current.

A liability has been classified as current when (a) it is expected to be settled in the Company's normal operating cycle; or (b) it is held primarily for the purpose of being traded; or (c) it is due to be settled within twelve months after the reporting date; or (d) the company does not have an unconditional right to defer settlement of the liability for at least twelve months after the reporting date. All other liabilities have been classified as non–current.

An operating cycle is the time between the acquisition of assets for processing and their realisation in cash or cash equivalents.

III) Use of Estimates

The preparation of financial statements in conformity with generally accepted accounting principles (Indian GAAP) requires management to make judgments, estimates and assumptions that affect the reported amounts of revenues, expenses, assets and liabilities and disclosure of contingent liabilities at the date of the financial statements and the results of operations during the reporting period. Although these estimates are based upon management's best knowledge of current events and actions, uncertainty about the assumptions and estimates could result in the outcomes requiring material adjustments to the carrying amounts of assets and liabilities in future period. Any revision to the accounting estimates is recognized prospectively in current and future periods.

IV) Principles of Consolidation

In the preparation of these Consolidated Financial Statements, investments in Subsidiaries, and Joint Venture entities have been accounted for in accordance with AS 21(Accounting for Consolidated Financial Statements), and AS –27 (Financial Reporting of Interests in Joint Ventures) respectively notified under the Companies (Accounting Standards) Rules, 2006 (as amended). The Consolidated Financial Statements have been prepared on the following basis—

- Subsidiary companies have been consolidated on a line-by-line basis by adding together the book values of the like items of assets, liabilities, income and expenses, after eliminating all significant intra-group balances and intra-group transactions and also unrealized profits or losses.
- ii. Interests in the assets, liabilities, income and expenses of the Joint Ventures have been consolidated using proportionate consolidation method. For the purpose of proportionate consolidation, consolidated financial statements of the Joint Ventures and their subsidiaries have been used. Intra Group balances, transactions and unrealized profits/losses have been eliminated to the extent of the Group's proportionate share.
- iii. The difference of the cost to the Company of its investment in Subsidiaries and Joint Ventures over its proportionate share in the equity of the investee company as at the date of acquisition of stake is recognized in the financial statements as Goodwill or Capital Reserve, as the case may be.
- iv. Minorities interest in net profit of consolidated subsidiaries for the year has been identified and adjusted against the income in order to arrive at the net income attributable to the shareholders of the Company. Their share of net assets has been identified and presented in the Consolidated Balance Sheet separately. Where accumulated losses attributable to the minorities are in excess of their equity, in the absence of the contractual obligation on the minorities, the same have been accounted for by the holding company.
- v. As far as possible, the consolidated financial statements have been prepared using uniform accounting policies for like transactions and other events in similar circumstances and are presented, to the extent possible, in the same manner as the Company's stand alone financial statements. Differences in accounting policies have been disclosed separately.
- vi. The financial statements of the Group entities used for the purpose of consolidation are drawn up to same reporting date as that of the Company i.e. year ended March, 31, 2015.

V. Tangible Assets

Fixed assets are stated at cost less accumulated depreciation and impairment losses, if any. Cost comprises the purchase price, borrowing costs if capitalization criteria are met and any attributable cost of bringing the asset to its working condition for its intended use. Any trade discount and rebates are deducted in arriving at the purchase price.

Machinery spares which are specific to a particular item of fixed asset and whose use is expected to be irregular are capitalized as fixed assets.

NOTES TO CONSOLIDATED FINANCIAL STATEMENTS OF THE GROUP FOR THE FINANCIAL YEAR 2014-15

Subsequent expenditure related to an item of fixed asset is added to its book value only if it increases the future benefits from the existing asset beyond its previously assessed standard of performance. All other expenses on existing fixed assets, including day—to—day repair and maintenance expenditure and cost of replacing parts, are charged to the Statement of Profit and Loss for the year during which such expenses are incurred. The replaced assets are discarded at their book value (net of accumulated depreciation) where book values are ascertainable, and at estimated net book values, wherever it is not ascertainable. Replaced assets held for disposal are stated at lower of their net book value and net realizable value and shown under "Other Assets".

Gains or losses arising from derecognition of tangible assets are measured as the difference between the net disposal proceeds and the carrying amount of the asset and are recognized in the Statement of Profit and Loss when the asset is derecognised.

Expenditure directly relating to construction activity are capitalized. Indirect expenditure incurred during construction period is capitalized as part of the indirect construction cost to the extent to which the expenditure are related to construction activity or incidental thereto. Other indirect expenditure (including borrowing costs) incurred during the construction period which are not related to the construction activity nor are incidental thereto are charged to the Statement of Profit and Loss. Income earned during construction period is deducted from the total of the indirect expenditure.

All direct capital expenditure on expansion are capitalized. As regards indirect expenditure on expansion, only that portion is capitalized which represents the marginal increase in such expenditure involved as a result of capital expansion. Both direct and indirect expenditure are capitalized only if they increase the value of the asset beyond its original standard of performance.

VI. Intangibles

Intangible assets acquired separately are measured on initial recognition at cost. The cost of intangible assets acquired in an amalgamation in the nature of purchase is their fair value as at the date of amalgamation. Following initial recognition, intangible assets are carried at cost less accumulated amortization and accumulated impairment losses, if any. Intangibles representing computer software are amortized using the Straight Line Method over the estimated useful lives of three years.

Research and development Costs

Research costs are expensed as incurred. Development expenditure incurred on an individual project is recognized as an intangible asset when the company can demonstrate all the following:

- The technical feasibility of completing the intangible asset so that it will be available for use or sale
- Its intention to complete the asset
- Its ability to use or sell the asset
- How the asset will generate future economic benefits
- The availability of adequate resources to complete the development and to use or sell the asset
- The ability to measure reliably the expenditure attributable to the intangible asset during development.

Following the initial recognition of the development expenditure as an asset, the cost model is applied requiring the asset to be carried at cost less any accumulated amortization and accumulated impairment losses. Amortization of the asset begins when development is complete and the asset is available for use. It is amortized on a straight line basis over the period of expected future benefit from the related project, i.e., the estimated useful life of five years. Amortization is recognized in the statement of profit and loss. During the period of development, the asset is tested for impairment annually.

In case of subsidiary company, expenditure incurred on development of new products as covered under AS–26 for which future economic benefits will flow over a period of time is amortised, over the estimated useful life of the asset or 5 years whichever is earlier.

In case of a subsidiary company, Goodwill is amortized over a period of twenty years, subject to available surplus for the year before amortization of goodwill, based on the order of Hon'ble High Court of Bombay at Panaji (Goa).



VII. Depreciation

- i. Depreciation on tangible fixed assets (other than specific asset referred under para (II) to (VII) below) is provided using the Straight Line Method as per the useful lives of the assets as estimated by the management, which are equal to the rates prescribed under Schedule II of the Companies Act, 2013. For this purpose, a major portion of the plant has been considered as continuous process plant.
- ii Premium paid on acquisition of Leasehold Land is being amortized over the period of the respective leases.
- iii Leasehold Improvements are being depreciated over the primary period of lease or useful lives of the assets, whichever is shorter.
- iv Insurance/Machinery spares are depreciated prospectively over the estimated remaining useful lives of the respective mother assets, which are depreciated as per para (i) above.

VIII. Goodwill

Goodwill represents the difference between the Group's share in the net worth of the investee company and the cost of acquisition at each point of time of making the investment. For this purpose, the Group's share of net worth of the investee company is determined on the basis of the latest financial statements of that company available at the date of acquisition, after making necessary adjustments for material events between the date of such financial statements and the date of respective acquisition.

IX. Impairment

The carrying amounts of Tangible and Intangible fixed assets are reviewed at each balance sheet date if there is any indication of impairment based on internal/external factors. An impairment loss is recognized wherever the carrying amount of an asset exceeds its recoverable amount. The recoverable amount is the greater of the asset's net selling price and value in use. In assessing value in use, the estimated future cash flows are discounted to their present value using a pre–discount rate that reflects current market assessment of the time value of money and rates specific to the asset. After impairment, depreciation is provided on the revised carrying amount of the asset over its remaining useful life.

X. Inventories

- i) Inventories are valued at the lower of Cost and Net Realizable Value (except to the extent stated in (ii) below). The Cost for this purpose is determined as follows:
 - a) Stores and Spares, Fuel Oil, Raw Materials and Packing Materials: Moving weighted average method.
 - b) Work-in-process: Material cost on Moving weighted average method and appropriate manufacturing overheads based on normal operating capacity.
 - c) Finished goods (manufactured): Material cost on Moving weighted average method and appropriate manufacturing overheads based on normal operating capacity including Excise Duty.
 - d) Finished goods (traded): Moving weighted average method.
 - e) Materials and other items held for use in the production of inventories are not written down below cost if the finished products in which they will be incorporated are expected to be sold at or above cost.
 - Net Realisable Value is the estimated selling price including applicable subsidy in the ordinary course of business, less the estimated costs of completion and the estimated costs necessary to make the sale.
- ii) In respect of subsidiary of a joint venture, inventory of waste product lying at various warehouses other than factory are valued at net realizable value.

XI. Investments

Investments that are readily realisable and intended to be held for not more than a year from the date of which such investments are made are classified as current investments. All other investments are classified as long-term investments. On initial recognition, all investments are measured at cost. The cost comprises purchase price and directly attributable acquisition charges such as brokerage, fees and duties. Current investments are carried in the financial statements at lower of cost and fair value determined on an individual investment basis. Long-term investments are carried at cost. However, provision for diminution in value is made to recognize a decline other than temporary in the value of the investments. On disposal of investments, the difference between its carrying amount and net disposal proceeds is charged to the Statement of profit & loss.

XII. Retirement and other Employee Benefits

i. Provident Fund

Retirement benefits in the form of Provident Fund is a defined benefit obligation in respect of the Parent Company and a subsidiary of joint venture company and is provided for on the basis of actuarial valuation of projected unit credit method made at the end of each financial year. The difference between the actuarial valuation of the provident fund of employees at the year end and balance of own managed fund is provided for as liability in the books in terms of the provisions under Employee Provident Fund and Miscellaneous Provisions Act, 1952. Actuarial gains and losses for defined obligation are recognized in full in the year in which they occur in the statement of profit and loss.

In case of other companies in the Group, Provident fund is a define contribution scheme. The companies do not have any other obligation other than contribution made to the fund. The companies recognize contribution payable to the fund scheme as expenditure, when an employee renders the related service. If the contribution payable to the scheme for service received before the balance sheet date exceeds the contribution already paid, the deficit payable to the scheme is recognized as a liability after deducting the contribution already paid. If the contribution already paid exceeds the contribution due for services received before the balance sheet date, then excess is recognized as an asset to the extent that the pre payment will lead to, for example, a reduction in future payment or a cash refund.

ii) Pension Fund

Family Pension Funds and National Pension Scheme are defined contribution schemes. The Group does not have any other obligation other than contribution made to the fund. The Group recognises contribution payable to the fund scheme as expenditure, when an employee renders the related service. If the contribution payable to the scheme for service received before the balance sheet date exceeds the contribution already paid, the deficit payable to the scheme is recognized as a liability after deducting the contribution already paid. If the contribution already paid exceeds the contribution due for services received before the balance sheet date, then excess is recognized as an asset to the extent that the pre payment will lead to, for example, a reduction in future payment or a cash refund.

iii) Gratuity

In respect of the Group, retirement benefit in the form of gratuity is defined benefit obligation and is provided for on the basis of an actuarial valuation on projected unit credit method made at the end of each financial year (except in case of a Joint Venture Company where the number of employees are below 50 and it is provided for on gross undiscounted basis. The company estimates the impact of actuarial valuation to be negligible).

The Parent Company, a subsidiary and a subsidiary of joint venture have taken insurance policy under the Group Gratuity Scheme with the Life Insurance Corporation of India (LIC) to cover the gratuity liability of the employees and actuarial gains and losses for defined benefit plan is recognized in full in the period in which they occur in the statement of profit and loss.

iv) Post Employment Medical Benefit

In respect of a subsidiary of a joint venture, post employment medical benefit is a defined benefit obligation which is provided for based on actuarial valuation on projected unit credit method made at the end of each financial year. Actuarial gains and losses are immediately taken to the statement of Profit and Loss and are not deferred.

v) Leave Encashment

Accumulated leave, which is expected to be utilised within the next 12 months, is treated as short–term employees benefit. The Group measures the expected cost of such absences as the additional amount that it expects to pay as a result of the unused entitlement that has accumulated at the reporting date.

The Group treats accumulated leave expected to be carried forward beyond twelve months as long term employee benefit for measurement purpose. Such long term compensated absences are provided for based on actuarial valuation using the projected unit credit method at the year end (except in case of Joint Venture Company where the number of employees are below 50 and it is provided for on gross undiscounted basis. The company estimates the impact of actuarial valuation to be negligible). Actuarial gains/losses are immediately taken to the statement of Profit and Loss and are not deferred.

ZUARI AGRO CHEMICALS LIMITED adventz

NOTES TO CONSOLIDATED FINANCIAL STATEMENTS OF THE GROUP FOR THE FINANCIAL YEAR 2014-15

The Group presents the leave as a current liability in the balance sheet; to the extent it does not have an unconditional right to defer the settlement for 12 months after the reporting date. Where the Group has the unconditional legal and contractual right to defer the settlement for a period beyond 12 months, the same is presented as non–current liability.

vi) Superannuation, Contributory Pension Fund and Death Benevolent Fund

The Parent Company, a subsidiary company and a subsidiary of the joint venture have approved Superannuation Fund and Contributory Pension Fund which are defined contribution schemes. These companies have no obligation, other than contribution payable to the Superannuation Fund and Contributory Pension Fund to Life Insurance Corporation of India (LIC) against the insurance policies taken with them. These companies recognize contribution payable to the fund scheme as expenditure, when an employee renders the related service. If the contribution payable to the scheme for service received before the balance sheet date exceeds the contribution already paid, the deficit payable to the scheme is recognized as a liability after deducting the contribution already paid. If the contribution already paid exceeds the contribution due for services received before the balance sheet date, then excess is recognized as an asset to the extent that the pre payment will lead to, for example, a reduction in future payment or a cash refund.

One of the subsidiary of joint venture company also has a Death Benevolent Fund which is a defined contribution scheme, the company has no obligation other than contribution payable to the Fund to Life Insurance Corporation of India (LIC) against the insurance policy taken with them. This company recognises contribution payable to the fund scheme as expenditure, when an employee renders the related service. If the contribution payable to the scheme for service received before the balance sheet date exceeds the contribution already paid, the deficit payable to the scheme is recognized as a liability after deducting the contribution already paid. If the contribution already paid exceeds the contribution due for services received before the balance sheet date, then excess is recognized as an asset to the extent that the pre payment will lead to, for example, a reduction in future payment or a cash refund.

XIII. Foreign Currency Transactions

i. Initial recognition:

Foreign currency transactions are recorded in the reporting currency, by applying to the foreign currency amount the exchange rate between the reporting currency and the foreign currency at the date of the transaction.

ii. Conversion:

Foreign currency monetary items are retranslated using the exchange rate prevailing at the reporting date. Non-monetary items which are carried in terms of historical cost denominated in a foreign currency are reported using the exchange rate at the date of the transaction; and non-monetary items which are carried at fair value or other similar valuation denominated in a foreign currency are reported using the exchange rates that existed when the values were determined.

iii. Exchange Differences:

The Group accounts for exchange differences arising on translation / settlement of foreign currency monetary items as below:

- a) Exchange differences arising on long-term foreign currency monetary items related to acquisition of a fixed asset are capitalized and depreciated over the remaining useful life of the asset.
- b) Exchange differences arising on other long-term foreign currency monetary items are accumulated in the 'Foreign Currency Monetary Item Translation Difference Account' and amortized over the remaining life of the concerned monetary item.
- c) All other exchange differences are recognized as income or as expense in the period in which they arise

For the purpose of (a) and (b) above, the Group treat a foreign monetary item as "long-term foreign currency monetary item", if it has a term of 12 months or more at the date of its origination. In accordance with MCA circular dated 09th August, 2012, exchange differences for this purpose, are total differences arising on long-term foreign currency monetary items for the period. In other words, the Group does not differentiate between exchange differences arising from foreign currency borrowings to the extent they are regarded as an adjustment to the interest cost and other exchange difference.

iv. Forward exchange contracts entered into to hedge foreign currency risk of an existing asset/ liability:

The premium or discount arising at the inception of forward exchange contracts is amortized as expense or income over the life of the contract. Exchange differences on such contracts are recognized in the Statement of Profit and Loss in the year in which the exchange rates change. Any profit or loss arising on cancellation or renewal of forward exchange contract is recognized as income or as expense for the year. Any gain/ loss (including premium or discount arising at the inception of foreign exchange contract till the date the concerned fixed asset is put to use) arising on forward contracts which are long-term foreign currency monetary items is recognized in accordance with paragraph (iii)(a) and (iii)(b) above.

XIV. Government Grants and subsidies

In case of the Parent Company and a joint venture, grants and subsidies from the government are recognized when there is a reasonable assurance that the grant or subsidy will be received and all attaching conditions will be complied with.

When the grant or subsidy relates to an expense item, it is recognized as income over the periods necessary to match them on a systematic basis to the costs, which it is intended to compensate.

Where the grant or subsidy relates to an asset, its value is deducted from the gross value of the asset concerned in arriving at the carrying amount of the related asset.

XV. Leases

Operating Lease

Where the Company is the lessee:

Leases, where the lessor effectively retain substantially all the risks and benefits of ownership of the leased item, are classified as operating leases. Operating lease payments are recognized as an expense in the Statement of Profit and Loss on a straight-line basis over the lease term.

XVI. Accounting for taxes

Tax expense comprises current and deferred tax. Current income tax is measured at the amount expected to be paid to the tax authorities in accordance with the Income Tax Act, 1961. Deferred income taxes reflect the impact of timing differences between taxable income and accounting income for the year and reversal of timing differences of earlier years. Deferred tax is measured based on the tax rates and the tax laws enacted or substantively enacted at the balance sheet date.

Deferred tax assets are recognized only to the extent that there is reasonable certainty that sufficient future taxable income will be available against which such deferred tax assets can be realized. In situations where the company (within the Group) has carry forward of unabsorbed depreciation and tax losses, deferred tax assets are recognized only if there is virtual certainty supported by convincing evidence that such deferred tax assets can be realized against future taxable profits. Unrecognized deferred tax assets of earlier years are re—assessed at each balance sheet date and recognized to the extent that it has become reasonably certain or virtually certain, as the case may be, that sufficient future taxable income will be available against which such deferred tax assets can be realized.

Deferred tax assets and deferred tax liabilities are offset, if a legally enforceable right exists to set–off current tax assets against current tax liabilities and the deferred tax assets and deferred tax liabilities relate to the same taxable entity and the same taxation authority.

The carrying amount of deferred tax assets are reviewed at each balance sheet date. The company (within the Group), writes—down the carrying amount of a deferred tax asset to the extent that it is no longer reasonably certain or virtually certain, as the case may be, that sufficient future taxable income will be available against which deferred tax asset can be realized. Any such write—down is reversed to the extent that it becomes reasonably certain or virtually certain, as the case may be, that sufficient future taxable income will be available.

Minimum Alternate Tax (MAT) paid in a year is charged to the statement of profit and loss as current tax. MAT Credit is recognized as an asset only when and to the extent there is convincing evidence that the company (within the Group) will pay normal income tax during the specified period i.e. the period for which MAT credit is allowed to be carried forward. In the year in which the Minimum Alternate Tax (MAT) credit becomes eligible to be recognized as an asset in accordance with the recommendations contained in Guidance Note issued by Institute of Chartered Accountants



ZUARI AGRO CHEMICALS LIMITED **adventz**

of India, the said asset is created by way of a credit to the Statement of Profit and Loss and shown as MAT Credit Entitlement. The company (within the Group) reviews the same at each balance sheet date and writes down the carrying amount of MAT Credit Entitlement to the extent there is no longer convincing evidence to the effect that company (within the Group) will pay normal income tax during the specified period.

NOTES TO CONSOLIDATED FINANCIAL STATEMENTS OF THE GROUP FOR THE FINANCIAL YEAR 2014-15

XVII. Revenue Recognition

Revenue is recognized to the extent that it is probable that the economic benefits will flow to the company and the revenue can be reliably measured.

i. Revenue from sale of goods, including concession in respect of Urea, Di-ammonium Phosphate (DAP), Muriate of Potash (MOP) and Complex Fertilisers receivable from the Government of India under the New Pricing Scheme / Concession Scheme, is recognized when the significant risk and rewards of ownership of the goods have passed to the customers. The company collects sales taxes and Value Added Taxes (VAT) on behalf of the Government and, therefore, these are not economic benefits flowing to the company. Hence, they are excluded from revenue. Excise Duty deducted from turnover (gross) is the amount that is included in the amount of turnover (gross) and not the entire amount of liability assessed during the year.

Concessions in respect of Urea as notified under the New Pricing Scheme is recognized with adjustments for escalation/de–escalation in the prices of inputs and other adjustments as estimated by the management in accordance with the known policy parameters in this regard.

Subsidy for Phosphatic and Potassic (P&K) fertilizers are recognized as per the rates notified by the Government of India in accordance with Nutrient Based Subsidy Policy from time to time. No subsidy is recognized on exports of ferrtilisers.

Uniform freight subsidy on Urea, Complex fertilizers, Imported DAP & MOP has been accounted for in accordance with the parameters and notified rates.

- ii. Scrap / Waste (treated waste) products lying at the factory are accounted for in the year of sale.
- iii. Insurance claim and receivable on account of interest from dealers on delayed payment are accounted for to the extent the Group is reasonably certain of their ultimate collection. Other interest Income is recognized on a time proportion basis taking into account the amount outstanding and the rate applicable.
- iv. Dispatch money on shipment are accounted for based on realization or acceptance of claim and netted with demurrage expenses.
- v. Revenue is recognized as per the terms of contracts with customer when the related services are performed.
- vi. Dividend is recognized when the shareholders' right to receive payment is established by the balance sheet date.

XVIII. Borrowing costs

Borrowing costs includes interest, exchange differences arising from foreign currency borrowings to the extent they are regarded as an adjustment to the interest cost and amortization of ancillary costs incurred in connection with the arrangement of borrowings.

Borrowing costs directly attributable to the acquisition, construction or production of an asset that necessarily takes a substantial period of time to get ready for its intended use or sale are capitalized as part of the cost of the respective asset. All other borrowing costs are expensed in the period they occur.

XIX. Provision

A provision is recognized when an enterprise has a present obligation as a result of past event and it is probable that an outflow of resources will be required to settle the obligation, in respect of which a reliable estimate can be made. Provisions are not discounted to their present value and are determined based on best estimates required to settle the obligation at the balance sheet date. These are reviewed at each balance sheet date and adjusted to reflect the current best estimates.

XX. Earnings per Share

Basic Earnings per Share (EPS) is calculated by dividing the net profit or loss for the year attributable to the equity shareholders (after deducting attributable taxes) by the weighted average number of equity shares outstanding during the year.

For the purpose of calculating diluted earnings per share, net profit or loss for the year attributable to equity shareholders and the weighted average number of shares outstanding during the year are adjusted for the effects of all dilutive Potential Equity Shares.

XXI. Derivative Instruments

In accordance with the ICAI announcement, derivative contracts , other than foreign currency forward contracts covered under AS 11, are marked to market on portfolio basis, and the net loss, if any, after considering the offsetting effect of gain on the underlying hedged item, is charged to the Statement of Profit and Loss. Net gain, if any, after considering the offsetting effect of loss on the underlying hedged item, is ignored.

XXII. Contingent Liabilities

A contingent liability is a possible obligation that arises from past events whose existence will be confirmed by the occurrence or non–occurrence of one or more uncertain future events beyond the control of the Company or a present obligation that is not recognised because it is not probable that an outflow of resources will be required to settle the obligation. A Contingent liability also arises in extremely rare cases where there is liability that cannot be recognised because it cannot be measured reliably. The Company does not recognise a contingent liability but discloses its existence in the financial statements.

XXIII. Research and Development Expenditure

Research and Development expenditure of revenue nature are charged to Statement of Profit and Loss, while capital expenditure is added to the cost of fixed assets in the year in which these are incurred.

XXIV. Cash and Cash Equivalents

Cash and cash equivalents in the cash flow statement comprises cash at bank and in hand and short term investments with original maturity periods of three months or less.

XXV. Fertiliser Companies' Government of India Special Bonds

Fertiliser Companies' Government of India Special Bonds issued by Government of India in lieu of subsidy receivables are intended to be kept for short term purposes and are valued at lower of cost and market value. These bonds are included in 'Other Assets'.

XXVI. Segment reporting

The Group prepares its segment information in conformity with the accounting policies adopted for preparing and presenting the financial statements of the Group as a whole.

 -This space has been intentionally left blank ————————————————————————————————————

3. Share Capital

₹ in lacs

Particulars Particulars	31st March, 2015	31st March, 2014
Authorised :		
6,50,00,000 (31st March, 2014:: 4,20,58,006) Equity Shares of ₹ 10/– Each	6,500.00	4,205.80
	6,500.00	4,205.80
Issued *		
4,20,58,006 (31st March, 2014: 4,20,58,006) Equity Shares of ₹ 10/– Each Fully paid	4,205.80	4,205.80
Subscribed and Paid-up *		
4,20,58,006 (31st March, 2014:: 4,20,58,006) Equity Shares of ₹ 10/– Each Fully paid	4,205.80	4,205.80
Total	4,205.80	4,205.80

a. Reconcilation of shares outstanding at the beginning and end of the reporting year

Equiby Shares	31 st March, 2015		31 st March, 2014	
Equity Shares	in Numbers	₹ in lacs	in Numbers	₹ in lacs
At the beginning of the year	4205,80,06	4,205.80	4205,80,06	4,205.80
Issued during the year	-	-	-	-
Outstanding at the end of the year	4205,80,06	4,205.80	4205,80,06	4,205.80

b. Terms/Rights attached to equity Shares

The parent company has only one class of equity shares having a par value of ₹ 10/– Share. Each share holder of equity shares is entitled to one vote per share. The parent Company declares and pay dividends in Indian rupees. The dividend proposed by Board of Directors is subject to the approval of shareholders in the ensuing Annual General Meeting.

During the year ended 31st March, 2015, the amount of per share dividend recognised as distribution by the parent company to equity shareholders was ₹2/– per share, subject to the approval of shareholders (31st March, 2014 :: ₹3/–)

In the event of liquidation of the Parent Company, the holders of equity shares will be entitled to receive remaining assets of the Parent Company, after distribution of all preferential amounts. The distribution will be in proportion to the number of equity shares held by the shareholders.

c. Details of Shareholders holding more than 5% of shares in the Company

Name of Shareholder	31 st March, 2015		31 st March, 2014	
Name of Shareholder	No. of Shares held	% Holding in Class	No. of Shares held	% Holding in Class
Zuari Global Limited	84,11,601	20.00	84,11,601	20.00
SIL Investments Limited	32,08,000	7.63	32,08,000	7.63
Texmaco Infrastructure & Holdings Limited	30,00,125	7.13	30,00,125	7.13
Globalware Trading & Holdings Limited	70,12,000	16.67	70,12,000	16.67
Zuari Management Services Limited	50,78,909	12.08	50,78,909	12.08

As per records of the Parent Company including its register of share holders/members and other declarations received from share holders regarding beneficial interest, the above share holding represents both legal and beneficial ownership of shares.

d. Shares issued for consideration other than cash, during the period of five years immediately preceding the reporting date:

Equity Shares	31st March, 2015		31st March, 2014	
	in Numbers	₹ in lacs	in Numbers	₹ in lacs
Equity shares allotted as fully paid—up pursuant to the Scheme of Arrangement and Demeger for consideration other than cash		2,944.06	294,40,604	2,944.06

^{*} Pursuant to the Scheme of Arrangement and Demerger ("the Scheme") between Zuari Agro Chemicals Limited and Zuari Global Limited, Zuari Agro Chemicals Limited had issued 29,440,604 equity shares of ₹ 10/− each aggregating to ₹ 2944.06 to the existing shareholders of Zuari Global Limited in the ratio of 1 fully paid up Equity share of ₹ 10/− each of Zuari Agro Chemicals Limited during the financial year ending 31st March, 2013. Out of the above shares issued pursuant to the Scheme, 8,051 (previous year 8,051) Equity Shares entitlements have been kept in abeyance pursuant to Section 206A of the Companies Act, 1956 in accordance with instructions from the Special Court (Trial of Offences relating to Transactions in Securities) Act, 1992 and in respect of shareholders who could not exercise their rights in view of disputes, mistakes, discrepancy in holdings, etc.

4. Reserves and Surplus

Particulars	31st March, 2015	31st March, 2014
Capital Reserve		
Balance as per last financial statements	18,105.05	17,364.59
Arising on Consolidation (Refer Note No. 32 (b))	-	740.46
Closing Balance	18,105.05	18,105.05
Business Restructuring Reserve *		-
Balance as per last financial statements	65,404.84	65,404.84
Add : Additions during the year	-	-
Closing Balance	65,404.84	65,404.84
General Reserve		
Balance as per last financial statements	6,000.00	5,500.00
Add: Amount transferred from surplus balance in the statement of profit and loss	150.00	500.00
Closing Balance	6,150.00	6,000.00
Surplus / (deficit) in the statement of profit and loss		
Balance as per last financial statements	8,024.52	14,426.08
Charged to Reserves due to implementation of Schedule II of the Companies Act 2013 (net of deferred tax reversal of ₹ 232.79 lacs)	(944.39)	_
Net Profit/(Loss) for the year	897.25	(4,425.39)
Less : Appropriations		
Proposed final equity dividends:: ₹ 2/- per equity share (31st March, 2014:: ₹ 3.00/- Per Equity Share)	841.16	1,261.74
Tax on proposed equity dividend	171.24	214.43
Transfer to general reserve	150.00	500.00
Total appropriations	1,162.40	1,976.17
Net surplus in the statement of profit and loss	6,814.98	8,024.52
Foreign currency translation reserve		



₹ in lacs

Particulars	31st March, 2015	31st March, 2014
Balance as per last financial statements	-	-
Exchange difference during the year on net investment in non – integral operations	(0.14)	-
Closing balance	(0.14)	=
Total Reserves and Surplus	96,474.73	97,534.41

^{*} The said reserve be treated as free reserve and be restricted and not utilised for declaration of dividend by the Parent Company.

5. Minority Interest

₹ in lacs

Particulars	31st March, 2015	31st March, 2014
Percentage Share of Minority	19.55 %	19.55 %
Share in Equity Share Capital	5,624.45	5,624.45
Share in the Reserves	4,728.78	4,305.25
Total	10,353.23	9,929.70

6. Long Term Borrowings

Particulars	Non Current		Current Maturities	
	31st March, 2015	31st March, 2014	31st March, 2015	31st March, 2014
Foreign currency term loan from financial institution (secured)	12,170.44	15,024.95	3,477.27	=
Indian rupee term loan from banks (secured)	9,899.00	1,953.00	500.00	688.58
	22,069.44	16,977.95	3,977.27	688.58
Less : Amount disclosed under the head Other Current Liabilities (Refer Note no 8)	-	-	3,977.27	688.58
Total	22,069.44	16,977.95	_	_

- In case of a subsidiary, an Indian rupee loan from Bank of Rs Nil (including current maturities Rs Nil) (31st March, 2014 :: ₹ 240.13 lacs (including current maturities ₹ 240.13 lacs)) carried interest @ BPLR plus 1%. The loan was repayable in 10 half yearly instalments along with interest, from the date of loan (April 7, 2010). The loan was secured by equitable mortgage of land, hypothecation of stock in trade, book debt, plant and machinery and vehicles, both present and future.
- 2. An Indian rupee loan from Bank of ₹ 2649.00 lacs (including Current Maturities ₹ 500.00 lacs) [31st March, 2014 :: ₹ 2245.00 lacs (including Current Maturities ₹ 292.00 lacs)] carries interest rate of 12.00 % p.a. The loan is repayable in 24 quarterly installments starting from December, 2014. The loan is secured by equitable mortgage of land at Mahad & hypothecation of plant, machinery & other movables of the subsidiary company.
- 3. Foreign Currency Loan taken from International Financial Corporation(IFC) in respect of subsidiary of a joint venture at an interest rate of 6 month LIBOR + 2.85% p.a (3.35% p.a w.e.f. 1st November 2014) and repayable in 9 half yearly installments of USD 55.55 lacs commencing from 15th June 2015, The loan is secured by way of First pari passu with the mortgages and charges created in respect of immovable properties and movable properties and Second pari passu with the charges created in respect of current assets excluding GOI Bonds specifically pledged to HDFC Bank.
- 4. In case of joint venture company, an Indian rupee loan of ₹ Nil (including current maturities of ₹ Nil) [31st March, 2014 :: ₹ 156.45 lacs (including current maturities ₹ 156.45 lacs)] carried floating interest rate at Corporation Bank Benchmark Advance Rate (COBAR) plus 1.85%. The loan was repayable in 54 monthly installments starting from October, 2010. The loan was secured by first charge against the factory land and building, plant and machinery, movable assets of the project and a negative lien on the assets of the company.

5. In case of a subsidiary of Joint venture, term loans from banks of ₹ 7,750.00 lacs (including current maturities ₹ Nil) [31st March, 2014 :: ₹ Nil (including current maturities ₹ Nil)] first pari passu with the mortgages and charges created in respect of immovable properties and movable properties (other than leasehold land of 482.04 acres and Second pari passu with the charges created in respect of current assets at an interest rate 11.60% – 11.75% and repayable in 20 quarterly instalments.

7. Deferred tax liabilities (Net)

₹ in lacs

Particulars	31st March, 2015	31st March, 2014
Deferred tax liabilities		
Fixed assets Impact of difference between tax depreciation and depreciation / amortisation charged for the financial reporting	6,766.53	5,442.64
Payment of statutory dues, not debited to Statement of Profit and Loss but claimed in Income tax	346.08	309.00
Others	-	9.62
Gross deferred tax liabilities	7,112.61	5,761.26
Deferred tax assets		
Provision for doubtful debts and advances	132.94	115.67
Expenses allowable in Income tax on payment basis and deposition of Statutory dues	3,053.63	2,988.18
Brought forward losses and unabsorbed depreciation	2,608.49	2,703.68
Gross deferred tax assets	5,795.06	5,807.53
	1,317.55	(46.27)
Less deferred tax assets (net) not recognised by the subsidiary of a Joint venture	1,283.94	1,787.79
Net deferred tax liabilities/(assets)	2,601.49	1,741.52

In respect of subsidiary of joint venture and two subsidiaries, deferred tax assets in respect of unabsorbed depreciation and business losses have not been created in the absence of taxable profit which will be available for set off against profits in future years in terms of Accounting Standard AS–22 (Accounting for taxes on income).

8. Other Liabilities

Particulars	Non Current		Current	
	31st March, 2015	31st March, 2014	31st March, 2015	31st March, 2014
Trade payables (Refer Note no. 52 for details of dues to Micro and Small Enterprises)	18.41	_	1,13,922.71	69,939.47
	18.41	_	1,13,922.71	69,939.47
Other Liabilities				
Trade deposits – dealers	7,603.00	6,710.18	286.08	289.31
Current maturities of long term borrowings (Refer Note No. 6)	-	_	3,977.27	688.58
Unclaimed statutory liabilities to be credited to Investor Education and Protection Fund as and when due:				
- Unclaimed dividends	-	=	14.62	9.62



₹ in lacs

Particulars	Non Current		Current	
Particulars	31st March, 2015	31st March, 2014	31st March, 2015	31st March, 2014
Interest accrued but not due on loans and deposits	-	-	951.72	375.91
Deferred income – PSI grant (Refer Note no 54)	71.76	46.02	7.64	3.07
Interest accrued and due on borrowings	-	-	-	20.68
Forward cover payable	-	124.45	4,513.17	11,290.06
Advances from dealers and others	-	-	9,009.63	11,588.32
Payables towards capital goods	9.01	721.14	3,536.53	758.22
Interest on other dues	-	-	14.27	66.77
Employee benefit payable	-	-	602.01	678.84
Statutory obligations	-	-	7,203.88	6,929.98
Other dues	-	_	315.06	16.14
	7,683.77	7,601.79	30,431.88	32,715.50
Total	7,702.18	7,601.79	1,44,354.59	1,02,654.97

9. Provisions

Particulars Particulars	Long	-term	Short-term		
Particulars	31st March, 2015	31st March, 2014	31st March, 2015	31st March, 2014	
Provision for employee benefits					
Gratuity (Refer note no. 48 (i))	0.22	1.97	291.72	13.74	
Provision for voluntary retirement scheme	45.10	68.73	22.83	35.57	
Post retirement medical benefits (Refer note no.48(ii))	113.53	162.78	3.25	31.30	
Leave encashment	-	-	3,644.04	3,820.67	
	158.85	233.48	3,961.84	3,901.28	
Others provisions					
Provision for current tax	-	-	191.58	146.95	
Provision for wealth tax	_	-	114.97	5.65	
Provision for proposed equity dividend	-	-	841.16	1,261.74	
Provision for tax on proposed equity dividend	-	-	171.24	214.43	
Provision for contractors	145.24	135.59	-	-	
Others	_	-	1,194.05	1,284.68	
	145.24	135.59	2,513.00	2,913.45	
Total	304.09	369.07	6,474.84	6,814.73	

a) The movement for "Provision - Contractors" during the year is as follows :-

₹ in lacs

Particulars	31st March, 2015	31st March, 2014
Opening balance	135.59	84.05
Additions during the year	10.95	51.54
Amount used during the year	(1.30)	-
Closing balance	145.24	135.59

b) The movement for "Provision – Others" during the year is as follows :-

₹ in lacs

Particulars	31st March, 2015	31st March, 2014
Opening balance	1,284.68	1,228.17
Additions during the year	72.99	105.16
Amount used during the year	-	(48.65)
Unused amount reversed during the year	(163.62)	-
Closing balance **	1,194.05	1,284.68

^{**} Includes the following provisions

₹ in lacs

Particulars	31st March, 2015	31st March, 2014
Ground rent (Refer Note no. 40 below)	784.64	715.64
Land compensation (including interest) (Refer Note no. 41 below)	175.09	175.09
Employees' state insurance (Refer Note no. 42 below)	86.96	83.60
Provision for others (freight claim)	147.36	310.35
Total	1,194.05	1,284.68

10. Short term borrowings

	Particulars	31st March, 2015	31st March, 2014
Sec	ured – From Banks		
a.	Cash Credit (Including working capital demand loans) (The rate of Interest on Cash Credit varies between 10.20% – 13.50% and are repayable on demand)	97,521.73	1,10,022.54
b.	Buyers Credit (The rate of Interest on buyers credit varies between 0.55% – 1.66% and are repayable over a period of 148 – 360 days)	1,24,323.61	1,17,839.46
c.	Short Term Loans 10.90 % bridge loan to be secured against subsidy receivable of the Parent company. Repayable at the end of 60th day from the date of allotment)	30,000.00	30,000.00
d.	Short term loan from SBI consortium (Nil (31st March, 2014: 10.40%) (including Nil (31st March, 2014: 8.00%) paid directly by Government of India to the bank) secured against subsidy receivable of equal amount from GOI, Ministry of Chemicals and Fertlizer under Special Banking Arrangement).	-	55,014.06



ZUARI AGRO CHEMICALS LIMITED Adventz

NOTES TO CONSOLIDATED FINANCIAL STATEMENTS OF THE GROUP FOR THE FINANCIAL YEAR 2014-15

	Particulars	31st March, 2015	31st March, 2014
е.	Bill discounted with Bank (The rate of interest 10.30% and repayable over a period of 19 to 45 days)	3,823.28	4,280.16
f.	Suppliers Credit (The loan is taken at a rate 0.60% – 0.65 % and repayable over a period of 53 to 80 days)	5,673.77	_
g.	Others (The loan is taken at a rate of 10.00% (31st March, 2014: 10.05% to 10.50%) and repayable within 20 to 55 days. The loan is secured by Government of India Fertiliser Bonds held by the subsidiary of joint venture)	19,735.00	19,734.97
	Secured Borrowings	2,81,077.39	3,36,891.19
Uns	ecured		
a.	Short term loan from banks (The rate of Interest on loans varies between 11.00% – 11.25% (31st March, 2014 10.25% – 11.50%) and are repayable over a period of 30 to 90 days)	35,750.00	20,000.00
b.	Buyers Credit (The loan carries an interest LIBOR plus 0.55% – 0.66% and are repayable over a tenure up to 6 months)	227.89	100.78
c.	Bill discounted with Bank (The rate of interest 10.30% and repayable over a period of 19 to 45 days)	249.96	-
	Unsecured Borrowings	36,227.85	20,100.78
Tota	ı	3,17,305.24	3,56,991.97

- (a) The Cash credit (including working capital demand loans) of ₹ 68,912.43 lacs (31st March, 2014 :: ₹ 67,648.03 lacs) and Buyers credit of ₹ 1,04,288.59 lacs (31st March,2014 :: ₹ 91,895.40 lacs) are secured by the first charge by way of hypothecation on the current assets (excluding assets against which specific loans have been obtained), both present and future, wherever situated pertaining to the Parent Company and the Parent Company's present and future book debts outstanding, moneys receivable, claims, bills, contracts, engagements, rights and assets.
- (b) The Buyers Credit of ₹ 20,035.02 lacs (31st March, 2014 :: ₹ 25,944.06 lacs), Cash credit (including working capital demand loans) of ₹ 25,833.97 lacs (31st March, 2014 :: ₹ 41,398.91 lacs) and Suppliers Credit of ₹ 5,673.77 lacs (31st March, 2014 ₹ Nil) are secured by first charge by way of hypothecation on all current assets and second charge on all immovable and movable properties of the subsidiary of the joint venture company (other than current assets hypothecated in favour of Banks by way of First Charge and leasehold land of 482.04 acres, both present and future, on pari passu basis in favour of all consortium banks.
- (c) In respect of a subsidiary, Cash credit of ₹ 731.24 lacs (31st March, 2014:: ₹ 712.87 lacs) from banks is secured by equitable mortgage of, land, hypothecation of stock in trade, book debt, plant and machinery and vehicles, both present and future. The credit is repayable on demand.
- (d) In respect of joint venture company, Cash credit ₹ 332.09 lacs (31st March, 2014 :: ₹ 253.72 lacs) is availed from Corporation Bank and is repayable on demand and is secured by hypothecation of inventory cum book debts and all current assets of that company.
- (e) In respect of the subsidiary of the joint venture company, bill discounted from bank of ₹ 3,823.28 lacs (31st March, 2014: ₹ 4,280.16 lacs) is against letter of credit issued by another bank which is having security by First Charge by way of hypothecation on all current assets and Second Charge on all immovable & movable properties of the Company (other than current assets hypothecated in favour of Banks by way of First Charge and leasehold land of 482.04 acres) both present and future on pari–passu basis in favour of all consortium banks.
- (f) In respect of a subsidiary, Cash credit of ₹ 1,712 lacs (31st March, 2014: ₹ Nil) is secured by hypothetication of inventories and book debts.

11.1 Tangible assets

₹ in lacs

Particulars	Freehold Land	Land (leasehold)	Leasehold Improve– ments	Buildings	Railway Siding	Plant & machinery	Furniture & fixtures	Office equipment	Vehicles	Total
Cost										
As at 1st April, 2013	643.26	40.18	6.27	14,998.61	1,941.78	72,425.34	879.26	2,105.84	955.02	93,995.56
Additions during the year	389.71	63.17	-	1,244.75	-	8,871.42	31.00	380.49	33.24	11,013.78
Disposals during the year	20.58	_	-	0.40	-	1,113.36	16.45	43.52	150.04	1,344.35
Exchange differences	_	_	-	-	-	73.77	-	-	-	73.77
Borrowing Costs	_	_	-	-	-	11.47	-	-	-	11.47
As at 31st March, 2014	1,012.39	103.35	6.27	16,242.96	1,941.78	80,268.64	893.81	2,442.81	838.22	1,03,750.23
Additions during the year	0.54	0.41	-	573.10	151.66	6,573.65	130.62	330.10	232.05	7,992.12
Disposals during the year	-	-	-	0.38	-	1,341.75	26.03	140.49	180.54	1,689.20
Exchange differences	-	-	-	-	-	108.07	=	-	=	108.07
Borrowing Costs	-	-	-	-	-	21.44	=	-	=	21.44
As at 31st March, 2015	1,012.93	103.76	6.27	16,815.68	2,093.44	85,630.04	998.40	2,632.41	889.73	1,10,182.66
Depreciation										
As at 1st April, 2013	-	7.79	6.27	7,297.87	1,448.81	47,947.09	535.81	1,407.44	325.11	58,976.19
Charge for the year	-	0.44	-	439.62	72.93	2,551.37	46.20	126.70	80.40	3,317.65
Deductions during the year	-	-	-	0.11	-	919.48	11.25	39.16	80.74	1,050.74
As at 31st March, 2014	_	8.23	6.27	7,737.38	1,521.74	49,578.98	570.76	1,494.98	324.77	61,243.10
Charge for the year	-	0.44	-	375.95	26.73	1,970.56	75.62	255.93	124.14	2,829.36
Charged to Reserves due to implementation of Schedule II of the Companies Act, 2013	-	_	-	667.06	127.29	339.57	25.10	133.96	0.12	1,293.10
Deductions during the year	_	-	-	0.38	-	1,228.93	11.32	133.10	90.75	1,464.48
As at 31st March, 2015	-	8.66	6.27	8,780.01	1,675.76	50,660.17	660.16	1,751.77	358.28	63,901.08
Net block										
As at 31st March, 2014	1,012.39	95.12	-	8,505.58	420.04	30,689.66	323.05	947.83	513.45	42,507.13
As at 31st March, 2015	1,012.93	95.10	_	8,035.67	417.68	34,969.87	338.24	880.65	531.45	46,281.58

Notes:

⁽¹⁾ Additions to buildings during the year include ₹ Nil (Previous year ₹ 17.50 lacs) constructed/errected on rented land.

⁽²⁾ In respect of a subsidiary of a joint venture conveyance deed /patta have been executed for 2,104.05 acres (Zuari Agro Group's proportionate share 1,052.03 acres) against possession of 2,282.40 acres (Zuari Agro Chemicals Group's proportionate share 1,141.20 acres of land owned by the entity).

11.2 Intangible assets

₹ in lacs

Particulars	Software	Internally Generated Asset	Goodwill (as per scheme of amalgamation)	Total
Gross block				
As at 1st April, 2013	1,204.15	273.04	576.57	2,053.76
Additions during the year	188.65	-	-	188.65
Disposal during the year	-	-	-	-
As at 31st March, 2014	1,392.80	273.04	576.57	2,242.41
Purchase/Generation	170.06	-	-	170.06
Deductions	0.81	-	-	0.81
As at 31st March, 2015	1,562.05	273.04	576.57	2,411.66
Amortization				
As at 1st April, 2013	1,142.51	199.49	172.97	1,514.97
Charge for the year	59.00	24.97	-	83.97
Deductions	-	-	-	-
As at 31st March, 2014	1,201.51	224.46	172.97	1,598.94
Charge for the year	151.23	24.98	-	176.21
Deductions	0.54	-	-	0.54
As at 31st March, 2015	1,352.21	249.44	172.97	1,774.61
Net block				
As at 31st March, 2014	191.29	48.58	403.60	643.47
As at 31st March, 2015	209.85	23.60	403.60	637.05

Note:

In respect of a subsidiary company, goodwill had been amortized during the last year, pursuant to the scheme of Amalgamation approved by the High Court of Bombay at Panaji (Goa) in an earlier year. As per the order of the High Court of Bombay at Panaji (Goa), Goodwill needs to be amortized over a period of twenty years, without having regard to the Accounting Standard, subject to available surplus for the year before amortization of goodwill.

11.3 Pre-operative and Trial run expenses (pending allocation) (included under Capital Work in Progress)

Particulars	As at 31st March, 2015	As at 31st March, 2014
Opening Balance brought forward	2,176.91	889.24
Cost of raw materials consumed	1,504.05	-
Employee benefits expenses		
Salaries, wages and bonus	196.19	341.55
Staff welfare expenses	1.86	6.02
Other Expenses		
Stores and spares Consumed	64.46	-

₹ in lacs

Particulars	As at 31st March, 2015	As at 31st March, 2014
Power and fuel	145.13	6.42
Bagging and other contracting charges	118.24	-
Outward freight and handling	43.54	-
Rent	(5.74)	10.80
Rates and taxes	15.82	17.88
Insurance	36.24	29.94
Exchange differences (net)	834.31	382.14
Miscellaneous expenses	95.78	68.41
Borrowing Costs		
Interest expenses	1,069.36	771.48
Bank charges	144.37	53.98
Interest Income on Bank Deposits	(17.44)	(304.83)
SUB-TOTAL (A)	6,423.08	2,273.01
Less:		
Sale of products	376.70	-
Closing Stock		
Work-in-progress	937.40	-
Closing Stock of Finished Goods (Transferred to Note No. 16)	570.38	_
SUB-TOTAL (B)	1,884.48	
TOTAL (A-B)	4,538.60	2,273.01
Less : Allocated to Fixed Assets	(76.15)	(96.11)
Less : Transfer to Loans and Advance	(152.25)	-
Closing Balance carried forward	4,310.20	2,176.91

One of the subsidiary has been setting up a plant for manufacture of Granulated Single Super Phosphate (GSSP) with a capacity of 600 MTPD at Mahad, Maharashtra. On completion of the construction, trial run was started on 21st August, 2014. Due to serious technical related issues, the plant could not achieve reasonable level of production. That company had to carry out significant modifications to the plant and machinery over a period extending upto March, 15. In the opinion of the management, without such extended modifications, the plant could not be considered as ready for commencement of commercial production. It is expected that plant would run near to or its rated capacity from the month of May, 15. In the circumstance, the project has not been capitalized in the books of accounts and instead carried forward as capital work in progress.

12. Non-Current Investments

Particulars	31st March, 2015	31st March, 2014
Trade Investments (valued at cost, unless stated otherwise)		
Other than Trade, Quoted		
1,95,14,211 (31st March, 2014: 1,94,71,787) Equity Shares of ₹ 10/- each fully paid up of Mangalore Chemicals and Fertilisers Limited (Refer Note no 45 (a))	10,121.73	9,550.81



₹ in lacs

Particulars		31st March, 2015	31st March, 2014
Trade, Quoted			
Associate			
1,72,99,492 (31st March, 2014: 1,72,99,492) Equity Shares of Fostafos Pacifico S.A. of 1 Peruvian Nuevo Sol fully paid up	10,955.13 (211.54)		10,955.13
		10,743.59	-
Less : share of (loss) for the current year		-	-
Total		20,865.32	20,505.94
Aggregate market value of quoted Investments		31,185.30	26,365.67
Total		31,185.30	26,365.67

13. Loans and Advances

(Considered good unless otherwise stated)

Particulars Particulars	Non Current		Current	
Particulars	31st March, 2015	31st March, 2014	31st March, 2015	31st March, 2014
Capital advances				
Unsecured, considered good				
Related Parties (Refer Note no. 50 below)	904.31	1,924.23	-	-
Others	1,694.47	2,092.48	_	_
	2,598.78	4,016.71	-	-
Sales tax & entry tax deposits				
Unsecured, considered good	_	۱	1,024.04	1,021.81
Doubtful	0.21	2.23	ı	_
	0.21	2.23	1,024.04	1,021.81
Less: Provision for Doubtful Advances	0.21	2.23	_	_
	_	-	1,024.04	1,021.81
Security deposits				
Unsecured, considered good	958.99	769.22	120.85	110.04
	958.99	769.22	120.85	110.04
Loans and advances to related parties				
Unsecured, considered good (Refer Note no. 50)	11,920.00	=	38.40	1,340.59
	11,920.00	-	38.40	1,340.59
Advances recoverable in Cash or Kind				
Unsecured, considered good				
Inter corporate deposits	_	=	2,000.00	2,000.00
Advance for investment (Refer note No. 45(b))	397.76	-	-	=
Others (Refer note No. 56)	4,474.62	1,500.00	1,683.41	4,089.35

₹ in lacs

				₹ in lacs	
Destinators	Non C	Non Current		Current	
Particulars	31st March, 2015	31st March, 2014	31st March, 2015	31st March, 2014	
Doubtful	2.50	51.81	-	-	
	4,874.88	1,551.81	3,683.41	6,089.35	
Less: Provision for Doubtful Advances	2.50	51.81	-	-	
	4,872.38	1,500.00	3,683.41	6,089.35	
Other Loans and Advances					
Secured, considered good					
Loans to employees	41.95	64.29	18.83	27.02	
Unsecured, considered good					
Loans to employees	126.91	170.09	36.81	47.84	
MAT credit entitement	1,268.90	176.13	-	-	
Advance income tax (net of provision for income tax)	3,338.82	3,059.23	19.35	52.35	
Prepaid expenses	0.68	-	537.32	712.28	
VAT credit receivable	-	-	123.05	121.92	
Balances with customs, port trust, excise authorities and other government authorities	-	_	1,544.49	152.42	
	4,777.26	3,469.73	2,279.85	1,113.83	
	25,127.41	9,755.67	7,146.55	9,675.63	

Loans to employees include

Due from Managing Director of the Parent Company	13.20	18.00	4.80	4.80
--	-------	-------	------	------

(i) The Parent Company, one of the Joint Venture company and subsidiary of Joint venture company have till date recognised ₹ 1268.90 lacs (upto 31st March, 2014 :: ₹ 176.13 lacs) as Minimum Alternate Tax (MAT) credit entitlement which represents that portion of the MAT Liability, the credit of which would be available based on the provision of Section 115 JAA of the Income tax Act, 1961. These companies based on the future profitability projections and also profit earned during the year is confident that there would be sufficient taxable profits in future which enable the respective companies to utilize the above MAT credit entitement.

14. Other Assets

(Unsecured, considered good unless otherwise stated)

Particulars Particulars	Non C	urrent	Cur	rent
Particulars	31st March, 2015	31st March, 2014	31st March, 2015	31st March, 2014
Interest accrued on GOI bonds, loans and advances and deposits	0.20	0.42	494.58	457.99
Interest receivable from customers	-	=	2,046.25	946.63
Interest accrued on Loans to employees	88.89	104.18	14.02	17.02



₹ in lacs

Particulars	Non Current		Current	
Particulars	31st March, 2015	31st March, 2014	31st March, 2015	31st March, 2014
Claim Receivables				
- Related parties (Refer Note no. 50)	_	-	10.24	9.83
- Others	110.65	242.63	5,136.47	1,453.22
Less : Provision for Doubtful Receivables	(110.65)	(242.63)	-	-
Claim for Entry Tax receivable	_	-	760.46	-
Accrued non operating income				
– Related parties (Refer Note no. 50)	404.50	606.74	202.25	202.25
- Others	-	-	_	46.53
Unamortised premium on forward contracts*	-	124.67	3,093.51	3,120.48
PSI grant receivable (Refer Note no 54)	38.10	13.69	13.54	14.62
Discarded fixed assets	_	-	2.96	1.70
Fertilisers companies government of india bonds (net of dimunition)	-	-	21,777.45	20,011.19
	531.69	849.70	33,551.73	26,281.46
Non current bank balances (Refer Note No 18)	13.32	32.30	-	-
Total	545.01	882.00	33,551.73	26,281.46

- (i)* The unamortised foreign exchange premium on outstanding forward exchange contracts is being carried forward to be charged to Statement of Profit and Loss of subsequent year.
- (ii) Interest accrued on employee's loan include amount due from officer of the Parent Company ₹ 9.41 lacs (31st March, 2014 : ₹ 9.48 lacs) (including ₹ 8.76 lacs from the Managing Director of the Parent Company (31st March, 2014 : ₹ 7.42 lacs)).
- (iii) Details of value of Fertiliser Companies' Government of India Special Bonds which are pledged as security towards borrowings are as follows:

₹ in lacs

Particulars	31st March, 2015	31st March, 2014
7.00% Fertiliser Companies' Government of India Special Bonds 2022	13,448.50	13,448.50
6.20 % Fertiliser Companies' Government of India Special Bonds 2022	2,571.28	2,571.28
6.65 % Fertiliser Companies' Government of India Special Bonds 2023	7,271.25	7,271.25
Sub total	23,291.03	23,291.03
Less: Diminution in the value of GOI Bonds	1,513.58	3,279.84
Total	21,777.45	20,011.19

(represents proportionate share of the Zuari Agro Chemicals Group, in respect of the subsidiary of the joint venture) The aforesaid bonds have been valued at market rates published by Clearing Corporation of India Limited (CCIL).

15. Current Investments

₹ in lacs

Particulars	31st March, 2015	31st March, 2014
Investments in Mutual Funds Unquoted Mutual Funds (Valued at lower of cost and fair value, unless stated otherwise) 4649.9405@ ₹1,000 each (31 March, 2014: 5,127.615 @ ₹1000 each) Units of Reliance Liquid Fund – Treasury Plan–Institutional Option – Daily Dividend	71.09	78.39
Total	71.09	78.39
Net asset value of unqouted current Investment	71.09	78.39
Aggregate Amount of un Quoted Investments	71.09	78.39

16. Inventories (valued at lower of cost and net realisable value)

₹ in lacs

Particulars	31st March, 2015	31st March, 2014
Raw materials [includes material in transit ₹ 16,546.87 lacs [(31st March, 2014 :: ₹ 4,750.06 lacs) (including trial run stock of ₹ 302.12 lacs, 31st March, 2014: ₹ Nil)]	45,110.70	22,159.76
Packing materials [includes material lying with others ₹ 60.61 lacs (31st March, 2014 :: ₹ 81.31 lacs)]	1,071.64	1,279.39
Work–in–progress (including trial run stock of ₹ 937.40 lacs, 31st March, 2014: ₹ Nil)	6,778.31	6,233.65
Finished goods [includes in transit ₹ 2,345.97 lacs (31st March, 2014 :: ₹ 2,418.05 lacs and includes material lying with others Nil (31st March, 2014 :: ₹ 168.59)] (including trial run stock of ₹ 570.38 lacs, 31st March, 2014: ₹ Nil)	13,991.14	14,954.90
Traded goods [includes in transit ₹ 15,928.99 lacs (31st March, 2014 :: ₹ 5,923.72 lacs) and includes material lying with others ₹ 338.80 lacs (31st March, 2014 :: ₹ 728.41 lacs)]	25,282.39	33,582.50
Fuel oil	247.31	722.97
Stores and spares	6,272.08	6,575.88
Waste (Treated Gypsum)	35.84	37.12
Total	98,789.41	85,546.17

17. Trade receivables

Particulars Particulars	Non C	urrent	Current	
raiticulais	31st March, 2015	31st March, 2014	31st March, 2015	31st March, 2014
Trade receivables outstanding for a period exceeding six months from the date they are due for payment				
Secured, considered good	_	_	756.34	752.47
Unsecured, considered good (including subsidy receivable ₹ 21,529.89 lacs (31st March, 2014 :: ₹ 35,876.50 lacs)	-	_	29,602.25	60,262.34



₹ in lacs

Particulars	Non Current		Current	
Faiticulais	31st March, 2015	31st March, 2014	31st March, 2015	31st March, 2014
Unsecured, considered doubtful	225.97	72.34	404.07	316.40
	225.97	72.34	30,762.66	61,331.21
Less: Provision for doubtful debts	225.97	72.34	404.07	316.40
(A)	-	-	30,358.59	61,014.81
Other receivables				
Secured by deposits held	_	-	3,332.54	3,565.04
Unsecured, considered good [including subsidy receivable ₹ 2,16,316.44 lacs (31st March,2014 ₹ 2,13,099.68 lacs)]	-	-	2,97,298.96	3,11,371.72
(B)	_	=	3,00,631.50	3,14,936.77
Total		_	3,30,990.09	3,75,951.58

18. Cash and bank balances

Particulars	Non C	Non Current		Current	
Particulars	31st March, 2015	31st March, 2014	31st March, 2015	31st March, 2014	
Cash and cash equivalents					
a. Balances with banks					
– On Current accounts	_	-	1,525.36	883.96	
– On Cash credit accounts	_	-	155.43	-	
 On Unpaid dividend accounts 	-	-	14.62	9.62	
On Deposits accounts with original maturity less than three months	-	_	1,751.75	2,000.00	
b. Cash in hand	_	-	3.01	49.05	
c. Cheques in hand			66.28	-	
	_	-	3,516.45	2,942.63	
Other bank balances					
Deposits with more than 12 months original maturity	-	18.98	66.54	43.74	
Deposits with more than 3 Months but Less than 12 months maturity	-	-	34.86	-	
Margin Money deposits (pledged with sales tax authorities)	13.32	13.32	-	-	
	13.32	32.30	3,617.85	2,986.37	
Amount disclosed under non current assets (Refer Note no. 14)	(13.32)	(32.30)	_		
Total	_	-	3,617.85	2,986.37	

19. Revenue from operations

₹ in lacs

Particulars	31st March, 2015	31st March, 2014
Revenue from operations		
Sale of products		
Finished/Waste products	5,56,498.80	5,01,086.71
Traded products	2,09,688.78	2,35,074.94
Other operating revenues		
Scrap Sales	309.22	318.09
Revenue from operations (gross)	7,66,496.80	7,36,479.74
Less : Excise duty	2,957.36	2,404.44
Revenue from operations (net)	7,63,539.44	7,34,075.30

Details of products sold

- a. Sales of Finished Product and Traded Product include government subsidies. Subsidies include ₹ 513.92 lacs (31st March, 2014 :: ₹ 203.26 lacs [including Nil (31st March, 2014 :: Nil) in respect of a subsidiary of a joint venture being proportionate share of Zuari Agro Chemicals Group)] in respect of earlier years, notified during the year.
- b. Subsidy for Urea has been accounted based on Stage III parameters of the New Pricing Scheme and other adjustments as estimated in accordance with the known Policy parameters in this regard. The stage III of New Pricing Scheme which was operational for the period 1st October, 2006 to 31st March, 2010 was extended on provisional basis. Department of Fertilisers have notified on April 2, 2014, Modified NPS-III for existing urea units for a period of one year ending March, 2015.
- c. Excise duty on sales amounting to ₹ 2,957.36 lacs (31st March, 2014 :: ₹ 2,404.44 lacs) has been reduced from sales in Statement of Profit and Loss and excise duty on increase / decrease in stock amounting to ₹ 5.30 lacs (31st March, 2013 :: ₹ 17.22 lacs) has been considered as expense in financial statements.

20. Other income

Particulars	31st March, 2015	31st March, 2014
Interest Income on		
Income Tax Refund	16.14	131.86
Bank deposits	21.60	43.84
Interest on Government of India Fertiliser Bonds	1,584.35	1,584.35
Intercorporate loans	360.12	360.00
Overdue debtors, employee loans etc.	1,241.38	43.60
Dividend Income on		
Current investments	53.14	71.78
Non-Current investments (Non Trade)	233.66	233.66
Rent Income	131.12	111.65

₹ in lacs

Particulars	31st March, 2015	31st March, 2014
Service Income – Staff development and other supports	41.87	1,912.47
Reversal of charge of diminution in the value of Fertiliser Companies Government of India Special Fertiliser Bonds.	1,766.26	-
Excess provisions/unclaimed liabilities/unclaimed balances written back	932.40	2,440.62
Profit on disposal of Fixed Assets (net)	293.38	-
Miscellaneous income	438.05	1,064.97
Total	7,113.47	7,998.80

21. Cost of Raw Materials consumed:

₹ in lacs

Particulars	31st March, 2015	31st March, 2014
Opening Stock	22,159.76	39,582.92
Add : Purchases	4,27,593.72	3,35,902.31
Add : Trading products transferred to raw materials	5,145.77	326.40
Less : Stock of Raw material transfer to Traded goods	(424.84)	(277.01)
Less: Inventory at the end of the year	(44,808.58)	(22,159.76)
Cost of Raw Materials Consumed	4,09,665.83	3,53,374.86

22. Details of purchase of traded products:

Particulars	31st March, 2015	31st March, 2014
Traded goods purchase details		
Traded fertilisers :		
DAP	74,875.90	1,37,053.08
MOP	75,831.99	63,567.75
Phosphoric Acid	1,273.97	2,629.65
SSP	-	758.67
Speciality Fertilisers	6,983.50	5,633.71
NPK	28.53	5,192.23
Seeds	-	(0.13)
Ammonia	2,588.69	3,994.63
Pesticides	14,093.27	9,400.94
Others	612.84	253.79
Total	1,76,288.69	2,28,484.32

23. (Increase)/decrease in inventories

₹ in lacs

Particulars	31st March, 2015	31st March, 2014
Inventories at the end of the year		
Finished products	13,420.76	14,954.90
Traded products	25,282.39	33,582.50
Work-in-progress	5,840.91	6,233.65
Waste – Treated Gypsum	35.84	37.12
	44,579.90	54,808.17
Inventories at the beginning of the year		
Finished products	14,954.90	24,859.98
Traded products	33,582.50	14,426.17
Work-in-progress	6,233.65	5,392.57
Waste Traded Gypsum	37.12	41.55
Add : Trial run stock transfer	246.22	-
Traded goods transferred from raw materials	424.85	277.01
Less: Captive consumption	(5,145.77)	(326.40)
	50,333.47	44,670.88
Total	5,753.57	(10,137.29)

24. Employee benefits expense

₹ in lacs

Particulars	31st March, 2015	31st March, 2014
Salaries, wages and bonus	10,934.73	10,305.94
Contribution to provident and other funds (Refer Note: 48(iii) & (iv))	1,151.58	1,114.81
Gratuity (Refer Note: 48(i))	332.90	-
Post employment medical benefits (Refer Note: 48(ii)	-	4.97
Staff welfare expenses	1,952.65	1,927.85
Total	14,371.86	13,353.57

25. Other expenses

Particulars	31st March, 2015	31st March, 2014
Stores and spares consumed	4,060.93	2,893.81
Consumption of packing materials	6,500.54	6,055.83
Increase in excise duty and cess on stocks	5.30	17.22



₹ in lacs

Particulars	31st March	1, 2015	31st Marc	h, 2014
Foundation seeds expenses		0.35		26.40
Power, fuel and water		45,216.54		44,570.23
Bagging and other contracting charges		3,549.22		3,717.02
Outward freight and handling		41,496.66		38,929.61
Rent		2,765.62		4,033.68
Lease rentals		550.32		176.88
Rates and taxes		802.14		228.49
Insurance		889.47		928.28
Repairs and maintenance				
Plant & machinery	4,776.59		4,567.56	
Buildings	869.85		754.33	
Others	485.25		556.78	
	,	6,131.69	,	5,878.67
Cash rebate		2,254.34		3,904.60
Commission		293.88		333.56
Project expenses written off (shelved Project)		283.14		26.76
Subsidy claims written off		149.67		28.43
Diminution in the value of Fertiliser Companies' Government of India Bonds		-		1,199.01
Bad debts, claims and advances written off	237.38	İ	25.07	
Less: Adjusted against provision	(180.73)	56.65	(21.65)	3.42
Provision for doubtful debts, claims and advances		238.72		181.54
Loss on disposal of fixed assets (net)		-		156.52
Loss on sale of current investments		-		3.70
Donations		21.00		_
CSR Expenses		105.31		97.12
Exchange differences (net)		4,331.65		8,166.75
Miscellaneous expenses		7,724.46		6,636.99
Total		1,27,427.60		1,28,194.52

26. Depreciation and amortisation expense

Particulars	31st March, 2015	31st March, 2014
Depreciation of tangible assets	2,829.36	3,317.65
Amortization of intangible assets	176.21	83.98
Total	3,005.57	3,401.63

27. Finance costs

₹ in lacs

Particulars	31st March, 2015	31st March, 2014
Interest expense [including interest income on income tax reversal of ₹ 27.39 lacs (31st March, 2014 :: interest expenses on income tax of ₹ 85.91 lacs)]	22,404.90	24,403.95
Foreign exchange variation on buyers credit to the extent considered as an adjustment to borrowing cost	8,681.03	12,806.91
Bank charges	742.69	771.55
Total	31,828.62	37,982.41

28. Exceptional Items

₹ in lacs

Particulars	31st March, 2015	31st March, 2014
Income		
Profit on sale of Freehold Land	-	(16,353.19)
Expenses		
Compensation reimbursed to contract labour	-	1,633.04
Voluntary Retirement Scheme payment to employees	-	119.92
Exchange variation (attributable to the sharp depreciation of rupee)	-	8,620.60
Total	-	(5,979.63)

29. List of Subsidiaries and Joint Ventures considered for Consolidation:

a. Following Subsidiaries have been consolidated on line by line basis :

Name of the Company	Country of Incorporation		Proportion of Ownership Interest as at 31st March, 2014
Zuari Agri Sciences Limited (formerly known as Zuari Seeds Limited)	India	100.00%	100.00%
Zuari Fertilisers and Chemicals Limited	India	100.00%	100.00%

b. Following Joint Ventures have been consolidated on proportionate basis :

Name of the Company	Country of Incorporation	Proportion of Ownership Interest as at 31st March, 2015	Proportion of Ownership Interest as at 31st March, 2014
Zuari Maroc Phosphates Private Limited (formerly known as Zuari Maroc Phosphates Limited) (consolidated including its 80.45% subsidiary – Paradeep Phosphates Limited)	India	50%	50%
Zuari Rotem Speciality Fertilizers Limited (ZRSFL)	India	50%	50%
MCA Phosphates Pte. Limited (w.e.f. 27th March, 2014) (including its associate Fosfatos del Pacifico S.A.) (refer note (ii) below)	Singapore	ingapore 30%	



- i. During the previous financial year, Group had acquired stake in MCA Phosphates Pte. Limited, Singapore resulting in this Company becoming joint venture of the Group.
- ii. Financial Statements of MCA Phosphates Pte. Limited for the year ended 31st March, 2015 are unaudited. Also, financial statements of its associate Fosfatos del Pacifico S.A. have been audited for the year ended 31st December, 2014 and unaudited for the period from 1st January, 2015 to 31st March, 2015.
- iii. The Joint Venture of the Group Zuari Maroc Phosphates Private Limited (formerly known as Zuari Maroc Phosphates Limited) was a Public Limited Company up to 29th March, 2015. The members of the Zuari Maroc Phosphates Private Limited (formerly known as Zuari Maroc Phosphates Limited) at the Extra Ordinary General Meeting held on 20th March, 2015 had approved the conversion of the Company into Private Limited Company. Accordingly the application was made to Central Government, the power delegated to Registrar of Companies and the same was approved by the Registrar of Companies—Orissa and a fresh certificate of incorporation was issued on Conversion of the Company effective 30th March, 2015. Consequently, on conversion, the name of the Company was changed from ZUARI MAROC PHOSPHATES LIMITED to ZUARI MAROC PHOSPHATES PRIVATE LIMITED effective 30th March, 2015.

30. a) Contingent liabilities (not provided for)

	Particulars		As at Marc	h, 31, 2015	As at March	n, 31, 2014
			Parent company & its subsidiaries	*Joint ventures	Parent company & its subsidiaries	*Joint ventures
I.	Dem	ands / Claims from Government Authorities **				
	А	Demands from Income Tax Authorities				
	i.	Income Tax Dept has filed an appeal before Hon'ble Supreme Court against the joint venture towards penalty for the Assessment year 2004–05, but disputed by the joint venture company.	-	324.38	I	324.38
	ii.	Certain Disallowances made by Income Tax Department in assessment orders for the financial years 2008–09 and 2009–10 against which the subsidiary of joint venture has filed appeal before ITAT.	-	1,158.48	l	1,158.48
	:::	The Income Tax Dept. completed the denovo assessment for the financial year 2006–07 based on instruction of Commissioner of Income Tax (CIT), where expenses of ₹ 373.15 lacs (being proportionate share of Group) were disallowed along with demand on account of Short Term Capital Gain for ₹ 14.38 lacs (being proportionate share of Group) has been raised. The aforesaid disallowance was quashed by CIT (A) vide Order dated 07.01.2015. As far as STCG Tax of ₹ 14.38 lacs (being proportionate share of Group) is concerned, the AO was directed to re–compute the same and the subsidiary of the joint venture is hopeful that, once re–computation is made, the demand will be quashed.	_	6.79	-	112.89
	iv.	Demand in respect of Assessment Year 2012–13 for which an appeal is pending with CIT (Appeals)	1,550.66	-	-	-

		As at Marc	h, 31, 2015	As at March	₹ in lacs n, 31, 2014
Particulars		Parent company & its subsidiaries	*Joint ventures	Parent company & its subsidiaries	*Joint ventures
V	The Income Tax Department vide its order dated March, 30, 2015 has raised a demand of ₹ 57,565.20 lacs (being proportionate share of Group) for the financial year 2007–08 under Section 147/143 (3) of the Income Tax Act, 1961 and order dated March, 31, 2015 for the financial year 2010–11 under Section 143 (3) of the Income tax Act for ₹ 62,043.80 lacs (being proportionate share of Group), mainly on account of disallowance of import purchases in line with assessment made for the financial years 2008–09 and 2009–10. The demands were raised due to erroneous application of TDS provision on foreign payments under the said Act. In view of the Management of the subsidiary of joint venture, TDS is not applicable on foreign payments for purchase of materials. In the similar additions made for financial years 2008–09 and 2009–10, the disallowances were quashed by the CIT (A) by relying on the decision of Supreme Court in the matter of GE India Technology Centre P. Ltd. v CIT (327 ITR 456). For financial year 2006–07 also, such disallowance was quashed by the ITAT.	_	-	_	I.
	The subsidiary of joint venture has filed appeals before CIT (A) and disallowance for the financial year 2007–08 has been quashed vide its order dated April 30, 2015. The Management of the subsidiary of joint venture is confident that the demand for financial year 2010–11 would also be quashed.	-	-	-	-
В	Demands from Sales Tax and Other Authorities				
i.	Sales tax demand for the year 2007–08 in Uttar Pradesh Region was stayed by the Hon'ble Allahabad High Court. The Appellate Authority rejected the appeal filed by subsidiary of the joint venture, which has now filed an appeal before the Sales Tax Tribunal and the matter is pending for hearing.	-	45.27	-	45.27
ii.	Odisha Sales Tax Authority demanded entry tax on sale of finished goods i.e. fertilizer for the financial year 2003–04. The matter was remanded to the original authority for fresh assessment by the Appellate Authority as fertilizer is non scheduled goods under the Odisha Entry Tax Act. The matter was re–examined by the AO and AO in the denovo assessment Order quashed the initial demand. However, the AO raised a demand of ₹ 6.44 lacs (being proportionate share of Group), which is basically on account of Entry tax on Custom Duty portion of the material cost. The subsidiary of the joint venture has filed an appeal before Appellate Authority and is confident that the demand would be quashed.	_	6.44	-	36.77



ZUARI AGRO CHEMICALS LIMITED Adventz NOTES TO CONSOLIDATED FINANCIAL STATEMENTS OF THE GROUP FOR THE FINANCIAL YEAR 2014–15

		As at Marc	h, 31, 2015	As at March	n, 31, 2014
	Particulars		*Joint ventures	Parent company & its subsidiaries	*Joint ventures
iii.	In respect of a subsidiary of a joint venture, branch transfers and export sales were disallowed and considered as inter–state sales. (a) The matter was disposed off by the Additional Commissioner of Sales Tax (Appellate Authority) in FY 2011–12 confirming the original demand of Assistant Commissioner of Sales Tax. However, the Commissioner of Commercial Taxes granted stay in March, 2012 on payment of ₹ 1,000 lacs (being proportionate share of group) till the disposal of the case by the Tribunal. The matter is pending with Tribunal. Further, the matter was also referred to Supreme Court by means of an Interlocutory Application. The Hon'ble Supreme Court vide order dated 30th April, 2012 clarified for hearing of the preliminary issue of jurisdiction involved in the Appeal at a priority.	_	5,210.26	_	5,210.26
	(b) For the year 2001–02, the assessing officer raised a demand against which the subsidiary of the joint venture has filed an appeal. The Appellate Authority disposed off the matter by reducing part demand of ₹ 26.84 lacs (being proportionate share of Group) to ₹ 0.41 lacs (being proportionate share of Group), and balance amount of ₹ 1.34 lacs (being proportionate share of Group) is still pending for adjudication.	_	1.34	_	28.18

This space has been intentionally left blank	

	A 1 14 1	- 21 0015	A1 14- 1	₹ in lacs
Particulars si		*Joint ventures	As at March Parent company & its subsidiaries	*Joint ventures
iv. Entry Tax demand for the period 1.4.2007 to 31.03.14: In respect of subsidiary of a joint venture, Entry Tax on imported raw materials was exempted as per the sanctioned scheme of Board for Industrial and Financial Reconstruction (BIFR) applicable for a period from 1st April, 2007 to 31st March, 2014, the implementation of which was pending partially with the State Government. In the financial year 2013–14, the subsidiary of a joint venture filed a Writ Petition before the Hon'ble High Court of Odisha for giving direction to implement the BIFR sanctioned scheme so far as it relates to Entry Tax. The Hon'ble High Court of Odisha has issued direction to State Government to respond to the application filed by the subsidiary of a joint venture for implementation of the Sanctioned Scheme within a period of two months from the date of the receipt of copy of the order which was rejected by the State Government vide Order dated 11.04.2014 and CCT vide Order dated 28.04.2014. Being aggrieved, subsidiary of a joint venture filed a Misc. Application before the BIFR for implementation of the unimplemented part of the Sanctioned Scheme. Simultaneously, the subsidiary of a joint venture has approached Hon'ble High Court of Odisha through a Writ Petition. The assessment proceedings for the financial year 2012–13 and 2013–14 were initiated by the department, but the Hon'ble High Court of Odisha vide it's interim Order dated 08.12.2014, restrained the department for passing any final order without leave of the court. The matter is yet to come up for hearing before BIFR. Based on the original order of BIFR and interim stay granted by the Hon'ble Odisha High Court, the subsidiary of a joint venture had stopped paying Entry Tax on the imported raw material since September 2007. However, based on decision by the Supreme Court of India regarding the applicability of Entry Tax, the subsidiary of a joint venture was exempt from payment of Entry Tax on imported goods for a period of 7 years i.e. financial year 2006–07 to 2013–14		4,508.18		4,508.18



As at March, 31, 2015					₹ in lacs
		As at Marci Parent	n, 31, 2015	† 	
	Particulars		*Joint ventures	Parent company & its subsidiaries	*Joint ventures
V.	Odisha Sales Tax Authority levied penalty on Entry Tax on account of Custom Duty. The Subsidiary of the Joint Venture filed an appeal before the Appellate Authority against such demand which is yet to be disposed off.	-	32.55	_	32.55
vi.	Countervailing Duty (CVD) paid and refund claimed on import of MOP for trading purpose.	-	28.84	-	28.84
vii.	Sales Tax Demand for non submission of declaration forms.	-	3.80	-	3.80
viii.	VAT Demand for the year 2005–06 in Bihar region on account of VAT Assessment. Entire demand amount has been deposited by the subsidiary of the joint venture.	-	18.85	-	18.85
ix.	Demand Notice from Commercial Tax Department, Jaipur towards non submission of "F Form" for the year 2010–11, 2011–12 & 2012–13 in respect of the Parent Company.	124.23	-	49.84	_
x.	Demand notice from Commercial Tax Department, Jaipur towards Excess Input Tax Credit availed for the year 2011–12 in respect of the parent company.	22.33	-	22.33	_
xi.	Demand notice from Customs department, Mumbai towards non eligibility of exemption under notification no. 04/06–CE dt 01/03/2006(as amended by notification no. 4/2011–CE dt. 01/03/2011) towards Countervailing Duty (CVD) for the imports at Navasheva port for the period 24.3.2011 to 02.12.2011. The Parent Company has filed an appeal with West Zonal Branch of the Customs, Excise and Service Tax Appellate Tribunal at Mumbai for waiver of pre–deposit and penalty.	26.10	1	26.10	1
xii.	Demand notice from Customs Department, Chennai towards denial of import of MOP at concessional rate of duty for the period 01.04.2001 to 28.02.2006. The Parent Company has filed appeal with South Regional branch of the Customs, Excise and Service Tax Appellate Tribunal at Bangalore for waiver of pre–deposit and stay of impugned order.	y for the period has filed appeal se and Service 284.74 -		284.74	-
xiii	Demand notice from Customs Department, Chennai towards denial of import of MOP at concessional rate of duty for the period 2002–03 and 2003–04. Appeal filed with South Regional branch of the Customs, Excise and Service Tax Appellate Tribunal at Bangalore for waiver of pre–deposit and stay of impugned order by the Parent Company.	148.28	-	148.28	-
xiv.	Customs Duty Differential on finalised Bill of Entries–Dharamatar Port–Order by Deputy Commissioner of Customs(P) Alibaug Division in respect of Parent Company	67.37	-	_	_

Г			As at Marci	n, 31, 2015	As at March	₹ in lacs
		Particulars	Parent company & its subsidiaries	*Joint ventures	Parent company & its subsidiaries	*Joint ventures
	xv.	Department of Fertilizer, Government of India withheld the payment of subsidy on Imported DAP in one consignment amounting to ₹ 2,676.06 lacs (being proportionate share of the Group), being the subsidy amount including freight subsidy. The amount has been with held on the basis of samples collected by the Department from Mundra Port which were reported to be deficient on account of water soluble P2O5 content as per Fertilizer Control Order (FCO) but there was no deficiency as regards to the nutrient content. The subsidiary of the joint venture has represented to the Department of Fertilizers to re examine the case on the following grounds – (a) Failure is on account of water solubility and not on account of nutrient content. The nutrient content on which the Nutrient Based Subsidy is paid meets the FCO specifications (b) Water Solubility is more than 85% of the total P2O5 (c) All precautions were taken at the load port on having an international recognized inspection agency based on which the goods were shipped and dispatched. (d) The intimation on the original sample failure as well as the referee sample failure were received long after materials were dispatched well beyond the dispatch of the material to various destinations Both Indian Council of Agriculture Research (ICAR) and Department of Agriculture and Cooperation (DAC) have suggested that wherever water solubility is 85% or more of total P2O5, it should be considered as 'standard' in terms of nutritional value to fertilizers having 100% water solubile P2O5 content. Since, in the present case water solubility is more than 85% of water solubility as per FCO and a minor variation of 3% thereof does not justify holding the entire subsidy by GOI. The matter is under consideration by DOF. Therefore, the subsidiary of the joint venture expects a favourable outcome.	_	2,676.06	_	2,139.48
	xvi	In respect of subsidiary of the joint venture, the company has arranged for Dealer Channel Financing under Pass Through Arrangement with Yes Bank Ltd. at competitive rates wherein they have offered short term loans for a period of 180 days to the fertilizer dealers of the company based on the letters of recommendation issued by the subsidiary of the joint venture. During the year, the subsidiary of the joint venture has availed ₹ 3,625 lacs (being proportionate share of Group) under this arrangement. The subsidiary of the joint venture being the Pass Through Agent for these transactions has also provided Corporate Guarantee to the Banks for repayment of the loan in case of default by the dealers. The subsidiary of the joint venture has collected Letters of Authority from the dealers for repayment of the Principal and Interest of the aforesaid loans to the banks directly as and when they become due. The subsidiary of the joint venture is confident that the loans will be repaid by the dealers within the extended credit period and hence no default would arise.		3,625.00		4,090.00



₹ in lacs

			As at Marcl	n, 31, 2015	As at March	n, 31, 2014
	Particulars		Parent company & its subsidiaries	*Joint ventures	Parent company & its subsidiaries	*Joint ventures
	xvii	In respect of Parent Company, the Parent Company had a long term agreement for supply of water with Public Works Deptt (PWD), Government of Goa (GOG) dated October 20, 2006 which is valid upto March, 31, 2016. Since PWD was not able to supply the daily required quantity of 10000 M3, the Parent Company had entered into another agreement on March, 28, 2014 with Water Resource Deptt (WRD), Govt of Goa. Consequently, the Parent Company had made representation for revision in the Contract with PWD, GOG for revision of minimum daily quantity from 8500 M3 to 1500 M3 effective May 1, 2014, however in absence of revision in agreement PWD, GOG has continued with raising invoices with daily minimum quantity of 8500 M3. The Parent Company is given to understand that proposal for revision of the agreement with PWD, GOG is in active consideration, hence Parent Company has been paying them monthly for minimum quantity of 1500 M3.	771.54	- 1		1
	xviii	Others	_	94.10	-	_
II.	Other	claims against the Company not acknowledged as debts**				
	i.	Penal interest on loan from Government of India, due to delay.	-	172.22	-	172.22
	ii. Industrial Dispute and Miscellaneous Labour cases pending at various forums at different stages of dispute.		_	247.78	_	239.01
	iii. Interest on electricity duty on captive power generation		-	273.53		197.81
	iv.	Interest on water charges due to delay in payments (Refer note no. 57below)	-	207.92		
	V.	Claims against the Company not acknowledged as debts	151.17	13.05	151.17	6.26

^{*} Figures given in respect of Joint ventures represent proportionate share of Group in the contingent liabilities of these joint ventures.

Particulars			As at March, 31, 2015		As at March, 31, 2014	
		Particulars	Parent company & its subsidiaries	*Joint ventures	Parent company & its subsidiaries	*Joint ventures
	(b)	Aggregate amount of guarantees issued by the banks to various Government Authorities and Others***	17,441.66	884.65	8,127.26	835.16

^{*} Figures given in respect of Joint ventures represent proportionate share of Group in the contingent liabilities of these joint ventures

^{**} Based on discussions with the solicitors/ favorable decisions in similar cases/ legal opinions taken by the Joint Venture, the Management does not expect these claims to succeed and hence, no provision there against is considered necessary.

^{***} In respect of Parent Company, bank guarantees of ₹ 17,430.38 lacs (March, 31,2014:₹ 8,126.74 lacs) are secured by a charge created by way of hypothecation on the current assets, both present and future, wherever situated pertaining to the Parent Company and the Parent Company's present and future book debts outstanding, moneys receivable, claims, bills, contracts, engagements, rights and assets.

⁽c) The Parent Company has given a letter of Comfort to Ratnakar Bank Limited for the purpose of facilitating the loans of ₹ 2,000 lacs (previous year ₹ 5,000 lacs) taken by Gobind Sugar Mills Limited.

- (d) In respect of Parent Company, Guarantee issued by the Ratnakar Bank Limited of ₹ 3,075 lacs in favour of ICICI Securities Limited for the purpose of compliance with the provisions of Securities and Exchange Board of India (Substantial Acquisition of Shares and Takeovers) Regulations 2011 for making public offer to the shareholders of Mangalore Chemicals & Fertilisers Limited.
- (e) The Parent Company and subsidiary of a joint venture is involved in various litigations, the outcome of which are considered probable, and in respect of which the Group has made aggregate provision of ₹ 4,161.67lacs (including ₹ 3,956.46 lacs, being the proportionate share of Group in joint venture) as at March, 31, 2015.
- (f) The Parent Company and subsidiary of joint venture is involved in various litigations, the outcome of which are considered remote and in respect of which the Group has not made any provision aggregating to ₹ 384,848.76 lacs (including ₹ 384,250.34 lacs, being proportionate share of Group in joint venture) as at March, 31, 2015.

31. Estimated amount of contracts remaining to be executed not provided for

₹ in lacs

	As at 31st Mar	ch, 2015	As at 31st March, 2014		
Particulars	Parent company & its subsidiaries	*Joint ventures	Parent company & its subsidiaries	*Joint ventures	
Estimated amount of contracts remaining to be executed on capital account not provided for	4,336.31	17,248.88	4,452.78	14,724.07	

^{*} Figures given in respect of Joint ventures represent proportionate share of Group in the contingent liabilities of these joint ventures.

32. Goodwill/Capital Reserve on consolidation

(a) Goodwill (on Consolidation)

The Goodwill in the Consolidated Financial Statements represents the excess of the purchase consideration of investment over the Parent Company's share in the net assets of its subsidiaries – Zuari Agri Science Limited (formerly known as Zuari Seeds Limited) and Zuari Fertilisers and Chemicals Limited.

₹ in lacs

Investment in		Investment in Particulars		31st March, 2014
1	Zuari Agri Sciences Limited (formerly known as Zuari Seeds Limited)	(a) Cost of Investment	1,417.60	1,417.60
		(b) Parent Company's share in the net assets	(377.78)	(377.78)
	Sub-Total (1)	Goodwill (a-b)	1,795.38	1,795.38
2	Zuari Fertilizers and Chemicals Limited	(c) Cost of Investment	5.00	5.00
		(d) Parent Company's share in the net assets	(32.60)	(32.60)
	Sub-Total (2)	Goodwill (c-d)	37.60	37.60
	Total (1+2)	Total Goodwill (1+2)	1,832.98	1,832.98

(i) The Group has recognized and is carrying forward goodwill of ₹ 1,795.38 lacs (March, 31, 2014 : ₹ 1795.38 lacs) in respect of Zuari Agri Sciences Limited (formerly known as Zuari Seeds Limited), a wholly owned subsidiary of the Group. Based on the financial statement of the subsidiary, its net worth is substantially lower than the Company's investment in this subsidiary company.

Goodwill in other company has been tested for impairment using the Cash Flow projections, which are based on most recent financial budgets / forecasts approved by the management.

(b) Capital Reserve (on Consolidation)

The Capital Reserve in the Consolidated Financial Statements represents the excess of the Zuari Agro Chemicals Limited's share in the net assets of its joint ventures [Zuari Maroc Phosphates Private Limited (formerly known as Zuari Maroc Phosphates Limited), Zuari Rotem Speciality Fertilizers Limited and MCA Phosphates Pte. Limited] over the purchase consideration of investment.



₹ in lacs

Investment in		Particulars	31st March, 2015	31st March, 2014
1.	Zuari Maroc Phosphates Private Limited (formerly known as Zuari Maroc Phosphates Limited)	(a) Parent Company's share in the net assets	53,282.40	53,282.40
		(b) Cost of investments	17,981.62	17,981.62
		(c) Adjustment of Goodwill appearing in joint venture's consolidated accounts	18,029.27	18,029.27
	Sub-Total (1)	Capital Reserve (a-b-c)	17,271.51	17,271.51
2.	Zuari Rotem Speciality Fertiliszers Limited	(a) Parent Company's share in the net assets	438.83	438.83
		(b) Cost of investments	345.75	345.75
	Sub-Total (2)	Capital Reserve (a-b)	93.08	93.08
3.	MCA Phosphates Pte. Limited	(a) Parent Company's share in the net assets	10,950.68	10,950.68
		(b) Cost of investments	10,210.22	10,210.22
	Sub-Total (3)	Capital Reserve (a-b)	740.46	740.46
	Total (1+2+3) Total Capital Reserve		18,105.05	18,105.05

33. A subsidiary of a joint venture had entered into a borrowing agreement dated 4th August, 2011 with International Finance Corporation (IFC), Washington, USA for availment of External Commercial Borrowing (ECB) for USD 25 Million (being proportionate share of Group) for Brown–Field project at Paradeep Plant. The first tranche of ECB, USD 10 Million (being proportionate share of Group) was availed in April, 2012 and balance amount of USD 15 Million (₹ 8,158.40 lacs) (being proportionate share of Group) was disbursed on August, 2013. As per ECB guidelines, loan has been registered with Reserve Bank of India (RBI) having LRN No. 2011720. In the absence of permission from Odisha Industrial Infrastructure Development Corporation (IDCO), the security agreement between the subsidiary of the joint venture and IFC is yet to be perfected. The matter was pursued with IDCO and Government of Odisha (GOO) for obtaining No Objection Certificate (NOC) for mortgaging lease–hold land of 241.02 acres (being proportionate share of Group). GOO has now authorized IDCO to issue such permission to various industrial units in the State after entering into an revised agreement through supplementary deed to be executed between IDCO and the concerned District Collector having jurisdiction over the lease–hold area. The supplementary deed between IDCO and District Collector has been executed and the registration of the same is yet to be done. Pending the grant of the NOC from IDCO and perfection of security, IFC has levied additional interest @ 0.50 % p.a. from 1st November, 2014, which has been duly accounted for in the books of account.

34. Earnings Per Share (EPS):

Particulars	31st March, 2015	31st March, 2014
Profit/(Loss) after taxation as per Statement of Profit and Loss (₹ in lacs)	897.25	(4,425.39)
Weighted average number of shares used in computing earnings per share – Basic and Diluted (Nos.)	42,058,006	42,058,006
Earnings per share – Basic (in ₹)	2.13	(10.52)
Face value per share (in ₹)	10.00	10.00

35. The Revenue Department of the Government of Goa had issued a notification under sub-section (1) of Section 4 of the Land Acquisition Act, 1984 on 5th February, 2007 and further notification on 19th April, 2007 proposing to acquire 1,59,700 sq. mts. of the land belonging to the Parent Company for public purpose. The Parent Company had filed an appeal with the High Court of Bombay at Goa against the notification. The High Court has quashed section 4 notification for acquisition proceedings.

36. Particulars of Foreign Currency Exposures:

(a) Forward Contracts outstanding as at the Balance Sheet Date (for the Parent Company and its subsidiaries):

Details of Derivatives	31st March, 2015	1st March, 2015 31st March, 2014 Purpose	
Buy (Amount in USD)	245,727,161	206,062,361	To hedge the purchases of raw materials and traded goods and buyers credit

(b) Forward Contracts outstanding as at the Balance Sheet Date for the joint venture entities (being the proportionate share of Group):

Details of Derivatives	31st March, 2015	31st March, 2014	Purpose
Buy (Amount in USD)	38,837,302	43,168,297	To hedge the purchases of raw materials and traded goods

(c) Unhedged foreign currency exposures as at the Balance Sheet Date (for the Parent Company and its subsidiaries):

• •			
Nature of Exposure	Outstanding amount in foreign currency as at 31st March, 2015	Outstanding amount in foreign currency as at 31st March, 2014	Foreign currency Involved
Trade Payables	ade Payables 34,661,488		USD
	21,663.43	6,765.80	INR (₹ in lacs)
Claims receivable	534,970	8,482,611	USD
	334.36	5,082.36	INR (₹ in lacs)
Advances Recoverable	5,405,615	-	USD
	3,378.51	-	INR (₹ in lacs)
Accrued Interest	158,539	868	USD
	99.09	0.52	INR (₹ in lacs)
	1 USD = 62.5000 INR	1 USD = 59.9150 INR	Exchange Rate

(d) Unhedged foreign currency exposures as at the Balance Sheet Date for the joint venture entities (being the proportionate share of Group):

Nature of Exposure	Outstanding amount in foreign currency as at 31st March, 2015	Outstanding amount in foreign currency as at 31st March, 2014	Foreign currency Involved
Trade Payables	12,913,096	3,210,282	USD
	8,082.41	1,929.37	INR (₹ in lacs)
Interest Accrued but not due	74,596	70,865	USD
on Borrowings	46.69	42.59	INR (₹ in lacs)
Claims receivable	936,783	834,379	USD
	586.34	501.46	INR (₹ in lacs)
Foreign Currency Loan from	19,715,997	19,679,633	USD
financial institution including interest accrued but not due and commitment fees	12,340.40	11,827.42	INR (₹ in lacs)
Short term borrowings,	11,038,675	-	USD
Buyers and Suppliers Credit	6,909.20	_	INR (₹ in lacs)
	1 USD = 62.5908 INR	1 USD = 60.0998 INR	Exchange Rate



(e) The subsidiary company of a joint venture has entered into Principal Only Swap arrangement with HDFC Bank Limited for USD 5.55 million (being proportionate share of Group) out of which USD 2.78 million (being proportionate share of Group) is repayable at the rate of ₹ 67.06 per USD on 15th June, 2015 and the balance at the rate of ₹ 69.50 per USD on 15th December, 2015.

37. Operating Leases:

- (a) The Parent Company has obtained office premises, apartments and warehouses and vehicles on operating leases for the period upto 6 years. In all cases, the agreements are further renewable at the option of the Parent Company except in the case of vehicle lease agreements. There is escalation clause in the respective lease agreements except on vehicle lease. All the leases are cancellable in nature. The total lease payments in respect of such leases recognized in the Statement of profit and loss for the year are ₹ 1,558.59 lacs (March, 31, 2014:: ₹ 2,338.29 lacs).
- (b) In case of subsidiaries, operating leases are mainly in the nature of lease of office premises and godowns with no restrictions and are renewable / cancellable at the option of either of parties. There are no subleases. The aggregate amount of operating lease payments recognized in the Statement of Profit and Loss is ₹ 129.96 lacs (March, 31, 2014 :: ₹ 132.07 lacs).
- (c) In case of Subsidiary of a Joint Venture and a Joint Venture, rent expense of ₹ 1002.80 lacs (March, 31, 2014 :: ₹ 1,564.31 lacs) (being proportionate share of Group) represents expenses incurred in respect of only cancellable operating leases relating to premises (residential, office etc.) which are renewable by mutual consent.
- (d) The Parent Company obtained office premises and retail outlets on operating leases. These leases have an average life ranging between 2 years to 12 years and renewable at the option of the Parent Company. There are no restrictions imposed by the lease arrangements. There are no subleases.

₹ in lacs

SI.No.	Particulars	2014–15	2013–14
i)	Lease payments for the year	74.27	-
ii)	Payable for a period not later than one year	98.40	-
iii)	Payable for a period later than one year and not later than 5 years	329.40	-
iv)	Payable for the period later than 5 years	218.71	-

(e) In respect of one of the joint venture, the joint venture has taken office premises, residential premises and vehicles on operating leases. The leases have an average life of between 4 years and 95 years. There are no restrictions placed upon the joint venture company by entering into these leases.

Further minimum rentals payable under non-cancellable operating leases are as follows (being proportionate share of Group):

SI.No.	Particulars Particulars	2014–15	2013–14
i)	Payable for a period not later than one year	3.38	3.38
ii)	Payable for a period later than one year and not later than 5 years	1.82	5.20
iii)	Payable for the period later than 5 years	_	_

- 38. In respect of subsidiary of a joint venture, the company during the year has set up a full-fledged development centre and obtained the necessary approval from the department of Science and Industrial Research (DSIR). During the year, a sum of ₹ 62.50 lacs (being proportionate share of Group) (Previous year ₹ Nil) including capital expenditure of ₹ 37.29 lacs (being proportionate share of Group) (Previous year ₹ Nil) was spent on research and development. Miscellaneous expenses in Note no 25 also includes Research & development expenditure of ₹ 40.90 lacs (Previous year ₹ 40.95 lacs) in respect of a subsidiary on revenue account.
- 39. (a) The subsidiary of a Joint Venture entity in an earlier year had received an Arbitration Award in its favour in the matter of Cargo Charges Tariff dispute with Paradeep Port Trust (PPT) for the years 1993 1999. PPT in earlier year had appealed with the higher authorities against such award which was confirmed by the Appellate Authority. However, as against the above order, the PPT had gone into further appeal with the Hon'ble High Court of Odisha, which in its interim order has directed the subsidiary of the Joint Venture not to execute award at this stage. The Subsidiary of the Joint Venture has not recognised this award as income in the Statement of Profit and Loss.

- (b) Paradeep Port Trust (PPT) proposed a revision in scale of rates applicable to the subsidiary of a Joint Venture for cargo handling in the Joint Venture's captive berth w.e.f. 1st April, 1999. The matter was referred to Tariff Authority of Major Ports (TAMP) on mutual consent of the parties under the direction of Hon'ble High Court of Orissa. During the previous year, TAMP had finalized the rates but PPT had not agreed with the order and filed a writ petition before the High Court of Odisha against the said order. Pending disposal of the case, the subsidiary of the joint venture has not recognised the amount receivable from PPT towards the excess amount paid over the applicable TAMP order.
- 40. In case of a subsidiary of a joint venture, the Land Policy of Port land has been revised as per the Land Policy Guidelines issued by the Ministry of Shipping, Government of India. Pursuant to the said Policy and pending outcome of negotiation with Paradeep Port Trust, the subsidiary of the joint venture, has made provision towards ground rent, interest and taxes amounting to ₹784.64 lacs (including ₹69.00 lacs for the current year) (being proportionate share of Group) against the demand raised by Paradeep Port Trust.
- 41. In respect of a subsidiary of a joint venture entity, in terms of meeting for amicable settlement of dispute for additional compensation to the land losers, under the chairmanship of the Collector and District Magistrate, Jagatsinghpur, it was decided to pay additional compensation at the rate fixed to the claimants through the Special Land Acquisition Officer (Spl. LAO), Government of Odisha. Since the disbursement process to land losers has started in the financial year 2010–11 through Spl. LAO, the subsidiary of the joint venture had accounted for total estimated liability of ₹ 283.01 lacs (including interest of ₹ 209.01 lacs) (being proportionate share of Group) during the financial year 2010–11. The outstanding liability as on 31st March, 2015 stands at ₹ 175.09 lacs (being proportionate share of Group) after making payment to Spl. LAO.
- **42.** In respect of a subsidiary of the joint venture, Employees' State Insurance Corporation (ESIC) raised various demands from subsidiary of the joint venture in respect of both contract labourers and employees in earlier years, which were contested by the subsidiary of the joint venture in various Courts and Authorities. The subsidiary of the joint venture is continuing with the provision existing in the books.
- 43. In respect of Parent Company, based on the circulars received for revision in uniform freight relating to secondary freight and direct road movement, the Parent Company has, during the year, accrued additional freight subsidy income of ₹ 601.52 lacs (upto 31st, March, 2014:₹ 1,471.34 lacs) relating to Urea and ₹ Nil (upto 31st March, 2014:₹ 2,910.62 lacs) for Phosphoric and Potassic Fertilisers, for which the claims are yet to be submitted. The Parent Company is hopeful to realise above entire amount of ₹ 4.983.48 lacs.
- 44. In respect of Parent Company, in the previous financial year, Ministry of Agriculture, Government of India, had declared 47,635 MT (₹ 15565.23 lacs) of DAP, imported by the Parent Company as not meeting the standards specified by Fertilizer Control Order, 1985 (FCO). During the current year, out of the total quantity, based on the permission given by Department of Fertilisers (DOF), 31,174.15 MT has been re–exported back and out of 16,460.85 MT remaining material lying in the field, 15,484.80 MT has been / is being used as raw material for non–agriculture purpose. The Parent Company has based on its estimate accounted for claim of ₹ 2,712.87 lacs (pending confirmation from the supplier) for loss suffered by it as the contract with the supplier provides that the Parent Company has the right to claim entire amount as compensation from the supplier in the event it is found the goods are not conforming to FCO norms by laboratory authorized by Government of India and accordingly the Parent Company has considered the aforesaid amount as fully recoverable.
- 45. (a) The Parent Company along with its 100% subsidiary Zuari Fertilisers and Chemicals Limited (ZFCL) entered into a Shareholders' agreement with United Breweries (Holdings) Limited, Kingfisher Finvest India Limited and McDowell Holdings Limited on 12th May, 2014 made an open offer under Securities and Exchange Board of India (Substantial Acquisition of Shares and Takeovers) Regulations, 2011 to acquire up to 36.56% of the equity share capital of Mangalore Chemicals & Fertilizers Limited (MCFL). Upon the closure of the open offer, ZFCL has been classified as a promoter of MCFL w.e.f. November 3, 2014. Under the regulations, the Group is necessarily required to incur expenses in the nature of fees to SEBI, fees to Competition Commission of India, fees to Merchant bankers, mandatory advertisement etc. which are not left to the discretion of the acquirer. Hence the expenditure aggregating to ₹ 535.75 lacs relating to the first open offer has been treated as cost of investment. Under this open offer, which was completed in November 2014, the Group acquired 42,424 equity shares only.
 - (b) The Parent Company as a Person Acting in Concert (PAC) along with ZFCL, who is the acquirer, has made a public announcement on 4th December, 2014 of a voluntary open offer for acquisition of up to 3,07,00,000 (Three Crores and Seven Lakhs) fully paid equity shares of face value of ₹ 10 each of MCFL at an offer price of ₹ 91.92 per equity share from the public shareholders under Regulation 6, Regulation 13 (3) and Regulation 15 (1) of the Securities and Exchange Board of India (Substantial Acquisition of Shares and Takeovers) Regulation, 2011 representing 25.90% of the voting share capital of MCFL. Subsequently on 30th December 2014 the offer size has been revised upward to



4,33,29,000 shares representing 36.56% of the voting share capital of MCFL at an offer price of ₹ 91.92 per equity share. The tendering period for this open offer commenced on 21st April, 2015 and will get completed on 20th May, 2015. Expenditure incurred till 31st March, 2015 on second open offer related to acquisition of equity shares of MCFL of ₹ 397.76 lacs has been shown as advance for investments in Note No. 13 above.

- 46. In respect of one of the subsidiary, it has accumulated losses of ₹ 2608.83 lacs as at 31st March, 2015 and its networth has been substantially eroded. The subsidiary company has entered into certain new businesses in the current year and has operationally strengthened its activities which are expected to result in positive cash flows in future. Based on the above and future projections of the subsidiary company and release of new products, management is confident that the company will be able to generate sufficient profits in future years. As such, the accompanying financial statements have been prepared on a going concern basis.
- 47. In respect of one of the subsidiary, the net worth of the subsidiary company is fully eroded as its accumulated loss as at the reporting date stands at ₹ 3,625.97 lacs as against the shareholder's fund of ₹ 1,535.00 lacs. The subsidiary company has also incurred a net loss of ₹ 2,380.49 lacs during the year. Further, based on the future profitability projections, the management of the said subsidiary is hopeful that the company would be in a position to generate positive cash flows and profits in the near future. Considering the above, the financial statements of the subsidiary have been drawn up on going concern assumption, which is appropriate in the opinion of the management of the subsidiary.

48. Employee Benefits

i. The Group has defined benefit gratuity plan. Every employee who has completed five years or more of service gets a gratuity on departure at 15 days salary (last drawn salary) for each completed year of service.

In respect of the Parent Company, one of the subsidiary, and a subsidiary of joint venture, scheme is funded with an insurance company in the form of a qualifying insurance policy.

The current year disclosures in the following tables summarize the components of the net gratuity expense recognized in the consolidated Statement of profit and loss for the Group.

Statement of Profit and Loss

Net employee benefit expense (recognized in Employee Cost) for the year ended March, 31, 2015:

₹ in lacs

	Fun	ded	Unfunded		
Particulars Particulars	31st March, 2015	31st March, 2014	31st March, 2015	31st March, 2014	
Current Service Cost	496.57	385.46	9.98	2.40	
Interest cost on benefit obligation	341.49	307.08	0.46	0.27	
Expected return on plan assets	(324.28)	(326.05)	-	-	
Net actuarial (gain)/loss recognized in the year	(198.56)	(373.36)	10.98	(0.94)	
Net benefit expense*	315.22	(6.86)	21.42	1.73	

^{*} Excluding ₹ 3.38 lacs (31st March, 2014: ₹ 7.74 lacs) for Gratuity receipt of employees transferred from other company, excluding ₹ 0.36 lac income (31st March, 2014 :: ₹ 1.14 lacs expense) in respect of a joint venture. (Refer note 'c' below).

Balance sheet

Details of Provision for gratuity benefit as at March, 31, 2015:

	Funded			Unfunded				
Particulars	31st March, 2015	31st March, 2014	31st March, 2013	31st March, 2012	31st March, 2015	31st March, 2014	31st March, 2013	31st March, 2012
Present Value of Defined benefit obligation	4,216.54	4,030.81	4,030.99	3,736.53	26.48	5.06	3.33	-
Fair value of plan assets	3,952.66	4,022.13	3,731.09	3.635.16	_	_	-	_

₹ in lacs

	Funded			Unfunded				
Particulars	31st March, 2015	31st March, 2014	31st March, 2013	31st March, 2012	31st March, 2015	31st March, 2014	31st March, 2013	31st March, 2012
Plan assets/(liability)*	(263.88)	(8.68)	(299.90)	(101.37)	(26.48)	(5.06)	(3.33)	-
Experience (gain)/loss on obligation	(266.35)	(100.26)	(144.56)	(32.48)	_	_	_	-
Experience gain/(loss) on plan assets	(5.55)	21.70	(7.48)	15.81	_	_	-	-

^{*} Excluding ₹ 1.58 lacs (March, 31, 2014: ₹ 1.97 lacs) in respect of joint venture which has computed the provision on actual computation basis. (Refer note 'c' below)

Changes in the present value of the defined benefit obligation for the year ended March, 31, 2015 are as follows:

₹ in lacs

\tag{\text{iii ldcs}}						
Particulars Particulars	Fun	ded	Unfunded			
raiticulais	31st March, 2015	31st March, 2014	31st March, 2015	31st March, 2014		
Opening defined benefit obligation	4,030.81	4,030.99	5.06	3.33		
Interest cost	341.49	307.08	0.46	0.27		
Current service cost	496.57	385.46	9.98	2.40		
Service Cost (Transfer in)	19.81	40.05	-	_		
Benefits paid	(468.04)	(381.83)	-	=		
Actuarial (gains)/losses on obligation	(204.10)	(350.94)	10.98	(0.94)		
Closing defined benefit obligation	4,216.54	4030.81	26.48	5.06		

Changes in the fair value of plan assets are as follows:

₹ in lacs

Particulars	Gratuity (Funded)
Particulars	31st March, 2015 31st March, 201
Opening fair value of plan assets	4,022.13 3,731.10
Expected return on plan asset	324.28 326.05
Contributions by employer	60.04 284.36
Benefits paid	(468.04) (381.83)
Actuarial gains/(losses)	(5.55) 22.40
Settlement/ Transfer In	19.81 40.05
Closing fair value of plan assets	3,952.66 4,022.13

- 1) Parent Company expects to contribute ₹ 114.49 lacs (March, 31, 2014: ₹ Nil) towards gratuity during the year 2015–16.
- 2) The subsidiary of a joint venture expects to contribute ₹ 129.35 lacs (previous year ₹ 60.00 lacs) (being proportionate share of Group) to the gratuity fund during 2015–16.
- 3) The subsidiary expects to contribute ₹ 20.03 lacs (previous year ₹ 17.22 lacs) to gratuity fund for the year ended 31st March, 2015.

The major categories of plan assets as a percentage of the fair value of total plan assets in respect of the Group are as follows:

Particulars	Gratuity 2014–15	Gratuity 2013–14
Investment with insurer (Life Insurance Corporation of India)	100%	100%

The overall expected rate of return is determined based on the market prices prevailing at that date, applicable to the period over which the obligation is to be settled. These rates are different from the actual rate of return during the current year.

The principal assumptions used in determining gratuity liability are shown below:

Particulars	2014–15	2013–14
Discount Rate	8.00%	8.00% – 09.00%
Expected rate of return on plan assets	8.00% – 09.20%	8.50% – 09.00%
Increase in Compensation cost	9.00% – 10.00%	7.50% – 10.00%
Employee turnover	0.50% – 08.00%	0.50% – 06.00%

- a) The estimates of future salary increases, considered in actuarial valuation, take account of inflation, seniority, promotion and other relevant factors, such as supply and demand in the employment market.
- b) In case of the Parent Company, the current year being the third year of adoption of AS-15 (Revised) by the Company, disclosures as required by Para 120 (n) (i) of Accounting Standard 15 (Revised) have been furnished only for three years.
- c) In the case of a joint venture, the joint venture company has not performed any separate actuarial valuation for determining the Gratuity liability under the Gratuity Scheme as at March, 31, 2015 as the number of employee's of the joint venture are below 50. The liability as at March, 31, 2015, as reflected in the financial statements, has been determined on gross undiscounted basis.
- ii. The subsidiary of a joint venture has defined benefit post employment medical benefit plan which is unfunded. The following table summarizes the component of net benefits/expenses recognized in the statement of Profit & Loss and Balance Sheet for the plan.

Statement of Profit and Loss

Net employee benefit expense (recognized in Employee Cost) for the year ended March, 31, 2015

₹ in lacs

Sr. No.	Particulars	2014–15	2013–14
1	Current Service Cost	4.35	9.15
2	Interest Cost on benefit obligation	15.53	15.18
3	Net Actuarial (Gains) recognized in the year	(94.04)	(19.36)
4	Net Benefit Expense / (Income)	(74.17)	4.97

Balance Sheet

Details of Net Liability recognized in the Balance Sheet as at March, 31, 2015

₹ in lacs

Sr. No.	Particulars	2014–15	2013–14
1	Present value of Defined Benefit Obligation	116.78	194.08
2	Net (Asset) Liability	116.78	194.08

Changes in the present value of the defined benefit obligation for the year ended March, 31, 2015

Sr. No.	Particulars	2014–15	2013–14
1	Present value of Obligation at the beginning of the year	194.08	195.04
2	Current Service Cost	4.35	9.15

₹ in lacs

Sr. No.	Particulars	2014–15	2013–14
3	Interest Cost	15.53	15.18
4	Benefits paid by the company	(3.13)	(5.93)
5	Actuarial (Gains) on obligation	(94.04)	(19.36)
6	Present Value of Defined Benefit Obligation at the end of the year	116.78	194.08

The principal assumptions used in determining liability are shown below:

Sr. No.	Particulars	2014–15	2013–14
1	Discount Rate	8.00% p.a.	9.00% p.a.
2	Rate of increase in salary	10.00% p.a.	10.00% p.a.
3	Withdrawal Rate	5.00% p.a.	6.00% p.a.
4	Medical cost escalation rate	4.00% p.a.	4.00% p.a.
5	Mortality retirement	LIC (1994–96) Ultimate Mortality Table	LIC (1994–96) Ultimate Mortality Table

Amount for the current and previous four years are as follows:

₹ in lacs

Particulars	2014–15	2013–14	2012–13	2011–12	2010–11
Defined Benefit obligation	116.78	194.08	195.04	131.08	113.81
Surplus / (Deficit)	(116.78)	(194.08)	(195.04)	(131.08)	(113.81)
Experience adjustment on plan liabilities Gain / (Loss)	94.04	18.03	(37.27)	(11.07)	(32.18)

The estimates of future salary increases, considered in actuarial valuation, take account of inflation, seniority, promotion and other relevant factors, such as supply and demand in the employment market.

(iii) Provident Fund

The Parent Company and a subsidiary of joint venture Company have set up provident fund trusts, which are managed by respective companies. As per the Guidance Note on implementing AS-15, Employee Benefits (revised 2005) issued by the Accounting Standard Board (ASB), provident funds set up by employers, which require interest shortfall to be met by the employer, needs to be treated as defined benefit plans. The actuarial valuation of Provident funds were carried out in accordance with the guidance notes issued by Actuary Society.

In case of other companies in the Group, they do not have provident fund trust.

The following tables summarize the components of net benefit expense recognized in the statement of profit and loss and the funded status and amounts recognized in the balance sheet.

Statement of Profit and Loss

Sr. No.	Particulars	2014–15	2013–14
1	Current Service Cost	494.54*	531.76
2	Net Benefit Expense	494.54	531.76

^{*} Includes ₹ 7.50 lacs (being the proportionate share of Group) in respect of subsidiary of a joint venture which has been transferred to pre operative expenses during the year.



Balance Sheet

Funding Status and amount recognised in the Balance Sheet as at March, 31, 2015

₹ in lacs

Sr. No.	Particulars	2014–15	2013–14
1	Defined benefit obligation	17,471.81	15,888.16
2	Fair value of plan assets	17,687.46	16,027.59
3	Plan asset*/(liability)	215.65	139.44

^{*} Plan asset has not been recognised in the financial statements, as the surplus of the trust is distributable among the beneficiaries of the provident fund trust.

Changes in the present value of the defined benefit obligation for the year ended March, 31, 2015

₹ in lacs

Sr. No.	Particulars	2014–15	2013–14
1	Opening defined benefit obligation	15,888.16	14,701.28
2	Current Service Cost	494.54	531.76
3	Interest Cost	1,271.06	1286.36
4	Contribution by Employee/ Plan Participants	1,045.04	929.03
5	Benefits paid out of funds	(1,513.11)	(1608.63)
6	Actuarial (Gains)/Losses on obligation	38.68	(33.01)
7	Settlements/ Transfer In	247.45	81.38
8	Closing defined benefit obligation	17,471.81	15,888.16

Changes in the fair value of the plan assets for the year ended March, 31, 2015

₹ in lacs

Sr. No.	Particulars	2014–15	2013–14
1	Opening fair value of plan assets	16,027.59	14,799.97
2	Expected return on plan assets	1,402.42	1295.00
3	Employer Contribution	494.14	531.76
4	Plan Participants/ Employee Contribution	1,045.04	929.03
5	Benefits paid out of funds	(1,513.11)	(1608.63)
6	Actuarial (Gains)/Losses on plan assets	(16.18)	(0.91)
7	Settlements/ Transfer In	247.45	81.38
8	Closing fair value of plan assets	17,687.35	16,027.59

The principal assumptions used in determining liability are shown below:

Sr. No.	Particulars	2014–15	2013–14
1	Discount Rate	8.00% – 8.75% p.a.	8.75%p.a.
2	Expected rate of Return	8.75% p.a.	8.75%p.a.
3	Employee turnover rate	1.00% – 3.00% p.a.	1.00% –3.00% p.a.

Details of contribution to provident fund in respect of other companies in the Group:

₹ in lacs

Particulars	2014–15	2013–14
Contribution to Provident Fund	21.41	21.11

IV. Details of Defined Contribution Plan in respect of the Group :

₹ in lacs

Particulars	2014–15	2013–14
Contribution to Superannuation Fund	344.24	344.19
Contribution to Contributory pension fund	192.77	152.16
Employees Death Benevolent Fund	0.71	0.67
Contribution to Family Pension Fund	89.10	56.23
Contribution to NationalPension Fund	16.31	3.09
Total	643.13	556.34

- 1. The Parent Company and subsidiary of the joint venture expects to contribute ₹ 500 lacs (approx.) to provident fund trust in the financial year 2015–16.
- 2. The information related to experience adjustment on plan assets and liabilities are not available but the amount would not be material in the opinion of the management.

49. Segment Reporting

- * Primary Segment The Group is engaged in the manufacture, sale and trading of fertilizers and seed which in the context of Accounting Standard 17 (Segmental Information) notified by Companies (Accounting Standard) Rules, 2006 (as amended), is considered as the only business segment. Accordingly no separate segmental information has been provided herein.
- * Secondary Segment Geographical Segment

The Group operates in India and therefore caters to the needs of the domestic market. Therefore, there is only one geographical segment and hence, segment information is not required to be disclosed.

50. Related party disclosures under Accounting Standard - 18

A. The list of Related Parties as identified by the management is as under:

i) Joint ventures of the Group

- 1. Zuari Maroc Phosphates Private Limited (formerly known as Zuari Maroc Phosphates Limited)
- 2. Paradeep Phosphates Limited Subsidiary of Zuari Maroc Phosphates Private Limited(formerly known as Zuari Maroc Phosphates Limited)
- 3. Zuari Rotem Speciality Fertilizers Limited
- 4. MCA Phosphates Pte. Limited (w.e.f. 27th March, 2014)

ii) Associate of the Group

1 Fosfatosdel Pacifico S.A.(w.e.f. 27th March, 2014)

iii) Key Management Personnel of the Group

- 1. Mr. S. S. Nandurdikar, Managing Director of Paradeep Phosphates Limited
- 2. Mr. D. S. Ravindra Raju, Whole Time Director of Paradeep Phosphates Limited w.e.f. 1st November, 2014

ZUARI AGRO CHEMICALS LIMITED adventz

NOTES TO CONSOLIDATED FINANCIAL STATEMENTS OF THE GROUP FOR THE FINANCIAL YEAR 2014-15

- Mr. N Suresh Krishnan, Managing Director of Zuari Agro Chemicals Limited (upto 31st March, 2015) and Managing Director of Zuari Maroc Phosphates Private Limited (formerly known as Zuari Maroc Phosphates Limited).
- 4. Mr. Akshay Poddar Executive Director of Zuari Agro Chemicals Limited (upto 19th December, 2014)
- Mr. Kaushal Jaiswal Chief Executive Officer of Zuari Rotem Speciality Fertlisers Limited (upto 30th June, 2014)
- 6. Mr. V. L. Nageshwara Rao Manager of Zuari Agri Sciences Limited (formerly known as Zuari Seeds Limited)

iv) Relatives of Key Management Personnel

1. Mr. S. K. Poddar (Father of Mr. Akshay Poddar)

v) Other Venturers in respect of JV Entities

- OCP S.A. Morocco
- 2. Rotem Amfert Negev Limited
- 3. Indo Maroc Phosphore Limited
- 4. Bunge Maroc Phosphore
- 5. Phosphate De Boucraa SA

(vi) Parties having significant influence

- 1. Zuari Global Limited
- 2. Indian Furniture Products Limited
- 3. Soundaryaa IFPL Interiors Limited Subsidiary of Indian Furniture Products Limited w.e.f. 4th December, 2014
- 4. Simon India Limited
- 5. Zuari Management Services Limited
- 6. Zuari Infraworld India Limited (formerly known as Adventz Infraworld India Limited)
- Zuari Infra Middle East Limited Subsidiary of Zuari Infraworld India Limited (formerly known as Adventz Infraworld India Limited) w.e.f. 10thSeptember, 2014
- 8. Gulbarga Cement Limited Joint Venture of Zuari Global Limited up to 12th January, 2015
- 9. Globex Limited
- 10. Zuari Investments Limited
- 11. Zuari Insurance Brokers Limited- Subsidiary of Zuari Investments Limited
- 12. Zuari Commodity Trading Limited-Subsidiary of Zuari Investments Limited
- Zuari Financial Services Limited–Subsidiary of Zuari Investment Limited upto 14th January, 2015 and thereafter wholly owned subsidiary of Zuari Global Limited
- 14. Gobind Sugar Miils Limited Subsidiary of Zuari Investments Limited w.e.f 25th August, 2014
- Zuari Indian Oiltanking Private Limited (formeryknown as Zuari Indian Oiltanking Limited)
 Joint Venture of Zuari Global Limited
- 16. Style Spa Furniture Limited (merged with Indian Furniture Products Limited w.e.f. 9th May, 2014)

vii) Enterprises owned or significantly influenced by key management personnel or their relatives

1. Gobind Sugar Mills Limited

В.

The transactions with related parties are given below:

Related Party disclosures under Accounting Standard – 18 of Zuari Agro Chemicals Limited Consolidated Related Party

b) Following transactions were carried out with related parties in the ordinary course of business.

												₹	in lacs
		2014–15						2013–14					
SI. No		Joint Ventures	Joint Venturers	" Key manage– ment personnel (KMP) "	Enterprises Having Significant Influences	Enterprises owned or significantly influenced by key manage- ment personnel or their relatives	Total	Joint Ventures	Joint Venturers	" Key manage— ment personnel (KMP) "	Enterprises Having Significant Influences	Enterprises owned or significantly influenced by key manage- ment personnel or their relatives	Total
1	Payment made on their behalf												
	– Zuari Maroc Phosphates Private Limited**	-	-				-	0.03	-	-	-	-	0.03
	– Paradeep Phosphates Limited	53.33	_				53.33	41.39	-	-	_	-	41.39
	– Zuari Rotem Speciality Fertilizers Ltd	0.41	-				0.41	0.32	-	-	-	-	0.32
	– Zuari Investments Limited	-	-		2.87		2.87	-	-	-	1.42	-	1.42
	– Globex Limited	-	_				-	-	-	-	9.33	_	9.33
	– Zuari Management Services Limited	_	_		50.60		50.60	_	-	_	31.97	_	31.97
	– Zuari Infraworld India Limited*	_	_		0.08		0.08	_	-	_	5.28	_	5.28
	— Simon India Limited	-	_		11.42		11.42	-	-	-	20.27	_	20.27
	– Indian Furniture Products Limited	-	-		0.33		0.33	-	-	-	0.07	_	0.07
	– Zuari Global Limited	-	_		82.04		82.04	-	-	-	19.86	_	19.86
	– OCP, Morocco	-	-					-	0.38	-	_	_	0.38
	 Style Spa Furniture Limited# 	-	_					-	-	-	0.23	_	0.23
	— Gulbarga Cement Limited				0.01		0.01						
	– Gobind Sugar Mills Limited				0.24		0.24						
2	Payment made on our behalf												
	– Paradeep Phosphates Limited	4.61	-				4.61	3.62	-	-	-	-	3.62
	— Style Spa Furniture Limited#	-	_				-	-	-	-	9.16	-	9.16
	– Zuari Global Limited	-	-		7.57		7.57	-	-	-	1.38	-	1.38
	— Simon India Limited	-	_		0.29		0.29	-	-	-	0.18	_	0.18
	— Zuari Management Services Limited	-	-		6.00		6.00	-	-	-	6.15	_	6.15
	– Zuari Investments Limited	_	_		0.23		0.23	-	-	-	0.22	_	0.22
	– Indian Furniture Products Limited	-	-		0.03		0.03						
	– Globex Limited				1,586.31		1,586.31						
	— Adventz Industries India Limited				0.02		0.02						
3	Material Taken on Swap basis												
	– Paradeep Phosphates Limited	1,273.24	_				1,273.24	2,356.80	-	_	_	-	2,356.80
4	Material Given on Swap basis												
	– Paradeep Phosphates Limited	_	_				_	3,630.03	_	_	_		3,630.03
5	Purchase of Fixed Assets												
	— Style Spa Furniture Limited#	_					_	_		_	0.07		0.07
	– Simon India Limited	_	_		9,771.13		9,771.13				7,261.63	_	7,261.63
	— Indian Furniture Products Limited	-	_		70.34		70.34	-	_	_	1.02	_	1.02



ZUARI AGRO CHEMICALS LIMITED Adventz

NOTES TO CONSOLIDATED FINANCIAL STATEMENTS OF THE GROUP FOR THE FINANCIAL YEAR 2014–15

									₹ in lacs				
		2014–15								20	13–14		
SI. No	Transaction details	Joint Ventures	Joint Venturers	" Key manage– ment personnel (KMP) "	Enterprises Having Significant Influences	Enterprises owned or significantly influenced by key manage— ment personnel or their relatives	Total	Joint Ventures	Joint Venturers	" Key manage— ment personnel (KMP) "	Enterprises Having Significant Influences	Enterprises owned or significantly influenced by key manage— ment personnel or their relatives	Total
6	Service / Consultancy / Corporate Guarantee charges paid												
	– Zuari Investments Limited	-	-				_	_	-	-	0.01	_	0.01
	– Zuari Management Services Limited	-	-		414.47		414.47	-	-	-	212.20	_	212.20
	– Zuari Global Limited	-	-				-	-	-	-	58.46	_	58.46
	– Indian Furniture Products Limited	-	-				_	_	-	-	0.81	_	0.81
	 Gobind Sugar Mills Limited 	-	-				-	-	-	-	-	44.94	44.94
	– Zuari Insurance Brokers Limited	-	-		2.81		2.81	-	-	-	5.62	_	5.62
7	Purchase of Investment												
	– Zuari Global Limited	-	-				_	-	-	-	10,184.96	_	10,184.96
8	Managerial remuneration												
	– Mr. S.S. Nandurdikar	-	-	79.46			79.46	-	-	90.79	-	_	90.79
	– Mr. D.S. Ravindra Raju	-	-	15.93			15.93						
	— Mr.N.Suresh Krishnan	-	-	196.16			196.16	-	-	173.47	-	_	173.47
	– Mr.Akshay Poddar	-	-	33.39			33.39	-	-	44.88	-	_	44.88
	— Mr.Kaushal Jaiswal	-	_	41.62			41.62	-	-	16.37	_	_	16.37
	— Mr.V.L.Nageswara Rao			26.79			26.79						
9	Purchase of finished goods, raw material,spares, etc												
	– OCP S.A., Moracco	-	63,084.31				63,084.31	-	33,144.38	-	-	_	33,144.38
	– Zuari Rotem Speciality Fertilizers Ltd	3,215.61	-				3,215.61	1,581.17	-	-	-	_	1,581.17
	– Zuari Global Limited	-	-		3,973.74		3,973.74	-	-	-	10,362.63	_	10,362.63
	– Rotem Amfert Nagev Ltd.	-	734.39				734.39	-	190.00	-	-	_	190.00
	– Indo Maroc Phosphores S.A.Morocco	-	5,874.81				5,874.81	-	5,084.00	-	-	_	5,084.00
10	Sale of finished goods, raw material,spares, etc												
	– Paradeep Phosphates Limited	-	-				_	22.50	-	-	_	_	22.50
	– Zuari Rotem Speciality Fertilizers Ltd	96.00	-				96.00						
	– Gobind Sugar Mills Limited	-	-				_	-	-	-	-	1,005.26	1,005.26
11	Demmuarge Expenses												
	– OCP S.A., Moracco	_	76.62				76.62		104.91	-	-	-	104.91
	– Indo Maroc Phosphores S.A.Morocco	_	19.68				19.68		1.09	-	_	_	1.09
12	Write back, Claims and Demmuarges												
	– OCP S.A., Moracco	_	15.88				15.88	_	246.66	_	_	_	246.66
13	Royalty paid												
	–Rotem Amfert Nagev Ltd.	_	45.22				45.22	_	_	_		_	_
14	Miscelleaneous Income / Rebate Received												
	– Paradeep Phosphates Limited	-	_				_	20.86	-	_	_	_	20.86

							₹ in lacs						
		2014–15					2013–14						
SI. No	Transaction details	Joint Ventures	Joint Venturers	" Key manage- ment personnel (KMP) "	Enterprises Having Significant Influences	Enterprises owned or significantly influenced by key manage- ment personnel or their relatives	Total	Joint Ventures	Joint Venturers	" Key manage— ment personnel (KMP) "	Enterprises Having Significant Influences	Enterprises owned or significantly influenced by key manage— ment personnel or their relatives	Total
15	Miscelleaneous Expenses/Rebate Paid	-	-										
	– Paradeep Phosphates Limited	-	-				-	9.88	-	-	_	_	9.88
	— Gobind Sugar Mills Limited	-	_				-	-	-	-	_	20.76	20.76
16	Management Fee Paid	-	-										
	– Zuari Global Limited	-	_		9.96		9.96	-	-	-	43.38	_	43.38
17	Management Fee Received												
	– Zuari Management Services Limited	-	-				-	-	-	-	20.22	-	20.22
	– Zuari Global Limited	-	ı				-	_	-	-	31.31	_	31.31
18	Rent Paid												
	– Zuari Global Limited	-	ı		44.73		44.73	_	-	-	44.17	_	44.17
	– Zuari Management Services Limited	-	ı		11.69		11.69	-	-	-	2.63	-	2.63
	— Gobind Sugar Mills Limited	-	ı				-	-	-	-	-	1.07	1.07
19	Sitting Fee Paid												
	— Mr.S.K.Poddar	-	-	1.85			1.85	-	-	1.00	-	_	1.00
20	Deposit Received												
	— Gobind Sugar Mills Limited	-	-				_	-	-	-	-	0.25	0.25
21	Interest received on loan/deposit												
	– Mr.N.Suresh Krishnan	-	_	1.34			1.34	-	-	1.65	_	_	1.65
	– Zuari Rotem Speciality Fertilizers Ltd	6.24	-				6.24	-	-	-	_	_	ı
22	Interest Paid						_						
	– Zuari Rotem Speciality Fertilizers Ltd	6.32	_				6.32	21.05	-	-	_	_	21.05
	— Gobind Sugar Mills Limited	-	_				_	-	-	-	_	0.01	0.01
23	Sale of fixed assets												
	– Zuari Global Limited	-	-		3.24		3.24	-	-	-	16,359.52	_	16,359.52
24	Dividend paid												
	– Zuari Global Limited	-	-		252.35		252.35	-	-	_	252.35	-	252.35
	– Zuari Management Services Limited	-	_		152.37		152.37	_	-	_	129.17	_	129.17
25	Inter–Corporate Deposit/Loan/ Advance paid												
	– Indian Furniture Products Limited				700.00		700.00						
26	Advance given for purchase of shares												
	– Zuari Global Limited				11,920.00		11,920.00						

^{*} The name of the Company "Zuari Seeds Limited" has been changed to "Zuari Agri Sciences Limited" w.e.f.11th Spetember, 2014.

^{**} The name of the Company "Zuari Maroc Phosphates Limited" has been changed to "Zuari Maroc Phosphates Private Limited" w.e.f. 30th March, 2015.

^{***} Style Spa Furniture Limited has been merged with Indian Furniture Products Limited w.e.f. 09th May, 2014.



Related Party disclosures under Accounting Standard -18 of Zuari Agro Chemicals Limited Consolidated Related Party Balance Outstanding at the year end

₹ in lacs

		2014–15				2013–14				niacs			
SI. No	Transaction details	Joint Ventures	Joint Venturers	" Key manage- ment personnel (KMP) "	Enter- prises Having Significant Influences	Enterprises owned or significantly influenced by key manage- ment personnel or their relatives	Total	Joint Ventures	Joint Venturers	" Key manage— ment personnel (KMP) "	Enter- prises Having Significant Influences	Enterprises owned or significantly influenced by key manage— ment personnel or their relatives	Total
1	Loan/ICD given												
	– Mr.N.Suresh Krishnan			18.00			18.00	-	_	22.80	_	_	22.80
	– Paradeep Phosphates Limited							1,273.23	_	_	_	_	1,273.23
2	Advance against purchase of Investment												
	– Zuari Global Limited				11,920.00		11,920.00						
3	Advance Recoverable						-						
	– Paradeep Phosphates Limited	12.30					12.30	19.02	_	_	_	_	19.02
	– Simon India Limited				0.30		0.30	_	_	_	1,924.47	_	1,924.47
	– Adventz Industries India Limited				2.06		2.06	_	_	_	2.03	_	2.03
	– Bunge Maroc Phosphore		10.24				10.24	_	9.83	_	_	_	9.83
	– Zuari Infraworld India Limited				4.75		4.75	_	_	-	_	_	_
	– OCP S.A., Moracco		9.81				9.81	_	9.81	-	_	_	9.81
	– Zuari Indian Oiltanking Private Limited#				606.74		606.74	<u> </u>	_	_	808.99	_	808.99
	– Zuari Management Services Limited						-	-	-	-	24.30	_	24.30
	– Globex Limited						-	_	-	-	2.33	_	2.33
	– Style Spa Furniture Limited***						_	_	_	_	0.18	_	0.18
	– Indian Furniture Products Limited				699.95		699.95						
	– Gulbarga Cement Limited				0.01		0.01						
4	As Trade receivable												
	– Paradeep Phosphates Limited	7.50					7.50	13.50	_	_	_	_	13.50
	– Gobind Sugar Mills Limited				156.73		156.73	_	_	_	_	516.08	516.08
5	As Trade Payable						_						
	- OCP S.A., Moracco		8,285.61				8,285.61	_	813.81	_	_	_	813.81
	– Paradeep Phosphates Limited	0.17					0.17	_	_	_	_	_	_
	– Zuari Rotem Speciality Fertilizers Ltd	524.72					524.72	114.10	_	_	_	_	114.10
	- Zuari Maroc Phosphates Private Limited**	9.34					9.34	9.34	_	_	_	_	9.34
	— Simon India Limited	9.9.			2,012.75		2,012.75	-	_	_	331.75	_	331.75
	Rotem Amfert Nagev Ltd.		60.78		2,012.70		60.78	_	216.82	_	_	_	216.82
	- Indo Maroc Phosphores S.A.Morocco		213.33				213.33	_	11.34	_	_	_	11.34
	Zuari Management Services Limited		220.00		16.31		16.31	<u> </u>	-	_	_	_	
	Zuari Investments Limited	 			0.02		0.02	_	_	_	_	_	
	- Phosphates De Boucraa SA				3.06		3.06	_	_	_	_	_	
	Indian Furniture Products Limited						- 0.00	_	_	_	2.09	_	2.09
\vdash	- Zuari Global Limited				94.35		94.35	_			4.031.06		4.031.06
	- Globex Limited				1,584.30		1,584.30				.,551.50		.,551.00
	- Style Spa Furniture Limited***				2,001.00			_	_	_	0.13	_	0.13
6	Claim Recoverable										5.15		0.13
Ť	- OCP S.A., Moracco		576.11				576.11						
7	Depsoit Received		0,0.11				5, 0.11						
Ė	– Gobind Sugar Mills Limited				0.25		0.25						
8	Interest on Loan/ICD				0.20		0.20						
Ť	– Mr.N.Suresh Krishnan	 		8.76			8.76	_	_	7.42	_	_	7.42

Note:

- * The name of the Company "Zuari Seeds Limited" has been changed to "Zuari Agri Sciences Limited" w.e.f. 11th Spetember, 2014.
- ** The name of the Company "Zuari Maroc Phosphates Limited" has been changed to "Zuari Maroc Phosphates Private Limited" w.e.f. 30th March, 2015.
- *** Style Spa Furniture Limited has been merged with Indian Furniture Products Limited w.e.f. 01st April, 2014.
 - # The name of the Company "Zuari Indian Oiltanking Limited" has been changed to "Zuari Indian Oiltanking Private Limited" w.e.f. 15th April, 2015.

51. Details of the Group in Joint Ventures included in the Consolidated Financial Statements are as follows:

₹ in lacs

SI.No.	Particulars	As at 31st March, 2015	As at 31st March, 2014
I.	EQUITY AND LIABILITIES		
	Reserves and surplus	43,419.14	40,310.39
	Minority Interest	10,353.23	9,929.70
	Non-current liabilities		
	Long term borrowings	19,920.44	15,024.95
	Deferred tax liabilities (Net)	95.96	100.01
	Other long term liabilities	354.53	1,171.88
	Long-term provisions	258.99	300.34
	Current liabilities		
	Short-term borrowings	75,910.97	94,902.33
	Trade payables	17,301.83	9,065.54
	Other Current Liabilities	10,870.15	6,633.69
	Short-term provisions	2,707.84	2,544.26
	Total	181,193.08	179,983.07

SI.No.	Particulars	As at 31st March, 2015	As at 31st March, 2014
II	ASSETS		
	Non-current assets		
	Tangible assets	18,871.02	18,040.03
	Intangible assets	79.82	52.57
	Capital work-in-progress (including pre-operative expense)	26,216.73	16,489.96
	Non-current Investment	10,743.59	10,955.13
	Long-term loans and advances	2,719.20	3,576.40
	Other Non Current Assets	38.10	144.04
	Current assets		
	Current investments	71.09	78.39
	Inventories	38,796.92	27,500.39
	Trade receivables	64,307.29	88,509.56
	Cash and bank balances	2,536.52	2,260.05
	Short-term loans and advances	3,168.48	4,184.26
	Other current assets	23,675.44	21,388.37
	Total	191,224.20	193,179.15



		T	₹ in lacs
SI.No.	Particulars	31st March, 2015	31st March, 2014
I	INCOME		
	Revenue from operations (gross)	209,481.41	213,030.65
	Less: excise duty	1,343.69	1,135.47
	Revenue from operations (net)	208,137.73	211,895.19
	Other income	4,309.08	4,643.86
	Total Revenue (I)	212,446.80	216,539.05
II	EXPENDITURE		
	Cost of raw materials consumed	132,875.18	114,206.00
	Purchase of traded goods	26,224.34	51,584.59
	(Increase)/decrease in inventories	2,018.18	3,320.57
	Employee benefit expense	5,416.90	4,991.02
	Depreciation and amortization expense	1,146.95	1,278.14
	Finance costs	8,263.60	11,807.03
	Other expenses	33,858.07	35,524.52
	Total Expenditure (II)	2,09,803.21	2,22,711.87
Ш	Profit/(Loss) before tax	2,643.59	(6,172.82)
	Tax expenses		
	Current income tax	399.39	0.15
	MAT Credit Entitlement	(399.39)	-
	Deferred tax	(4.05)	(309.38)
	Income tax expenses of earlier years	(169.77)	(90.91)
IV	Total tax expense	(173.82)	(400.14)
٧	Profit/(Loss) after tax	2,817.42	(5,772.67)
VI	Share in Profits/(Losses) of Associates	(211.54)	_
VII	Share of Minority in Profits/(Losses)	(540.18)	1,230.47
VIII	Profit/(Loss) for the year	2,065.70	(4,542.21)

52. Disclosure as per Section 22 of "The Micro, Small and Medium Enterprises Development Act, 2006".

₹ in lacs

SI.No.	Particulars	As at 31st March, 2015	As at 31st March, 2014
i)	The principal amount and the interest due thereon remaining unpaid to any supplier:		
	– Principal amount	Nil	Nil
	– Interest thereon	0.52	0.29
ii)	the amount of interest paid by the buyer in terms of section 18, along with the amounts of the payment made to the supplier beyond the appointed day.	Nil	Nil
iii)	the amount of interest due and payable for the year of delay in making payment (which have been paid but beyond the appointed day during the year) but without adding the interest specified under this Act	Nil	Nil
iv)	the amount of interest accrued and remaining unpaid	0.81	0.04
v)	the amount of further interest remaining due and payable even in the succeeding years, until such date when the interest dues above are actually paid to the small investor	Nil	Nil

- 53. In respect of Parent Company, Department of Fertilizers (DOF), Government of India, issued an office memorandum dated July 8, 2013, whereby Imported Phosphatic and Potassic (P&K) fertilizers dispatched by the fertiliser companies to their warehouse for onward sale during the month of February and March, 2013 without having any supply plan issued by DOF was regularized as per Nutrient Based Subsidy (NBS) rates applicable for the year 2013–14. However, these NBS rates, as per the Government of India's policy, are notified after approval by Cabinet Committee for Economic Affairs (CCEA) before the start of financial year and therefore, cannot be changed before next financial year. Accordingly, the Parent Company had recognized ₹ 2,223.11 lacs in the previous years being the difference between the applicable NBS rates of 2012–13 and 2013–14 for the dispatches made to its warehouse during February and March, 2013 but sold in 2012–13 and 2013–14 respectively. During the year, the Parent Company has reversed the subsidy income of ₹ 274.08 lacs for the quantities imported and dispatched during the month of February and March, 2013. The Parent Company is in discussions with the Department of Fertilisers for receiving the short amount of subsidy and, if required, take appropriate legal steps to recover the aforesaid differential subsidy amount. The Parent Company is hopeful to realise the aforesaid subsidy amount, hence no provision for balance amount of ₹ 1.949.03 lacs has been made in the accounts.
- **54.** In case of a Joint Venture, the Joint venture has been granted Eligibility Certificate by the Directorate of Industries, Government of Maharashtra vide letter No JDI/PUNE/PSI–2007/EC–12/2012/732 dated 19–7–2012. As per the Eligibility Certificate, the Joint Venture is entitled to:
 - (a) Electricity Duty Exemption for a period of 15 years from date of Commercial production.
 - (b) 25% refund of annual VAT and CST liability (after set-off) on sale of manufactured goods.

In terms of the Accounting Standard (AS 12) "Accounting for Government Grants" notified under the Companies Act, 2013, the eligible incentive is considered as a capital grant and has been set—up as deferred income, being recognised in the Statement of Profit and Loss over the life of the eligible fixed assets.

Incentive receivable in respect of VAT and CST liability aggregating ₹ 79.40 lacs (being proportionate share of Group) as at March, 31, 2015 has been set up as deferred income and is being recognised in the Statement of Profit and Loss on systematic basis over the life of the eligible fixed assets. During the year, ₹ 7.64 lacs (being proportionate share of Group) [March, 31,2014: ₹ 3.07 lacs (being proportionate share of Group)] has been credited to the Statement of Profit and Loss. The Joint Venture received an amount of ₹ 14.62 lacs[March, 31,2014: ₹ 29.06 lacs (being proportionate share of Group)] from the sales tax department as refund claims.



ZUARI AGRO CHEMICALS LIMITED **adventz**

NOTES TO CONSOLIDATED FINANCIAL STATEMENTS OF THE GROUP FOR THE FINANCIAL YEAR 2014-15

Incentive in respect of electricity duty exemption is accounted for during the year as a reduction from the electricity charges i.e. the electricity charges recognised in note 25 are considered net of electricity duty as per payments made to the electricity board.

- 55. In respect of Parent Company, during the previous financial year, the Parent Company had sold part of freehold land at a consideration of ₹ 16,359.32 lacs. The possession of the said parcel of land was handed over on 28thMarch, 2014; however the transfer of title is under progress. The Parent Company had received full consideration from the buyer during the previous year.
- 56. In respect of one of the subsidiary company, the company is planning to set up a phosphatic fertilizer plant in Rak–Al–Khaimah in United Arab Emirates in collaboration with Ras–Al –Khaimah Maritime City Free Zone Authority. Expenditure on consultancy and related expenditure amounting to ₹ 3,376.35 lacs have been shown under loans and advances, pending decision on issue of shares to the company in the proposed joint venture project or transfer of expenses to a group entity, which will enter into the joint venture with the overseas party.
- 57. The Office of Executive Engineer, Mahanadi South Division, Jobra, Cuttack had raised a demand on the subsidiary of the joint venture on account of interest for delayed payments in respect of the water charges for the period from April, 2000 to March, 2015. The subsidiary of the joint venture disputed the demand and filed an appeal in the Court of the Collector and District Magistrate, Jagatsinghpur. The Court vide its order dated 24.10.2015 settled the primary issues of quantum of drawal of water on maximum limit of 12 million gallons per day and actual usage and also regarding the use of water for industrial and residential purposes.

However, the Executive Engineer kept on demanding the interest for the earlier periods from April, 2000 to December 2005, which the subsidiary of the joint venture contested and filed an appeal against the said demand before the Board of Revenue, Orissa, Cuttack.

The Board of Revenue passed an adverse order dated 11.2.2011 against the subsidiary of the joint venture and the subsidiary of the joint venture filed a writ petition in the Orissa High Court challenging the said order. The Hon'ble Orissa High Court vide its order dated 21.3.2015 set aside the order of Board of Revenue and referred the matter back to Member Board of Revenue, Cuttack for hearing. In view of the above, the subsidiary of the joint venture has written back the entire provision of ₹ 207.92 lacs (being proportionate share of Group) in the books of account. The subsidiary of the joint venture expected a favourable decision in the matter.

- 58. In respect one of the of joint venture of the Company, in respect of investment made by joint venture in its subsidiary, as per Article 3.4 of the Share Purchase Agreement dated 28th February, 2002, the joint venture had preferred a claim on the Government of India of ₹ 7,577.50 lacs (being proportionate share of the Group). The matter was referred to an Arbitral Tribunal which in its award dismissed the claim of the joint venture. The joint venture has filed a petition in the Hon'ble High Court of Delhi against the award of the Arbitral Tribunal.
- **59.** In respect of Parent Company, in terms of Demerger of fertilizer undertaking from Zuari Global Limited in an earlier year, the title deeds of Immovable properties are in the process of being transferred in the name of the Parent Company.
- **60.** Figures pertaining to the subsidiaries and joint ventures companies have been reclassified wherever considered necessary to bring them in line with the Parent Company's financial statements. Figures reported with respect to the joint ventures and their subsidiaries represent the Groups proportionate share only.
- 61. In respect of Parent Company, the Ammonia and Urea plants were shutdown from August 8, 2014 due to mechanical breakdown and resumed production on September 22, 2014. Further, the Parent Company took shutdown of Ammonia / Urea plants from January 15, 2015 due to high pressure drop across the Low temperature Shift Converter and replaced the Catalysts to address the problem. Ammonia / Urea plants were re–started on January 30, 2015 and are now running normal.

62. Disclosure required under Schedule III of Companies Act, 2013

SI.		,	e., total assets Il liabilities	Share in Profit or Loss		
No.	Name of the Entity	As % of consolidated net assets	Amount (₹ in lacs)	As % of consolidated profit or loss	Amount (₹ in lacs)	
1	Parent					
	I Zuari Agro Chemicals Limited	79.79	80,336.69	137.82	1,236.59	
2	Indian Subsidiaries					
	I Zuari Agri Sciences Limited (formerly known as Zuari Seeds Limited)	0.21	208.59	(1.71)	(15.38)	
	II Zuari Fertilisers and Chemicals Limited	(2.08)	(2,090.97)	(265.31)	(2,380.49)	
3	Minority Interests in subsidiaries	(10.28)	(10,353.23)	(60.20)	(540.18)	
4	Indian Joint Venture					
	I Zuari Maroc Phosphates Private Limited (formerly known as Zuari Maroc Phosphates Limited)	70.67	71,148.12	307.69	2,760.79	
	II Zuari Rotem Speciality Fertilizers Limited	0.44	438.00	8.00	71.78	
5	Overseas Joint Venture					
	I MCA Phosphates Pte. Limited	10.69	10,761.08	(25.26)	(226.61)	
6	Elimination and adjustment due to consolidation	(49.43)	(49,767.77)	(1.03)	(9.27)	
Tota	I	100.00	100,680.53	100.00	897.25	

^{63.} Previous year figures have been regrouped/ recasted wherever necessary to confirm to this year's classification.

As per our report of even date

For and on behalf of Board of Directors of Zuari Agro Chemicals Limited

For S. R. Batliboi & Co. LLP Chartered Accountants Firms Registration No.301003E **S. K. Poddar** Chairman

Kapil Mehan Managing Director Marco Wadia Director

per Anil Gupta

Partner Membership No: 87921 V. Seshadri

Vice President – Finance

R. Y. Patil

Chief General Manager & Company Secretary

Place : Gurgaon

Date: 15th May, 2015

Place : Gurgaon Date : 15th May, 2015

ANNEXURE 15(b) 108



ANNUAL REPORT

2014-2015

For Zuari Agro Chemicals Ltd.

R.Y. Patil Chief General Manager & Company Secretary



ZUARI FERTILISERS AND CHEMICALS LIMITED

ZUARI FERTILISERS AND CHEMICALS LIMITED

DIRECTORS:

Mr. Saroj Kumar Poddar

Mr. Kapil Mehan (from 7/05/2015)

Mr. N. Suresh Krishnan

Mr. Naveen Kapoor

Mr. R.S. Raghavan

Mr. Bhaskar Chatterjee

Mr. L.M. Chandrasekaran

KEY MANAGERIAL PERSONNEL:

Mr. Bijay Kumar Biswal - Chief Financial Officer

Mr. Vivek Arya - Manager

Ms. Swati Hegde - Company Secretary

STATUTORY AUDITORS:

M/s. Shankar Aiyar & Co.

Charted Accountants, New Delhi

REGISTERED OFFICE:

Jai Kisaan Bhawan, Zuarinagar, Goa 403 726

FACTORY:

k-2/5 & k-2/6, Additional MIDC, Mahad, Dist. Raigad,

Maharashtra - 402 302



Zuari Fertilisers and chemicals Limited

Director's Report



ZUARI FERTILISERS AND CHEMICALS LIMITED

Registered Office: Jai Kisaan Bhawan, Zuarinagar, Goa 403 726 CIN: U24120GA2009PLC006158; Ph: 0832-2592509; Fax: 0832-2555279

DIRECTORS' REPORT

To the Members,

Your Directors place before you the Sixth Annual Report of the Company together with the Statement of Accounts for the accounting year ended 31st March, 2015.

1. FINANCIAL RESULTS:

The Company's financial performance for the year under review along with previous year figures is given hereunder;

(Amount in Rupees)

Particulars	For the year ended 31 st March, 2015	For the year ended 31 st March, 2014
Income		·
Revenue from Operations	inie da seminario aproprio del Lois da seminario de composito de	93,60,000
Other Income	6,25,63,588	5,94,74,847
Total Revenue	6,25,63,588	6,88,34,847
Earnings before interest, tax, depreciation and amortization (EBITDA)	(5,19,81,073)	2,91,97,784
Less: Depreciation and amortization expenses	2,32,988	1,97,008
Less: Finance costs	18,58,35,109	10,48,98,917
Profit/ Loss before tax	(23,80,49,170)	(7,58,98,141)
Less: Total tax expanses		-
Net Profit/Loss for the year after tax carried to Balance Sheet	(23,80,49,170)	(7,58,98,141)
Earnings per share Basic and Diluted	(15.51)	(14.12)

2. REVIEW OF BUSINESS OPERATIONS:

The revenue from operation stands Nil for the current year, as the company has not commenced its operations upto the year ended 31st March, 2015; as against the revenue of the previous year which stood at Rs. 93,60,000 resulting from Engineering Consultancy.



The loss for the year before tax was Rs. 23,80,49,170 as compared to the loss of previous year of Rs. 7,58,98,141.

The Net loss after tax stood at Rs. 23,80,49,170 as compared to the loss of previous year of Rs. 7,58,98,141.

3. MATERIAL CHANGES AND COMMITMENT:

The Company has completed the setting up of a plant for manufacture of granulated Single Super Phosphate (GSSP) with a capacity of 600 MTPD at Mahad, Maharashtra. The trail runs of the plant has commenced on 21st August, 2014.

During the current year, your Company has acquired additional stake of 0.04% in the equity share capital of Mangalore Chemicals and Fertilizers Ltd (MCFL) by way of Open offer and the Company currently holds 1,95,14,211 equity shares of Rs. 10/- each of MCFL amounting to 16.47% stake.

Further, the Company has made another voluntary open offer for acquisition of additional 4,33,29,000 (Four Crore, Thirty Three Lac, Twenty Nine Thousand) Equity shares representing 36.56% stake in the equity share capital of MCFL. The Voluntary Open offer is in progress and is expected to be completed by 20th May, 2015.

4. GENERAL:

a) SHARE CAPITAL:

During the Financial Year, there was no change in the Capital Structure of the Company.

b) DIVIDEND:

The Directors do not recommend any dividend for the year ended 31st March, 2015 due to absence of profits.

c) TRANSFER OF UNCLAIMED DIVIDEND TO INVESTOR EDUCATION AND PROTECTION FUND:

The provisions of Section 125(2) of the Companies Act, 2013 do not apply to the Company, as there was no dividend declared and paid during the previous years.

d) RESERVES:

There was no amount transferred to reserve during the year ended 31st March, 2015.

e) CONSERVATION OF ENERGY, TECHNOLOGY ABSORPTION, FOREIGN EXCHANGE EARNINGS AND OUTGO:

There is no information/disclosure required to be given under section 134 of the Companies Act, 2013 read with Companies (Accounts) Rules, 2014 pertaining to



conservation of energy and technology absorption, as the Company has not started its operations.

Total Expenditure in foreign currency was amounting to Rs. 460,766 as compared to the previous year of Rs. 14,10,469.

f) SUBSIDIARIES, JOINT VENTURES AND ASSOCIATE COMPANIES:

The Company does not have any Subsidiary, Joint venture or Associate Company as per the provisions of Companies Act, 2013 as on 31st March, 2015.

g) DEPOSITS:

The Company has neither accepted nor renewed any deposits during the year.

h) SHARES:

Buy back of securities

The Company has not bought back any of its securities during the year under review.

Sweat equity

The Company has not issued any Sweat Equity Shares during the year under review.

Bonus shares

No Bonus Shares were issued during the year under review.

Employees Stock Option Plan

The Company has not provided any Stock Option Scheme to the employees

i) CORPORATE SOCIAL RESPONSIBILITY POLICY:

The Company has not developed and implemented any Corporate Social Responsibility initiatives as the said provisions are not applicable to the company.

5. EXTRACT OF ANNUAL RETURN:

The extracts of Annual Return pursuant to the provisions of Section 92 read with Rule 12 of the Companies (Management and administration) Rules, 2014 as on 31st March, 2015 in Form MGT- 9 is enclosed as **Annexure- A** to this Report.

6. RELATED PARTY TRANSACTIONS:

All related party transactions that were entered into during the financial year were on an arm's length basis. All related party transactions are approved by the Board of Directors. The details of Material Related Party Transactions as per Form AOC-2 are enclosed as **Annexure 'B'** to this report. There were no other materially significant related party



transactions made by the Company with the promoters, Directors and Key Managerial Personnel which may have a potential conflict with the interest of the Company at large.

7. PARTICULARS OF LOANS, GUARANTEES OR INVESTMENTS:

The details of investments under Section 186 of the Companies Act, 2013 for the year ended 31st March, 2015 are as below:

1,95,14,211 Equity shares of Rs.10/- each, fully paid up of Mangalore Chemicals and Fertilisers Limited for total cost of Rs. 1,01,21,73,450/-*
*Market value of quoted investments.

There were no Loans and Corporate Guarantee given by the Company under section 186 of the Companies Act, 2013.

8. NOMINATION AND REMUNERATION POLICY AND DISCLOSURES ON REMUNERATION:

The constitution of Nomination and Remuneration Committee is in compliance with the provisions of the Companies Act, 2013. The Committee consists of Mr. Bhaskar Chatterjee, Mr. L.M. Chandrasekaran, and Mr. N. Suresh Krishnan. Mr. Bhaskar Chatterjee is the Chairman of the Committee.

The Company has framed Policy relating to appointment of Directors, payment of Managerial remuneration, Directors qualifications, positive attributes, independence of Directors and other related matters as provided under Section 178 (3) of the Companies Act, 2013.

9. RISK MANAGEMENT POLICY:

The Board of Directors has approved the Risk Management Policy for the Company in accordance with the provisions of the Companies Act, 2013. The Risk Policy document has in its scope, the establishment of a process for risk assessment, identification of risks both internal and external and a detailed process for evaluation and treatment of risks. The Risks identified and the steps taken to mitigate risks shall be reviewed by Board from time to time.

10. DIRECTORS AND KEY MANAGERIAL PERSONNEL:

All Independent Directors have given declarations that they meet the criteria of Independence as laid down under section 149 (6) of the Companies Act, 2013.

Mr. N. Suresh Krishnan retires by rotation at the forthcoming Annual General Meeting and is eligible for re-appointment.

Ms. Swati Hegde is appointed as the Whole Time Company Secretary of the Company with effect from 30th December, 2014; Mr. Vivek Arya as the Manager and Mr. Bijay Kumar Biswal as the Chief Financial Officer of the company with effect from 10th March,



2015, all three being considered as the Key Managerial Personnel (KMP) of the company.

Mr. Kapil Mehan and Mr. R.S. Chugh are appointed as Additional Directors on the Board, with effect from 7th May, 2015 and 8th May, 2015 respectively. In this regard it is proposed to regularise their appointment in the ensuing Annual General Meeting of the Company.

11. DISCLOSURE OF COMPOSITION OF AUDIT COMMITTEE:

The company has constituted Audit Committee, during the Financial Year 2014-15 pursuant to Section 177 of the Companies Act, 2013 read with Rule 6 of the Companies (Meetings of the Board and its Powers) Rules, 2014, which comprises of Mr. Bhaskar Chatterjee, Mr. L.M. Chandrasekaran and Mr. N. Suresh Krishnan. Mr. Bhaskar Chatterjee is the Chairman of the Committee.

12. BOARD MEETINGS:

During the Financial year under review, Eleven Board meetings were held. They were held on: 7th May, 2014, 12th May, 2014, 28th July, 2014, 27th October, 2014, 3rd November, 2014, 4th December, 2014, 24th December, 2014, 30th December, 2014, 5th February, 2015, 10th March, 2015 and 31st March, 2015.

13. STATUTORY AUDITORS:

As per the provisions of Section 139, 141 and other applicable provisions of the Companies Act, 2013, M/s. V. Sankar Aiyar & Co, Chartered Accountants, New Delhi, Firm Registration no. 109208W, were appointed as Statutory Auditors for a period of Five years in the Annual General Meeting held on 30th September, 2014, subject to ratification at every Annual General Meeting. The Board, based on the recommendation of the Audit Committee recommends ratification of appointment of M/s. V. Sankar Aiyar & Co., Chartered Accountants, as the Statutory Auditors of the Company for the Financial Year 2015-16.

14. EXPLANATION OR COMMENTS ON QUALIFICATIONS, RESERVATIONS OR ADVERSE REMARKS OR DISCLAIMERS MADE BY THE AUDITORS:

There were no qualifications, reservations or adverse remarks made by the Statutory Auditors in their report.

The provisions relating to appointment of Secretarial Auditor and submission of Secretarial Audit Report is not applicable to the Company for the Financial Year ended 31st March, 2015.

15. ADEQUACY OF INTERNAL FINANCIAL CONTROLS WITH REFERENCE TO FINANCIAL STATEMENTS:



The company has adequate systems of internal control in place, which is commensurate with its size and the nature of its operations.

16. INTERNAL COMPLAINTS COMMITTEE:

As per the provisions of section 4 of the sexual Harassment of Women at Workplace (Prevention, Prohibition and Redressal) Act, 2013, your Company has constituted an Internal Complaints Committee for redressal of complaints against sexual harassment of women. There were no complaints received by the said committee during the year.

17. DETAILS OF SIGNIFICANT AND MATERIAL ORDERS PASSED BY THE REGULATORS OR COURTS:

Competition Commission of India (CCI) has passed an order under section 43 of the Competition Act, 2002 imposing a penalty of Rs. 3 Crores on the Company and on its Holding Company, Zuari Agro Chemicals Limited for failure to give Notice under section 6(2) of the Competition Act, 2002 for the acquisition of the 16.43% equity shares of Mangalore Chemicals and Fertilisers Limited during the period of April to July 2013.

The Company has deposited an amount of Rs. 3 Crores with CCI in compliance with the above Order.

18. DIRECTORS RESPONSIBILITY STATEMENT:

To the best of their knowledge and belief and according to the information and explanation obtained by them, your Directors make the following statements in terms of provisions of Section 134(5) of the Companies Act, 2013, and it is hereby confirmed that:

- a) In the preparation of the annual accounts, the applicable accounting standards had been followed along with proper explanation relating to material departures;
- b) The directors had selected such accounting policies and applied them consistently and made judgments and estimates that are reasonable and prudent so as to give a true and fair view of the state of affairs of the company at the end of the financial year and of the profit and loss of the company for that period;
- The directors had taken proper and sufficient care for the maintenance of adequate accounting records in accordance with the provisions of this Act for safeguarding the assets of the company and for preventing and detecting fraud and other irregularities;
- d) The directors had prepared the annual accounts on a going concern basis; and
- e) The directors had devised proper systems to ensure compliance with the provisions of all applicable laws and that such systems were adequate and operating effectively.



19. ACKNOWLEDGEMENTS:

Your Directors wish to place on record their appreciation and sincere thanks for the dedication, commitment and contribution of all the stakeholders and employees of your Company.

For and on behalf of the board of directors ZUARI FERTILISERS AND CHEMICALS LIMITED

Date: 7th May, 2015

Place: Gurgaon

N. Suresh Krishnan

Director

DIN: 00021965

Naveen-Kapoor

Director

DIN: 01680157



Annexure A

Form No. MGT-9

EXTRACT OF ANNUAL RETURN

as on the financial year ended on 31.03.2015 [Pursuant to Section 92(3) of the Companies Act, 2013 and rule 12(1) of the Companies (Management and Administration) Rules, 2014]

REGISTRATION AND OTHER DETAILS:

CIN:-

U24120GA2009PLC006158

II) Registration Date: 8/11/2009

Name of the Company

ZUARI FERTILISERS AND CHEMICALS LIMITED

Category / Sub-Category Company Limited by Shares

of the Company

Address of the Registered Jal Kisaan Bhawan, Zuarinager, Goa,

office and contact details 403726.

Tel No. 0832-2592509

Email Id: shares@adventz.com

Whether listed company No

Name, Address and

vi)

N.A Contact details of

Registrar and Transfer

Agent, if any

PRINCIPAL BUSINESS ACTIVITIES OF THE COMPANY Ħ.

All the business activities contributing 10 % or more of the total turnover of the company shall be stated:

Since the company has not commenced its operations for the Financial Year ended 31st March, 2015, Turnover is NIL.

PARTICULARS OF HOLDING, SUBSIDIARY AND ASSOCIATE COMPANIES -

	Sr. No	Name and Adress of the Company	CINGLN	Holding/ Subsidiary / Associate	% of shares held	Applic able Section
١Į	1	Zuari Agro Chemicals Limited	L65910GA2009PLC006177	Holding	100	2(46)

SHARE HOLDING PATTERN (Equity Share Capital Breakup as percentage of Total Equity)

Category-wise Share Holding

No, of Shares held at the beginning of the year No, of Shares held at the end of the year
No, of Shares held at the beginning of the year No, of Shares held at the end of the year %
Category of Shareholders
Demat Physica Total % of Joint Demat Physical Total 9 Charge
Demat Physical Total % of Total Demat Physical Total % of a
Shares Total at da
Snares Sna



A. Promoter s									
(1) Indian									<u> </u>
a) Individual/ HUF						1			1
b) Central Govt							ļ <i>,</i>		-
c) State Govt(s)						+		ļ	+
d) Bodies Corp.	0	15,350,000	15,350,000	100	-0	15,350,000	15,350,000	100	0.00
e) Banks / FI	-	10,000,000	10,000,000	100	 	10,000,000	10,000,000	100	0.00
f) Any other		 	 	 		 			+
Sub-total (A) (1)	0	15,350,000	45 050 000	450	С	47.070.000			
Sub-total (A) (1)	<u> </u>	15,350,000	15,350,000	100	<u> </u>	15,350,000	15,350,000	100	0.00
(2) Foreign					***************************************				
a) NRIs - Individuals		<u> </u>				1			'
b) Other - Individuals				J .					
c) Bodies Corp.						1			
d) Banks / FI	,					1			
e) Any Other									
Sub-total (A) (2)	0	0	0	0	0	0	0	0	0
Total shareholding of									
Promoter (A) = $(A)(1)+(A)($	a	15,350,000	15,350,000	100	0	15,350,000	15,350,000	100	0.00
(2)						1			1
7					i				
B. Public Shareholding						1			
1. Institutions									
a) Mutual Funds		1				+			
b) Banks / FI		1			[
c) Central Govt						 			-
d) State Govt(s)									
e) Venture Capital Funds			 	-		 			
f) Insurance Companies		-	-	 		 			
g) Fils				1		 			
h) Foreign Venture Capital				 		1.			
Funds					1	1			1
i) Others (specify)					 	1 .			1
i-i Foreign Bank								•	
		0	0	0	0	1 · 0	0	0	
Sub-total (B)(1):-	, <u>0</u>	0		0		ļ · ·	<u>u</u>		ļ
2. Non-Institutions						•	-		
a) Bodies Corp.	·····			•			. ,		
i) Indian					+	 			1
ii) Overseas		 	i .		 	1			1
b) Individuals		 	 		1	 			1
i) Individual shareholders		 	 	 	<u> </u>	 			
holding nominal share		l	I						[.]
capital upto Rs. 1 lakh		1				Ī			
ii) Individual shareholders					ļ	1			ļ
				l		1			
holding nominal share capital in excess of Rs 1		1		1]	1			
		}	1]
lakh .		ļ			1	 		. ,	
c) Others (specify)		, , , , , , , , , , , , , , , , , , ,				 			\vdash
c-i Clearing Members			ļ		.	ļ	L		ļ
c-ii Non Resident Indians	. *		ł .	!	1	1			



c-ill Overseas Bodies Corp.									
c-iv Trusts							,		
Sub-total (B)(2):-	0	. 0	0	0	0	0	0	0	0
Total Public Shareholding (B)=(B)(1)+ (B)(2)	0	o .	0	0	0	0	0 .	0	0
TOTAL (A)+(B)	0	15,350,000	15,350,000	100	0	15,350,000	15,350,000	100.00	0,00
C. Shares held by Custodian for GDRs & ADRs	0	0	0	0	0	0	0	0	0,00
Grand Total (A+B+C)	0	15,350,000	15,350,000	100	0	15,350,000	15,350,000	100.00	0.00

Shareholding of Promoters

5.9	TOTAL	15,350,000	100	0	15,350,000	100	- °	1 0
1	Zuari Agro Chemicals Limited	15,350,000	100	O	15.350,000	100	0	1
							shares	
		The first of the second	100000000000000000000000000000000000000	shares	90 (00 (00 (00 (00)	and the same	total	yea
			company	to total		company	red to	th
		No, of Shares	Shares of the	encumbered	No. of Shares	Shares of the	encumbe	dur
			% of total	Pledged /	50.55.00.00	% of total	Pledged /	9
Sr.No	Shareholder's Name			%of Shares	egis aditional rigidital	14 (8) (8) (8) (8) (8)	Shares	hol
6.11.		SHE SHARES	deciman Escar	00000000000	geneu-saciona	- 50 KB (B: 40)	%of	sh
	Indiana de la companya del la companya de la compan		Seat medicin					0
	parabrana dalla base da p					19 01 010 0110 01		cha
		Shareholding a	t the beginning	of the year	Share holdir	ng at the end of	the waar	9,
		Shareholding a	t the beginning	of the year	Share holdir	ng at the end of	the ye	ar

iii) Change in Promoters' Shareholding (please specify, if there is no change)

Archerte Ballet a Promi Call Land Ballet a Santa		Shareholding at the beginning of the year		Cumulative Shareholding during the year	
Sr.No	Particulars.	No. of shares	% of total shares of the company	No. of shares	% of total shares of the company
11	At the beginning of the year	15,350,000	100	15,350,000	100
	Date wise Increase / Decrease in Promoters Share holding during the year specifying the reasons for increase / decrease (e.g. allotment / transfer / bonus/ sweat equity etc	Nil	Nil	Nil	· Nil
	At the End of the year	15,350,000	100	15,350,000	100

iv) Shareholding Pattern of top ten Shareholders (other than Directors, Promoters and Holders of GDRs and ADRs):



3

N.A

v) Shareholding of Directors and Key Managerial Personnel:

N.A

V INDEBTEDNESS

indebtedness of the Company including interest outstanding/accrued but not due for payment:

Particulars Particulars	Secured Loans excluding deposits	Unsecured Loans	Deposits	Total Indebtedness
Indebtedness at the beginning of the				
i) Principal Amount	22,45,00,000	1,48,28,25,000	0	1,70,73,25,000
ii) Interest due but not paid	0	0		0
iii) Interest accrued but not due	0	-0	1	0
Total (I+II+III)	22,45,00,000	1,48,28,25,000	0	1,70,73,25,000
Change in Indebtedness during the				
* Addition	22,83,00,000	. 842,600,000	0	1,07,09,00,000
Principal	0	0	1	0
Interest	0	0	0	0
* Reduction	1,67,00,000	14,55,00,000	0	16,22,00,000
Principal	0	0	0	0
Interest	0	0	0	0
Net Change	21,16,00,000	69,71,00,000	0	90,87,00,000
Indebtedness at the end of the financial				
i) Principal Amount	43,61,00,000	2,17,99,25,000	0	2,61,60,25,000
ii) Interest due but not paid	0	0	0	0
iii) Interest accrued but not due	0	0	0	0
Total (I+II+III)	43,61,00,000	2,17,99,25,000	0	2,61,60,25,000

VI REMUNERATION TO DIRECTORS AND KEY MANAGERIAL PERSONNEL

A. Remuneration to Managing Director, Whole-time Directors and/or Manager:

Sr. No.	Particulars of Remuneration	Name of MD/WTD/Manager
1 1	Gross salary	Mr. Vivek Arya
	(a) Salary as per provisions contained in section 17(1) of the Income-tax Act, 1961	10,92,640
	(b) Value of perquisites ù/s 17(2) Income-tax Act, 1961	0



	(c) Profits in lieu of salary under section 17(3) Income-tax Act, 1961	0
2	Stock Option	0
3	Sweat Equity	0
4	Commission	0
	- as % of profit	0
	- others, specify	0
5	Others, please specify Contribution to Provident fund, Superannuation Fund and gratuity premium under group gratuity policy	0
	Total (A)	10,92,640
)	Ceiling as per the Act	Maximum yearly remuneration that can be paid is not exceeding Rs. 30 lakhs

B. Remuneration to other Directors

				Amount In Rs.
Sr. No.	Particulars of Remuneration	Name of	Directors	100000000000000000000000000000000000000
1	1. Independent Directors	Mr. Bhaskar Chatterjee	Mr. L.M. Chandrasekar an	Total Amount
	Fee for attending board committee meetings Commission Others, please specify	Nil	NII	Nil
	Total (1)			
2	2. Other Non-Executive Directors	N.A		<u> </u>
	Fee for attending board committee meetings Commission Others, please specify	N.A	N.A	N.A
-	Total (2)	N.A	Nil	N:A
	Total (B) = (1 + 2)	N.A	N.A	N.A *
	Total Managerial Remuneration			10,92,640
	Overall Ceiling as per the Act			Maximum yearly remuneration that can be paid is not exceeding Rs. 30 lakhs

* Fees for attending the Meetings is given to only Independent Directors. The Independent Directors did not attend any Meeting after their appointment on 10th March, 2015.

C. REMUNERATION TO KEY MANAGERIAL PERSONNEL OTHER THAN MD/MANAGER/WTD: NIL*

*The Chief Financial Officer and the Company Secretary of the Company are on the pay rolls of the holding company, i.e. Zuari Agro Chemicals Limited and hence are not drawing any remuneration from the Company.



5

VII. PENALTIES/PUNISHMENT/COMPOUNDING OF OFFENCES:

There were no penalties / punishments / compounding of offences for breach of any section of the Companies Act, against the Company or its Directors or other officers in default, if any during the year,

For and on behalf of the Board ZUARI FERTILISERS AND CHEMICALS LIMITED

Date: 7th May, 2015 Place: Gurgaon N. Suresh Krishnan Director DIN: 00021965

Naveen Hapoor Director DIN: 01680157



FORM NO. AOC-2

(Pursuant to clause (h) of sub-section (3) of section 134 of the Act and Rules 8(2) of the Companies (Accounts) Rules, 2014)

Form for disclosure of particulars of contracts/arrangements entered into by the company with related parties referred to in sub-section (1) of section 188 of the Companies Act, 2013 including certain arm's length transactions under third proviso thereto.

 ${f I}$ Details of contracts or arrangement or transactions not at arm's length basis :

There were no contracts/ arrangements/transactions entered into by the Company with related parties referred to in sub-section (1) of section 188 of Companies Act, 2013 which are not at arm's length basis during the year ended 31st March, 2015.

II Details of Material contracts or arrangement or transactions at arm's length basis:

The following transaction were entered by the Company with related parties during the year ended 31st March, 2015.

Name(s) of the related party and nature of relationship	Nature of contracts/arrangement s/ transactions	contracte/	Sallent terms of the contracts or arrangements or transactions including the	Date(s) of approval by the Board	Amount paid as advance, if any
(a)	(b)	(c)	(d)	(e)	(€)
Zuari Agro Chemicals Limited, Holding Company	Sale of goods or materials	N.A	Sale of Fertilisers of value of Rs.242.29 Lacs to Zuari Agro Chemicals Limited	7th May, 2015	Nil
Zuari Agro Chemicals Limited, Holding Company	Service Expenses paid	N.A	Services/facilities availed from Zuari Agro Chemicals Limited of value of Rs. Rs.124.57 Lacs	3rd November, 2014; 5th February, 2015; 7th May, 2015	Nil

For and on behalf of the Board
ZUARI FERTILISERS AND CHEMICALS LIMITED

Date: 7th May, 2015 Place: 'Gurgaon N. Suresh Krishnan

Director DIN: 00021965 Naveen Kapoor

Director DIN: 01680157

Note: The threshold for materiality has been decided by the Board in accordance with the provisions of Section 188 read with Rule 15 (3) of the Companies (Meetings of Board and its Powers) Rules, 2014.





V. SANKAR AIYAR & CO. CHARTERED ACCOUNTANTS

Satyam Cinema Complex, Ranjit Nagar Community Centre, New Delhi - 110 008 Flat No.

202, 203 Tel. (011) 25702691, 25704639, 43702919

Tel. (011) 25705233, 25705232

E-mail: newdelhi@vsa.co.in

INDEPENDENT AUDITOR'S REPORT

& 301

To the Members of Zuari Fertilisers and Chemicals Limited

Report on the Financial Statements

We have audited the accompanying financial statements of Zuari Fertilisers and Chemicals Limited ("the Company"), which comprise the Balance Sheet as at 31st March, 2015, the Statement of Profit and Loss, the Cash Flow Statement for the year then ended, and a summary of the significant accounting policies and other explanatory information.

Management's Responsibility for the Financial Statements

The Company's Board of Directors is responsible for the matters stated in Section 134(5) of the Companies Act, 2013 ("the Act") with respect to the preparation of these financial statements that give a true and fair view of the financial position, financial performance and cash flows of the Company in accordance with the accounting principles generally accepted in India, including the Accounting Standards specified under Section 133 of the Act, read with Rule 7 of the Companies (Accounts) Rules, 2014. This responsibility also includes maintenance of adequate accounting records in accordance with the provisions of the Act for safeguarding the assets of the Company and for preventing and detecting frauds and other irregularities: selection and application of appropriate accounting policies; making judgments and estimates that are reasonable and prudent; and design, implementation and maintenance of adequate internal financial controls, that were operating effectively for ensuring the accuracy and completeness of the accounting records, relevant to the preparation and presentation of the financial statements that give a true and fair view and are free from material misstatement, whether due to fraud or error.

Auditor's Responsibility

Our responsibility is to express an opinion on these financial statements based on our audit,

We have taken into account the provisions of the Act, the accounting and auditing standards and matters which are required to be included in the audit report under the provisions of the Act and the Rules made thereunder.

We conducted our audit in accordance with the Standards on Auditing specified under Section 143(10) of the Act. Those Standards require that we comply with ethical requirements and plan and perform the audit to obtain reasonable assurance about whether the financial statements are free from material misstatement.

An audit involves performing procedures to obtain audit evidence about the amounts and the disclosures in the financial statements. The procedures selected depend on the auditor's judgment, including the assessment of the risks of material misstatement of the financial statements, whether due to fraud or error. In making those risk assessments, the auditor considers internal financial control relevant to the Company's preparation of the financial statements that give a true and fair view in order to design audit procedures that are appropriate in the circumstances, but not for the purpose of expressing an opinion on whether the Company has in place an adequate internal financial controls system over financial reporting and the operating effectiveness of such controls. An audit also includes evaluating the appropriateness of the accounting policies used and the reasonableness of the accounting estimates made by the Company's Directors, as well as evaluating the overall presentation of the financial statements.





We believe that the audit evidence we have obtained is sufficient and appropriate to provide a basis for our audit opinion on the financial statements.

Opinion

In our opinion and to the best of our information and knowledge and according to the explanations given to us, the aforesaid financial statements give the information required by the Act in the manner so required and give a true and fair view in conformity with the accounting principles generally accepted in India, of the state of affairs of the Company as at 31st March, 2015, and its loss and its cash flows for the year ended on that date.

Report on Other Legal and Regulatory Requirements

- 1. As required by Section 143(3) of the Act, we report that:
 - (a) We have sought and obtained all the information and explanations which to the best of our knowledge and belief were necessary for the purposes of our audit.
 - (b) In our opinion, proper books of account as required by law have been kept by the Company so far as it appears from our examination of those books.
 - (c) The Balance Sheet, the Statement of Profit and Loss, and the Cash Flow Statement dealt with by this Report are in agreement with the books of account.
 - (d) In our opinion, the aforesaid financial statements comply with the Accounting Standards specified under Section 133 of the Act, read with Rule 7 of the Companies (Accounts) Rules, 2014.
 - (e) On the basis of the written representations received from the directors as on 31st March, 2015 taken on record by the Board of Directors, none of the directors is disqualified as on 31st March, 2015 from being appointed as a director in terms of Section 164 (2) of the Act.
 - (f) With respect to the other matters to be included in the Auditor's Report in accordance with Rule 11 of the Companies (Audit and Auditors) Rules, 2014, in our opinion and to the best of our information and according to the explanations given to us:
 - i. There are no material pending litigations against the Company which could impact its financial position in its financial statements.
 - ii. The Company did not have any long-term contracts including derivative contracts and therefore the question of making provision for material losses in such contracts does not arise.
 - iii. There were no amounts, which were required to be transferred during the year to the Investor Education and Protection Fund by the Company.
- 2. As required by the Companies (Auditor's Report) Order, 2015 ("the Order") issued by the Central Government of India in terms of sub-section (11) of section 143 of the Act, and on the basis of such checks of the books and records of the Company as we considered appropriate and according to the information and explanations given to us, we give in the Annexure a statement on the matters specified in the paragraphs 3 and 4 of the said Order.


For V. Sankar Aiyar & Co. Chartered Accountants ICAI Firm Regn. No. 109208W

Place: New Delhi

Dated:

7 05 2015

V.-Rethinam (Partner) Membership No. 010412



My

Annexure referred to in the Independent Auditors' Report to the members of Zuari Fertilisers and Chemicals Limited on the accounts for the year ended 31st March, 2015.

- a) The Company has maintained proper records showing full particulars, including quantitative details and situation of fixed assets.
- b) The management has physically verified most of the fixed assets at the year end. Having regard to the size of the Company and nature of its assets the frequency of verification at the year end, in our opinion, is reasonable. According to the information and explanations given to us no material discrepancies were noticed on such verification.
- ii a) The management has conducted physical verification of inventory at the year end. Having regard to the size of the Company and nature of its operations the frequency of verification at the year end, in our opinion, is reasonable.
 - b) In our opinion and according to the information and explanations given to us, the procedures of physical verification of inventory followed by the management are reasonable and adequate in relation to the size of the Company and nature of its business.
 - c) In our opinion and according to the information and explanations given to us, the Company is maintaining proper records of inventory and no material discrepancies were noticed on physical verification.
- The Company has not granted any loans during the year, secured or unsecured, to companies, firms or other parties required to be covered in the register maintained under section 189 of the Act. Therefore, the provisions of clause 3(iii) (a) & (b) of the Order are not applicable.
- In our opinion and according to the information and explanations given to us, there are reasonably adequate internal control systems, commensurate with the size of the Company and the nature of its business, for purchase of inventory and fixed assets and sale of services. During the course of our audit, we have neither come across nor have been informed of any continuing failure to correct major weaknesses in the internal control system.
- V The Company has not accepted deposits during the year from the public within the provisions of section 73 of the Act and the Rules framed there under.
- vi The Central Government has not prescribed maintenance of cost records under sub-section (1) of section 148 (1) of the Act in respect of Company's activities.
- vii a) According to the information and explanations given to us and on the basis of examination of the records of the Company, the Company has been generally regular in depositing undisputed statutory dues including Provident Fund, Income-tax, Service tax, duty of customs, duty of excise, value added tax and any other statutory dues with the appropriate authorities. There were no arrears of undisputed statutory dues as at 31st March, 2015, which were outstanding for a period of more than six months from the date they became payable. We are informed that there is no liability towards sales tax, wealth tax, Employees' State Insurance and cess for the year under audit.
 - b) There are no disputed dues which have remained unpaid as on 31st March, 2015 on account of Income-tax, duty of customs, duty of excise, value added tax and Service tax.
 - c) According to the information and explanation given to us, the Company has no liability or requirement to transfer any amount to investor Education & Protection Fund in accordance with the relevant provisions of the Companies Act, 1956 (1 of 1956) and rules thereunder.
- vili The Company have incurred accumulated losses at the end of the year which is more than fifty percent of its net worth. The Company has incurred cash losses during the financial year covered by our audit and in the immediately preceding financial year.
- ix Based on information and explanation given to us by the management, the Company has not defaulted in repayment of dues to a bank.
- According to information and explanations given to us, the Company has not given any guarantee for loans taken by others from banks and financial institutions.



CHETTO CHETTO A CONTROL OF THE PARTY OF THE

Place: New Delhi

Dated:

- xi Based on information and explanation given to us by the management, term loans were applied for the purpose for which the loans were obtained.
- xii Based on the audit procedure performed and the representation obtained from the management, we report that no case of material fraud on or by the Company has been noticed or reported during the year under audit.

For V. Sankar Aiyar & Co. Chartered Accountants ICAI Firm Regn. No. 109208W

V: Rethinam

(Partner)

Membership No. 010412

NEW DELHI OFRN 109208W



Por

Zuari Fertilisers and Chemical Balance Sheet as at 31 March			
parance sueer as at 21 Midicil	Notes	(Amount is	• •
EQUITY AND LIABILITIES	Mores	31 March, 2015	31 March, 2014
Shareholders' funds			
Share capital	3		
Reserves and surplus	5 4	15,35,00,000	15,35,00,000
neserves and surplus	4	(36,25,97,258)	(12,45,48,088)
Non-current liabilities		-20,90,97,258	2,89,51,912
Long-term borrowings			
cong-tenn bonowings	5	2,17,23,25,000	41,78,00,000
Command Sabilities -		2,17,23,25,000	41,78,00,000
Current liabilities	_		
Short-term borrowings	7	17,12,00,000	-
Trade Payables	. 8	23,77,98,525	4,74,36,825
Other current liabilities	9	32,94,04,174	1,31,10,38,683
Short-term provisions	6	83,37,416	13,42,241
		74,67,40,115	1,35,98,17,749
То	tal	2,70,99,67,857	1,80,65,69,661
<u>ASSETS</u>		-	
•			
Fixed assets	•		
Tangible assets	10	7,53,96,926	7,53,29,077
Intangible assets	10	-0.00	3,189
Capital work-in-progress	10A	68,19,24,946	42,40,42,337
Non-current investments	11	1,01,21,73,450	95,50,81,239
Long-term loans and advances	12	46,41,96,939	10,96,77,281
		2,23,36,92,261	1,56,41,33,123
Current assets			w/00/ (1/00/125)
Inventories	12A	18,31,82,566	_
Trade Receivable	128	2,66,77,182	_
Cash and bank balances	13	5,35,25,245	61,05,966
Short-term loans and advances	12	20,93,87,598	- ,
Other current assets	14	35,03,005	23,63,30,572
	•	47,62,75,596	24,24,36,538
Tot	al	2,70,99,67,857	
Significant accounting policies	 1	2,10,13,01,	1,80,65,69,661

As per our report of even date

Other notes forming part of the financial stat

NEW DELHI FRN 109203W

For V.Sankar Aiyar & Co. Chartered Accountants FRN 109208 W

V. Rethinam Partner

M No.10412 Place: New Delhi

Date: 07.05.2015

For and on behalf of the Board

(Suresh Krishnan)

Director DIN: 00021965

Bijay Kumar Biswal Chief Financial Officer

Place: Gurgaon Date: 07.05.2015



(Naveen (apoor) Director

DIN: 01680151

Swati R. Hegde Company Secretary

for



Zuari Fertilisers and Chemicals Limited Statement of Profit and Loss for the year ended 31 March, 2015

(Amount in Rupees)

	Notes	31 March, 2015		31 March, 2014
Income				
Revenue from operations				
Engineering Consultancy		•	1,05,16,895	
Less: Service Tax thereon			11,56,895	93,60,000
Other income	15	6,25,63,588		5,94,74,847
Total Revenue		6,25,63,588		6,88,34,847
Expenses	•			
Employee benefits expense	16	3,35,71,262		2,52,92,305
Other expenses	17	8,09,73,399		1,43,44,758
Total	•	11,45,44,661		3,96,37,063
Earnings before interest, tax, depreciation		-5,19,81,073		2,91,97,784
and amortization (EBITDA)		• • • • • • • • • • • • • • • • • • •		
Depreciation and amortization expense	18	2,32,988		1,97,008
Finance costs	19	18,58,35,109	•	10,48,98,917
Profit/(loss) for the year before tax		(23,80,49,170)		(7,58,98,141)
Tax expense				
Current tax		•	•	· <u>-</u>
Deferred tax	•	-		-
Total tax expense				-
Profit/(Loss) for the year after tax carried to		(23,80,49,170)		(7,58,98,141)
Earnings per equity share (nominal value of share				
Rs.10/- (31 March, 2014 - Rs.10/-) Basic & diluted		(15.51)		(14.12)
Significant accounting policies	1			
Other notes forming part of the financial stat	2	•	-	
As per our report of even date				

For V.Sankar Aiyar & Co. **Chartered Accountants**

FRN 109208 W

V. Rethinam **Partner**

Date: 07,05,2015

M No.10412 Place: New Deihi For and on behalf of the Board

(Suresh Krishnan)

Director

DIN: 00021965

Chief Financial Officer

Place: Gurgaon Date: 07.05.2015 (Naveen Kepoor) Director

DIN: 01680157

Swati R. Hegde Company Secretary





Zuari Fertilisers and Chemicals Limited Cash Flow Statement for the year ended 31 March, 2015

		(Amount	in Rs.)
	Particulars	31 March, 2015	31 March, 2014
A.	CASH FLOW FROM OPERATING ACTIVITIES:	•	•
	Net Profit/(Loss) before tax & exceptional items	(23,80,49,170)	(7,58,98,141)
	Adjustment for:	(40,00,40,210)	(7,30,30,141)
	Interest income	(3,60,12,600)	(3,59,99,997)
	Dividend Income	(2,33,66,144)	(2,33,66,144)
	Interest Expense	18,58,35,109	10,48,98,917
	Depreciation	2,32,988	1,97,008
	Operating Profit/(Loss) before working Capital Changes	(11,13,59,817)	(3,01,68,357)
	Adjustment for changes in :		
	Increase/ (Decrease) in short Term Provisions	69,95,175	4.02.042
	Increase/ (Decrease) in Trade payables	19,03,61,700	4,93,043
	Increase/ (Decrease) in Other Current Liabilities	3,53,90,491	52,97,697
	(Increase)/ Decrease In Long Term Loans and Advances	(35,90,65,786)	1,60,82,391
	(Increase)/ Decrease In Trade Receivables		3,42,01,603
	(Increase)/ Decrease in Inventory	(2,66,77,182)	-
	(Increase)/ Decrease in Short Terms Loans and Advances	(18,31,82,566)	(0.50.00.00.00
	(Increase)/ Decrease in Other Current Assets	2,69,42,974	(3,65,78,658)
	(And and an other building hades	(35,03,005)	30,57,534
	Direct taxes paid or adjustable (net of refund)	45,46,128	
	Net cash from operating activities	(41,95,51,888)	(76,14,747)
₿.	CASH FLOW FROM INVESTING ACTIVITIES:		
	Purchase of Fixed Assets (including in-tangible assets)	(2,97,648)	(4.52.52.450)
	Capital work in Progress	(25,78,82,609)	(4,52,67,102)
	Purchase of Non Current Investments	(5,70,92,211)	(33,46,39,807)
	Interest income	3,60,12,600	(95,50,81,239)
	Dividend Income	2,33,66,144	3,59,99,997 2,33,66,144
	Net cash used in Investing activities	(25,58,93,724)	(1,27,56,22,007)
		(23,35,33,724)	(1,27,36,22,007)
C.	CASH FLOW FROM FINANCING ACTIVITIES:		
	Proceeds /(Repayment) of Long-term Borrowings	2,01,45,25,000	1,44,05,00,000
	Proceeds /(Repayment) of Long-term Borrowings	(1,27,70,25,000)	-, -, -, -
	Proceeds /(Repayment) of Short Term Borrowings	17,12,00,000	(20,00,00,000)
	Proceeds from Issue of Equity Shares		15,30,00,000
	Interest expenses	(18,58,35,109)	(10,48,98,917)
	Net cash used in financing activities	72,28,64,891	1,28,87,01,083
	Net Changes in Cash and Cash equivalents during the year	4,74,19,279	54,64,329
	Cash and Cash equivalents at the beginning of the year	61,05,966	6,41,637
	Cash and Cash equivalents at the end of the year	5,35,25,245	61,05,966
	Net Increase/(Decrease)	4,74,19,279	54,64,329

Cash and cash equivalents for the purposes of cash flow statement comprise cash at bank and short term investments with an original maturity of three months or less.

Cash at bank includes balance in escrow account of Rs.4,05,00,000 not available for free use.

As per our report of even date For V.Sankar Alyar & Co. Chartered Accountants FRN 109208 W

For and on behalf of the Board

(Suresh Krishnan) Director

DIN: 00021965

(V. Rethinam) Partner M No.10412

Place: New Delhi

Place: New Delhi Date: 07.05.2015 Bijay Kumar Biswal Chief Financial Officer

Place: Gurgaon Date: 07.05.2015



Swati R. Hegde Company Secretary

(Naveen Kapoor) Director

DIN: 01680157



133

ZUARI FERTILISERS AND CHEMICALS LIMITED NOTES TO FINANCIAL STATEMENTS FOR THE YEAR ENDED MARCH 31, 2015

1. Significant accounting policies

a. Measurement of EBITDA

As permitted by the *Guidance Note*, the Company has chosen to present earnings before interest, tax, depreciation and amortization (EBITDA) as a separate line item on the face of the statement of profit and loss. The Company measures EBITDA on the basis of profit/ (loss) from continuing operations. In its measurement, the Company does not include depreciation and amortization expense, finance costs and tax expense.

b. Basis of preparation

The financial statements of the Company have been prepared in accordance with generally accepted accounting principles in India (Indian GAAP). The company has prepared these financial statements to comply in all material respects with the Notified Accounting Standards by Companies (Accounts) Rules, 2014 and the relevant provisions of the Companies Act, 2013 (to the extent notified). The financial statements have been prepared on a going concern basis and under the historical cost convention.

c. Use of estimates

The preparation of financial statements in conformity with Indian GAAP requires the management to make judgments, estimates and assumptions that affect the reported amounts of revenues, expenses, assets and liabilities and the disclosure of contingent liabilities, at the end of the reporting period. Although these estimates are based on the management's best knowledge of current events and actions, uncertainty about these assumptions and estimates could result in the outcomes requiring a material adjustment to the carrying amounts of assets or liabilities in future periods.

d. Tangible fixed assets

The Fixed assets of the company are stated at historical cost less accumulated depreciation. The cost comprises purchase price, borrowing costs if capitalization criteria are met and directly attributable cost of bringing the asset to its working condition for the intended use. Any trade discounts and rebates are deducted in arriving at the purchase price.

e. Depreciation on tangible fixed assets

- Assets are stated at cost of acquisition less accumulated depreciation. All significant costs incidental to the acquisition of assets are capitalized.
- ii) The company has revised its policy of providing depreciation w.e.f. 01.04.2014 in line with the requirement of part C of schedule II of the Companies Act, 2013. The Company continues to follow straight line method of depreciation. In respect of additions to Fixed Assets, depreciation is calculated on pro-rata basis from the date on which Asset is put to use.







Phy

ZUARI FERTILISERS AND CHEMICALS LIMITED NOTES TO FINANCIAL STATEMENTS FOR THE YEAR ENDED MARCH 31, 2015

f. Intangible assets

Intangible assets acquired separately are measured on initial recognition at cost. They are amortized on useful economic life (three years) as advised in Part C of Schedule II to the Companies Act, 2013. All intangible assets are assessed for impairment whenever there is an indication that they may be impaired.

g. Revenue Recognition

Revenue from sale of goods, including concession in respect of SSP Fertilizers receivable from the Government of India under the New Pricing Scheme/Concession Scheme, is recognized when the significant risk and rewards of ownership of the goods have passed to the customers. The Company collects sales taxes and value added taxes (VAT) on behalf of the government and, therefore, these are not economic benefits flowing to the Company. Hence, they are excluded from revenue. Excise Duty deducted from turnover (gross) is the amount that is included in the amount of turnover (gross) and not the entire amount of liability assessed during the year.

Subsidy for Phosphatic and Potassic (P&K) fertilisers are recognized as per rates notified by the Government of India in accordance with Nutrient Based Subsidy Policy from time to time.

Insurance claims and receivable on account of interest from dealers on delayed payment are accounted for to the extent the Company is reasonably certain of their ultimate collection.

Other interest income is recognised on a time proportion basis taking into account the amount outstanding and the rate applicable.

Dividend is recognized when the shareholders' right to receive payment is established by the balance sheet date.

h. Inventories

Raw materials, components, stores and spares are valued at lower of cost and net realizable value. However, materials and other items held for use in the production of inventories are not written down below cost if the finished products in which they will be incorporated are expected to be sold at or above cost. Cost of raw materials, components and stores and spares is determined on a weighted average basis.

Work-in-progress and finished goods are valued at lower of cost and net realizable value. Cost includes direct materials and labour and a proportion of manufacturing overheads based on normal operating capacity. Cost of finished goods includes excise duty and is determined on a weighted average basis.

Net realizable value is the estimated selling price in the ordinary course of business, less estimated costs of completion and estimated costs necessary to make the sale.









13 64

ZUARI FERTILISERS AND CHEMICALS LIMITED NOTES TO FINANCIAL STATEMENTS FOR THE YEAR ENDED MARCH 31, 2015

i. Foreign currency translation

Foreign currency transactions are recorded in the reporting currency, by applying to the foreign currency amount the exchange rate between the reporting currency and the foreign currency at the date of the transaction. The exchange differences are recognized as income or as expenses in the period in which they arise.

j. Retirement and other employee benefits

Retirement benefit in the form of provident fund is a defined contribution scheme. The contributions to the provident fund are charged to the statement of profit and loss for the year when the contributions are due. The company has no obligation, other than the contribution payable to the provident fund.

In respect of gratuity, earned leaves & sick leaves, a separate actuarial valuation is carried out. Actuarial gains and losses are recognized net of incurred during the period in which they occurred in the statement of profit and loss.

k. Earnings per share

Basic earnings per share are calculated by dividing the net profit or loss for the period attributable to equity shareholders (after deducting attributable taxes) by the weighted average number of equity shares outstanding during the year. For the purpose of calculating diluted earnings per share, the net profit or loss for the period attributable to equity shareholders and the weighted average number of shares outstanding during the period are adjusted for the effects of all dilutive potential equity shares.

I. Provisions & Contingent Liablities

A provision is recognized when the company has a present obligation as a result of past event, it is probable that an outflow of resources embodying economic benefits will be required to settle the obligation and a reliable estimate can be made of the amount of the obligation. Contingent liability are not recognized but disclosed in the note.

2. Other Notes forming part of accounts

2.1 Corporate Information

Zuari Fertilisers and Chemcials Limited (the Company) is a public company domiciled in India and incorporated under the provisions of the Companies Act, 1956. It was incorporated on 11th August 2009.

2.2 Related party disclosures as per Accounting Standard 18

a) Holding Company

: Zuari Agro Chemicals Limited

b) Fellow Subsidiary

: Zuari Seeds Limited

Transactions with the above parties and closing balances as at March 31, 2015 are as per "Annexure -A"







ZUARI FERTILISERS AND CHEMICALS LIMITED NOTES TO FINANCIAL STATEMENTS FOR THE YEAR ENDED MARCH 31, 2015

2.3 Transactions in foreign currency

Nature of Transactions	Amount in Rs.				
	2014-15	2013-14			
Subscription Expense	88,447	3,85,366			
Travelling Expense	3,72,319	10,25,103			
Total	4,60,766	14,10,469			

2.4 Value of imports on CIF basis during the financial year are in respect of

Particulars	2014-15	2013-14
Raw Materials (Rock phosphate)	13,28,41,819	Nil

2.5 Imported and indigenous raw materials and components consumed during the financial year

·				
Particulars	%	2014-15	%	2013-14
Raw Materials				
Imported	78.26%	11,75,02,604	-	Nil
Indigenous	21.74%	3,26,35,064	-	Nil
Components				
Indigenous	100%	11,18,307	-	Nil

2.6 Basic and diluted earnings per share as per Accounting Standard – 20 (Amt. in Rs.)

S.No.	Particulars	31.03.2015 (23,80,49,170)	31.03.2014 (7,58,98,141)
a)	Profit / (Loss) for the year	(,,,-,-,-,	(7,00,00,141)
b)	Weighted average number of equity shares	153,50,000	153,50,000
c)	Face value of per share	1.0	10
d)	Basic and diluted earnings per share	(15.51)	(14.12)

2.7 Unhedged foreign currency exposures as at the Balance Sheet date

The details of foreign currency exposures that have not been hedged by a derivative instrument or otherwise are as follows:

Particulars	As at March	1 31, 2015	As at March 31, 2014		
and the same of th	In foreign Currency	In Rupees	In foreign Currency	In Rupees	
Trade Payables	US\$ 25,36,503	15,84,29,925	Nil	Nil	
Advances Recoverable	US\$54,05,615	33,76,34,683	Nil	Nil	
		1			







170

ZUARI FERTILISERS AND CHEMICALS LIMITED NOTES TO FINANCIAL STATEMENTS FOR THE YEAR ENDED MARCH 31, 2015

2.8 The net worth of the Company is fully eroded as the accumulated loss of the Company as at the reporting date stands at Rs.36,25,97,258 as against the shareholder's fund of Rs.15,35,00,000. The Company has also incurred a net loss of Rs. 23,80,49,170 during the year. Further, based on the future profitability projections and financial support from the holding company, the management does not foresee any uncertainty relating to future outcome in terms of the negative networth turning positive. Considering the above, these financial statements have been drawn up on going concern assumption, which is appropriate in the opinion of the management.

2.9 Employee benefits (AS-15 Revised)

The Company has obtained valuation report from Actuary. The following data is given from report of the Actuary.

(i) Economic Assumptions:

Particulars	2014-15	2013-14
Discount Rate	8%	8%
Future salary increase	9%	6%

(ii) Changes in the present value of the defined benefit obligation: (Amt. in Rs.)

	(11)	Earned Leave Gratuity Sick leave					
		Earned Leav	Earned Leave		Gratuity		
		31-03-2014	31-03-2015	31-03-2014	31-03-2015	31-03-2014	31-03-2015
a)	Present value of obligation as at the beginning of the period	3,94,214	6,16,498	3,33,203	5,05,850		2,19,893
b)	Acquisition adjustment	·			**		
c)	Interest cost	31,537	55,485	26,656	45,527		17,591
d)	Past service cost						
e)	Current service cost	2,95,231	15,31,980	2,39,918	9,97,836		4,15,259
f)	Curtailment cost/(Credit)				,,,,,,,,		
g)	Settlement cost/(Credit)						
h)	Benefits paid	(36916)	(95590)				
i)	Actuarial (gain)/loss on obligation	(67568)	22,05,662	(93927)	10,98,230		7,23,195
j)	Present value of obligation as at the end of period	6,16,498	43,14,035	5,05,850	26,47,443		13,75,938









ZUARI FERTILISERS AND CHEMICALS LIMITED NOTES TO FINANCIAL STATEMENTS FOR THE YEAR ENDED MARCH 31, 2015

(iii) Expenses recognized in statement of profit and loss account:

(Amt. in Rs.)

		Earned Leave		Gratuity		Sick leave	
		31-03-2014	31-03-2015	31-03-2014	31-03-2015	31-03-2014	31-03-2015
a)	Current service cost	2,95,231	15,31,980	2,39,918	9,97,836		4,15,259
b)	Past service cost						
c)	Interest cost	31,537	55,485	26,656	45,527		17,591
d)	Expected return on plan assets			~~			
e)	Curtailment cost / (Credit)	47.4					
f)	Settlement cost / (credit)		·	-			
g)	Net actuarial (gain) / loss recognized in the period	(67568)	22,05,662	(93927)	10,98,230		7,23,195
h)	Expenses recognized in the statement of profit & losses	2,59,200	37,93,127	1,72,647	21,41,593		11,56,045

(iii) Details of Defined Contribution Plan in respect of the Group: (Amt. in Rs.)

	2014-15	2013-14
Contribution to Provident Fund	18,76,395	9,06,345
Contribution to Superannuation Fund	Nil	Nil
Contribution to Contributory pension fund	1,69,363	95,200
Total	20,45,758	10,01,545

2.10 Payment to Auditors as during the financial year

Particulars	2014-15	2013-14
Audit Fees	2,00,000	1,25,000
Tax Audit Fees	30,000	Nil
Certification	50,000	Nil
Total (refer note 17)	2,80,000	1,25,000
Certification — towards Independent Audit Report related to MCFL acquisition	2,00,000	Nil
Grand Total	4,80,000	1,25,000

2.11 Previous year figures have been re-grouped wherever necessary to correspond to current year figures.







Dr.

Zuari Fertilisers and Chemicals Limited				
Notes to financial statements for the year ended 31 March, 2015		(Amount	in Rupees)	
3. Share Capital	•	31 March, 2015	31 March, 2014	
Authorised: 2,00,00,000 Equity Shares of Rs. 10/- each		20,00,00,000	20,00,00,000	
2,00,00,000 Preference Shares of Rs. 10/- each		20,00,00,000 40,00,00,000	20,00,00,000 40,00,00,000	•
issued 1,53,50,000 Equity Shares of Rs.10/- each, fully paid-up		15,35,00,000	15,35,00,000	
Subscribed and Paid-up				
1,53,50,000 Equity Shares of Rs.10/- each, fully paid-up	Total	15,35,00,000 15,35,00,000	15,35,00,000 15,35,00,000	
a) Reconcilation of Shares Outstanding at the beginning and end of the reportin	-			
Equity Shares	31 March In Numbers	, 2015 Rupees	31 Mar in Numbers	ch, 2014 Rupees
At the beginning of the year Issued during the year	1.53.50.000	15.35,00,000	50,000	5.00.000
Outstanding at the end of the year	1,53.50,000	15.35.00.000	1,53,00,000 1,53,50,000	15.30,00,000 15.35,00,000
 b) Terms/Rights attached to equity Shares The Company have only one class of equity shares having a par value of Rs.10/- Shentitled to one vote per share. c) Details of Share holders holding more than 5% of shares in the Company 	are. Each share holder of o	equity shares is		. (
Name of Shareholder	31 March	, 2015	31 Mar	ch, 2014
	No. of Shares held	% Holding in Class	No. of Shares held	% Holding in Class
Zuari Agro Chemicals Ltd. (the Holding Company)	1,53,50,000	100	1.53.50.000	100
4. Reserves and Surplus			31 March, 2015	31 March, 2014
Surplus / (deficit) in the statement of Profit and Loss Balance as per Last Financial Statements Net Profit/(Net Loss) for the current year			(12,45,48,088) (23,80,49,170)	(4,86,49,947) (7,58,98,141)
•		Total	(36,25,97,258)	(12,45,48,088)
5. Long-Term Borrowings	Non-current 31 March, 2015	portion 31 March, 2014	Current n 31 March, 2015	naturities 31 March, 2014
Unsecured Inter Corporate Deposit from Zuari Agro Chemicals Ltd. (the Holding Company)	1,95,74,25,000	22,25,00,000	22,25,00,000	1,26,03,25,000
Secured Term Loan - Corporation Bank (By on with the most ways of lead of Mahad & by not be continued of	21,49,00,000	19,53,00,000	5,00,00,000	2,92,00,000
(By equitable mortgage of land at Mahad & hypothecation of	•			

Terms: Inter Corporate Deposits
Interest - Rs.20.00 Crores, 96.36 Crores, 87.7325 Crores, 2.25 Crores, & Rs.11.65 Crores @ 12.25%, 9.25%, 11.25%, 12.00% & 14.% p.a. respectively
Maturity - 18 & 26 months current & non current respectively

Total

Term Loan - Rs. 30.00 Crores (Sanctioned) Interest @ 12% per annum

plant, machinery and other movable assets)

Maturity - Repayable in 24 quarterly instatlements commencing from December, 2014





41,78,00,000





	ch, 2015			t in Rupees)	
6. Provisions		Non - C			rrent
Provision for employee benefits		31 March, 2015	31 March, 2014	31 March, 2015	31 March, 20
- Gratuity		•	-	26,47,443	5,05,
- Leave benefits - Sick Leaves		-	-	43,14,035	5,05, 6,16,
- Sick beaves			•	13,75,938	2,19,
Tota	al -				
7.0	=	7, 11, mm	-	83,37,416	13,42,
7. Short-Term Borrowings Secured Cash Credit - Canara Bank (Against			31 March, 2015		31 March, 20:
cash Credit - Canara Bank (Against hypothecation of inventories and book debts)			17,12,00,000		
		Total	17,12,00,000	÷	
C. Trade Bayetta			21/12/07/00		
8. Trade Payable			31 March, 2015		31 March, 20
Trade payable			23,77,98,525		4,74,36,
9. Other Current Liabilities			23,77,98,525	•	4,74,36,
(a) Current maturities of long term borrowings		•			
(b) Other Liabilities			27,25,00,000		1,28,95,25,0
Interest accrued and due on borrowings		•	. • • •		1,44,97,6
Statutory Dues Penalty Payable to Competition Commission of India	•		2,69,04,174		70,15,9
			3,00,00,000		-,,-
		Total	32,94,04,174	-	1 71 40 00 4
0. Fixed Assets			77.72.74	. =	1,31,10,38,6
ee Annexure					
OA. Capital work in progress (At Cost)					
la del cultura		•			
articulars			31 March, 2015		31 March, 201
ivil Construction	•		سم سو		
ngineering, Procurement & Construction Management (EPCM)			25,45,41,646 5,40,49,093		13,42,43,2
lant & Machinery and supplies			23,12,59,066		2,16,41,1
re - operative Expenses			72177103,000		15,03,61,3
Consultancy Consultancy Engineering		2,53,64,531		5,75,74,023	
Travelling & conveyance		1,47,87,365	• .	34,13,038	
Communications		52,90,620		67,70,068	
Interest	•	1,67,301		1,18,712	
Trial run loss		8,38,02,562		4,47,45,672	
Insurance		2,65,545		•	
Rates & Taxes		35,90,852		10,95,293	
Rent		33,69,193		17,87,516	
Others		4,86,800 49,50,372	14,20,75,141	10,80,277	
	· 	45/50/572	14,20,73,141	12,11,990	11,77,96,58
•		Total	68,19,24,946		42,40,42,33
B. Trial Run Expenditure					
w Material Consumed:					
rchases and expenses thereon	18,06,17,754				
ss: Closing Stock	3,02,12,423	15,04,05,331	•	-	
ores & Consummables Consumed:					
rchased	86,38,215			•	
ss: Clasing Stock		EA AC E17			
oour Charges —	21,91,698	64,46,517			
ctricity & Water		1,18,24,079		•	
ansportation Charges - Outbound	•	1,32,25,587			•
her Expenses	•	43,53,600	7	•	
of Finished Materials Sold		24,59,624			
or or i minusco vilatoriara 2010			18,87,14,738		•
s:		2 42 40 040			
		2,42,29,920		-	
es - GSSP	•	_			
es - GSSP osidy		1,34,40,828	•	-	
es - GSSP bsidy Ising Stock - Semi Finished		9,37,40,212		•	
es - GSSP osidy sing Stock - Semi Finished - Finished	·		18,84,49,193	HEMIC	
ies - GSSP bsidy osing Stock - Semi Finished - Finished	ALTERNA SERVICE	9,37,40,212	18,84,49,193 -2,65,545	CHEMIC	
ies - GSSP bsidy osing Stock - Semi Finished - Finished		9,37,40,212		CHEMIC	
es - GSSP psidy sing Stock - Semi Finished - Finished Efrial run loss (carried to capital work in progress)		9,37,40,212		CHEMIC	SS TD
isk: Iles - GSSP Ibsidy osing Stock - Semi Finished - Finished ot Frial run loss (carried to capital work in progress) EVV DELHI		9,37,40,212		OCHEMIC OCHEMIC	SS-TD

Zuari Fertilisers and Chemicals Limited Notes to financial statements for the year ended 31 March, 2015

adjustment on completion of the offer period.

(Amount in Rupees)

Motor

The Company has been setting up a plant for manufacture of granulated single super phosphate (GSSP) with a capacity of 600 MTPD at Mahad, Maharashtra. On completion of the construction, trial run was started on 21st August, 2014. Due to serious technical and related issues, the plant could not achieve reasonable level of production. The Company had to carry out significant modifications to the plant and machinery over a period extending upto March'15. In the opinion of the management, without such extended modifications, the plant could not be considered as ready for commencement of commercial production. It is expected that plant would run near to or its rated capacity from the month of May'15. In the circumstance, the project has not been capitalized in the books of accounts and instead carried forward as capital work in progress. The trial run expenses and Income has been shown in Note 10A.

11. Non-Current Investments	31 March, 2015	31 March, 2014
Non Trade - at cost Equity instruments - Quoted		·
1,95,14,211 Equity shares of Rs.10/- each, fully paid up of Mangalore Chemicals and Fertilisers Limited (previous year 1,94,71,787)* see note below	1,01,21,73,450	95,50,81,239
Total	1,01,21,73,450	95,50,81,239
*Market value of guoted investments	1,72,50,56,252	1,20,91,97,973

Keeping the strategic nature of investment held by the Company as on 31st March, 2014 (1,94,71,787 equity shares representing 16.42% of the equity share capital), the Company in agreement with UB Group, launched a competing open offer in May, 2014 as per SEBI (Substantial Acquisition of Shares and Takeover) Regulations. Under this open offer, which was completed in November, 2014, the Company acquired 42,424 equity shares only. In order to increase and consolidate its shareholding, the Company launched another open offer in December, 2014. The tendering period for this open offer commenced on 21stApril, 2015 and will get completed by 20thMay, 15 Under the regulations, the company is necessarily required to incur expenses in the nature of fee to SEBI, fee to Competition Commission of India, fee to Merchant bankers, mandatory advertisement etc. which are not left to the discretion of the acquirer. Hence, the expenditure aggregating to Rupees 5,35,75,261 relating to the first open offer has been treated as cost of investment.

The expenses on the second open offer amounting to Rupees 3,97,76,048 is carried forward under loans and advances, pending

31 March, 2014 12. Loans and Advances 31 March, 2015 Non Current Non Current Current Current Unsecured, considered good 8,18,27,940 10,05,20,975 **Capital Advances** Security Deposit 4,74,790 25,000 1,26,700 50,000 Inter Corporate deposit - Mcdowells Holdings Limited 20,00,00,000 20,00,00,000 - Purpose: Financial Assistance to the body Corporate - Interest @ 18% p.a. - due on 30 June, 2015 Income tax deducted at source - recoverable or adjustable 44,83,478 90.29.606 93,62,598 3,62,80,572 Other advances recoverable in cash or in kind: Expenses on second open offer relating to acquisition of MCFL equity shares (See footnote under note 11) 3,97,76,048 Expenditure on proposed project at Ras-Al-Khaimah (pending adjustment) (See footnote) 33,76,34,683

Note

(i) The Company is planning to set up a phosphatic fertilizer plant in Ras-Al-Khaimah (RAK) in United Arab Emirates in collaboration with Ras Al-Khaimah Maritime City Free Zone Authority. Expenditure on consultancy and related expenditure amounting to Rs. 33,76,34,683/-have been shown under loans and advances, pending decision on issue of shares to the Company in the proposed Joint Venture project.

(ii) Particulars of loans and investments required under section 186 (4) of the Companies Act, 2013 - see note 11 & 12 above.

Total





46,41,96,939

20,93,87,598

10,96,77,281

23,63,30,572



, d e	Zuari Fertilisers and Chemicals Limited				•		
	Notes to financial statements for the year ended 31 March, 2015		(Amount in Rupees)				
	12A. Inventories (valued at lower of cost or net realizable value)			• •			
	Closing Stock		31 March, 2015		31 March, 2014		
	- Raw Materials		3,02,12,423				
	- Stock in Process		9,37,40,212				
•	- Finished Stock		5,70,38,233	•	_		
	- Stores & Consummables		21,91,698				
			18,31,82,566				
	12B. Trade Receivable						
	(Unsecured - Considered Good)						
	- Outstanding for a period exceeding 6 months from the due date		_				
	- Others		1,32,36,354	_			
	- Subsidy claim on sale of GSSP		1,34,40,828	_			
			-,,,0	•			
			2,66,77,182				
			-100,77,72				
	•						
	13. Cash and cash equivalents	31 Marc	h 2015	24.5			
	,	Non-Current	Current		ch, 2014		
		Non-current	Corrent	Non-Current	Current		
	Balances with banks						
	- In Current Accounts*						
	- In deposit accounts with original maturity less than 3	*	5,33,50,245	•	61,05,966		
	months (under lien)			+			
	transfer de transfer transfer	-	1,75,000	•	•		
١,	\ Total						
		-	5,35,25,245		61,05,966		
Same.	* Current Account includes Rs.4,05,00,000 in escrow a/c not available for free use.						
	14 Okhar Cumant Assats						
	14. Other Current Assets						
			31 March, 2015	31 March, 2014			
	Interest accrued and due on Inter Corporate Deposit		27,54,931	-			
	Insurance Receivable		7,48,074				
		Total	35,03,005	-			
	·						









Zuari Fertilisers and Chemicals Limited Notes to financial statements for the year ended 31 March, 2015

Notes to infalcial statements for the year ended 31 March, 2013		(Amount i	n Rupees)
		31 March, 2015	31 March, 2014
15. Other Income		•	
Excess provision written back		61,071	26,918
Dividend income		2,33,66,144	2,33,66,144
Foreign Exchange gain		19,11,813	·
Miscellneous income		5,46,109	-
Scrap sale		11,517	-
Notice Period recovery		2,02,142	81,788
Interest on Income tax refund		4,52,192	
Interest income		3,60,12,600	3,59,99,997
	Total	6,25,63,588	5,94,74,847
16. Employee Benefits expense			
Salaries, wages and bonus		3,02,20,482	2,34,47,335
Contribution to provident and other fund		10,86,914	9,51,173
Gratuity		21,41,593	1,72,647
Staff welfare		1,22,273	7,21,150
	Total	3,35,71,262	2,52,92,305
17. Other Expenses	=		
Project Expenses written off (shelved Projects)		2,83,13,432	26,76,284
Rent		13,95,393	
ROC filing fees		34,993	2,067
Legal and Professional charges		1,55,64,888	71,70,905
Travelling & Conveyance		16,47,334	9,29,756
Payment to Auditors (refer note 2.12)		2,80,000	1,25,000
Printing & Stationery		36,949	54,622
Miscellaneous expenses		19,46,129	2,11,124
Fees & Stamp Duty on increase of Authorised Share Capital		17,54,281	31,75,000
Penalty to Compettion Commission of India		3,00,00,000	•
	Total_	8,09,73,399	1,43,44,758
18. Depreciation and amortization expense			
Depreciation of tangible assets	•	2,29,799	1,93,008
Amortisation of Intangible assets		3,189	4,000
·			
·	Total	2,32,988	1,97,008
19. Finance Costs Interest on loans (ICDs)		18,58,35,109	10,48,98,917
interest on loans (1693)		TOPOCOUTE :	10,00,00,017
	Total	18,58,35,109	10,48,98,917

For V.Sankar Aiyar & Co. Chartered Accountants FRN 109208 W For and on behalf of the Board

(Suresh Krishnan)

Director

DIN: 00021965

. . .

Bijay Kumar Biswal Chief Financial Officer

Place: Gurgaon Date: 07.05.2015 (Naveen Kapoor)

Director

DIN: 01680157

Swati R. Hegde Company Secretary

V. Rethinam
Partner
M No.10412
Place: New Delhi
Date: 07.05.2015

NEW DELHI FRN 109203V1





Zuari Fertilisers and Chemicals Limited Notes to financial statements for the year ended 31 March, 2015

10. Fixed Assets

10. Fixed Assets							(Amount in Rs.)	
Particulars :			Tangible				Intangible	
-	Computers	Office Equipments	Furniture & Fixtures	Land Leasehold	Land Freehold	Total	Computer Software	Grand Total
Cost	1							Grand Fotor
As at 01.04.2014	5,54,720	85,615	54,858	3,87,84,237	3,62,28,730	7,57,08,160	12,000	7,57,20,160
Additions Disposals	1,80,925	73,810	1,800	41,113	-	2,97,648	-	2,97,648
As at 31.03.2015	7,35,645	1,59,425	56,658	3,88,25,350	3,62,28,730	7,60,05,808	12,000	7,60,17,808
Depreciation								
Upto 31.03.2014	3,19,270	55,779	4,034	- :	~	3,79,083	8,811	3,87,894
Charge for the year	1,95,604	28,269	5,926	· -	-	2,29,799	3,189	2,32,988
Written back			-	-	-			
As at 31.03.2015	5,14,874	84,048	9,960	٦	-	6,08,882	12,000	6,20,882
Net Block								
As at 31.03.2015	2,20,771	75,377	46,698	3,88,25,350	3,62,28,730	7,53,96,926	-0.00	7,53,96,926
As at 31.03.2014	2,35,450	29,836	50,824	3,87,84,237	3,62,28,730	7,53,29,077	3,189	7,53,32,266





ldr-



Annexure

Related Party Transaction As Per Accounting Standard 18 For Zuari Fertilisers and Chemicals Limited

Amount in Rs.

Following transactions were carried out with related parties in the ordinary course of business for the Period ended 31st March 2015

	Transaction Details	20	14-15	2013-14		
SI. No		Holding Company	Fellow Subsidiaries	Holding Company	Fellow Subsidiaries	
1	Payment made on their behalf					
	-Zuari Agro Chemical Limited	69,435		71,045		
2	Payment made on our behalf					
	-Zuari Agro Chemicals Limited	1,50,18,162		1,26,57,574		
3	Receipt of Inter-corporate Deposits / Joans					
	-Zuari Agro Chemicals Limited	84,26,00,000		1,29,61,00,000		
4	Repayment of Inter-corporate Deposits / loans					
,	-Zuari Agro Chemical Limited	14,55,00,000		8,00,00,000		
5	Interest Expenses					
-resultation of the se	-Zuari Agro Chemical Limited	18,20,88,937		14,27,58,750		
6	Sale of Fertilisers					
	-Zuari Agro Chemical Umited	2,42,29,920.00		-		
7	Share Application Money Received					
	-Zuari Agro Chemicals Limited	-		15,30,00,000		

Closing Balances as at March 31, 2015

Sr.No.	Name of Company	Dr. / Cr.	Amount Rs.
1	Zuari Agro Chemicals Limited	Cr.	54,01,206
2	Zuari Agro Chemicals Limited (Sales)	Dr.	1,32,36,354.16
3	Zuari Agro Chemicals Limited - ICD	Cr.	2,17,99,25,000





for



ZUARI ROTEM SPECIALITY FERTILIZERS LIMITED

Annual Report

2014-2015

For Zuari Agro Chemicals Ltd.

R.Y. Patil

Chief General Manager

& Company Secretary





ZUARI ROTEM SPECIALITY FERTILISER LIMITED <u>DIRECTORS' REPORT</u>

To the Members,

Your Directors have pleasure in submitting their Eighth Annual Report of the Company together with the Audited Statements of Accounts for the year ended 31st March 2015;

1. FINANCIAL RESULTS

The Company's financial performance for the year under review along with previous year figures is given hereunder;

(Rs. In lacs)

	(
de la viente de	j jejerthe yearnes.
	0 700 70
	3,709.50
	13.81
E200121010101010101010101010101010101010	3723.32
57,9(56)	(143.07)
	82.04
	152.04
	30.15
135/46	(350.93)
(0)	20.10
1/3/57	(371.03)
140.57	(371.03)
	1
1874 50	40.94
2.80	(5.37)
	Ended 118 13 13 13 13 13 13 13 13 13 13 13 13 13

The revenue from operations for the year ended 31st March, 2015 was Rs. 6557.74 Lacs as compared to Rs. 3,709.50 Lacs for the previous year ending 31st March, 2014.

The Profit before tax for the year ended 31st March, 2015 was Rs 379.56 Lacs as compared to Rs. (143.07) Lacs for the year ending 31st March, 2014. The Profit after Tax stood at Rs. 143.57 Lacs for the year ending 31st March, 2015 as compared to Rs. (371.03) Lacs for the previous year ending 31st March, 2014





2. DIVIDEND

No Dividend was declared for the current financial year due to due to inadequate profit.

3. TRANSFER OF UNCLAIMED DIVIDEND TO INVESTOR EDUCATION AND PROTECTION FUND

The provisions of Section 125(2) of the Companies Act, 2013 do not apply as there was no dividend declared and paid last year.

4. REVIEW OF BUSINESS OPERATIONS AND FUTURE PROSPECTS

Your Directors wish to present the details of Business operations done during the year under review:

Production and sales for the year 2014-15 is as under:

PRODUCTION IN MT'S

Particulars	Total (in MTs
POORNA- 19 All	5598.98
SATEJ	3.35
CHETNA- 20 All	181.15
AVISHKAR	505.29
Total	6288.77

SALES IN MT'S

A)	MANUF	ACT	JRED	SALES:-

POORNA		5561.025
CHETNA	-	184.500
AVISHKAR		508.450
UTTAM RECHARGE- 19:19:19		267.380
TOTAL -A		6521.355

B) TRADED SALES:-

D, IIIADED OXEEG.	· ·
ATOM	1062.785
BOOST	1196.73
UTTAM RECHARGE 00:52:34	1.00
UTTAM RECHARGE 12:61:00	126.50
UTTAM RECHARGE 13:00:45	101.12
TOTAL -B	2488.135

GRAND TOTAL (A+B) 9009.49 MT

The Total Sales during the year 2014-15 is Rs 6557.38 Lacs

5. MATERIAL CHANGES AND COMMITMENT

No material changes and commitments affecting the financial position of the Company occurred between the end of the financial year to which this financial statement relate on the date of this report

for-

6. CONSERVATION OF ENERGY, TECHNOLOGY ABSORPTION, FOREIGN EXCHANGE EARNINGS AND OUTGO

The Company has not undertaken any schemes to conserve energy/improve energy efficiency in the last financial year.

No new technology was absorbed during the year 2014-15.

Foreign Exchange Outflow for Import of Raw Materials on CIF basis during the year is Rs.4493.04 lacs.

7. STATEMENT CONCERNING DEVELOPMENT AND IMPLEMENTATION OF RISK MANAGEMENT POLICY OF THE COMPANY

The Board of Directors has approved the Risk Management Policy for the Company in accordance with the provisions of the Companies Act, 2013 The Risk Policy document has in its scope, the establishment of a process for risk assessment, identification of risks both internal and external, and a detailed process for evaluation and treatment of risks. The Risks identified and the steps taken to mitigate risks shall be reviewed by the Audit Committee and shall be placed before the Board from time to time.

8. DETAILS OF POLICY DEVELOPED AND IMPLEMENTED BY THE COMPANY ON ITS CORPORATE SOCIAL RESPONSIBILITY INITIATIVES

The Company has not developed and implemented any Corporate Social Responsibility initiatives as the said provisions are not applicable.

9. PARTICULARS OF LOANS, GUARANTEES OR INVESTMENTS MADE UNDER SECTION 186 OF THE COMPANIES ACT, 2013

There were no loans, guarantees or investments made by the Company under Section 186 of the Companies Act, 2013 during the year under review and hence the said provision is not applicable.

10. PARTICULARS OF CONTRACTS OR ARRANGEMENTS MADE WITH RELATED PARTIES

All related party transactions that were entered into during the financial year were on an arm's length basis. All related party transactions are approved by the Board of Directors the details of the material transactions' is provided in Annexure-B.

11. EXPLANATION OR COMMENTS ON QUALIFICATIONS, RESERVATIONS OR ADVERSE REMARKS OR DISCLAIMERS MADE BY THE AUDITORS

There were no qualifications, reservations or adverse remarks made by the Auditors in their report. The provisions relating to submission of Secretarial Audit Report in not applicable to the Company.

6.3



12. COMPANY'S POLICY RELATING TO DIRECTORS APPOINTMENT, PAYMENT OF REMUNERATION AND DISCHARGE OF THEIR DUTIES

The provisions of Section 178(1) relating to constitution of Nomination and Remuneration Committee are not applicable to the Company and hence the Company has not devised any policy relating to appointment of Directors, payment of Managerial remuneration, Directors qualifications, positive attributes, independence of Directors and other related matters as provided under Section 178(3) of the Companies Act, 2013.

13. ANNUAL RETURN

The extracts of Annual Return pursuant to the provisions of Section 92 read with Rule 12 of the Companies (Management and administration) Rules, 2014 is furnished in **Annexure-A** and is attached to this Report.

14. NUMBER OF BOARD MEETINGS CONDUCTED DURING THE YEAR UNDER REVIEW

During the year under review, five Board meetings were held on 30th April 2014, 10th July 2014, 24th September 2014, 26th December 2014 and 23rd March 2015 respectively

15. DIRECTORS RESPONSIBILITY STATEMENT

In accordance with the provisions of Section 134(5) of the Companies Act, 2013 the Board hereby submits its responsibility Statement:—

- (a) In the preparation of the annual accounts, the applicable accounting standards had been followed along with proper explanation relating to material departures;
- (b) The directors had selected such accounting policies and applied them consistently and made judgments and estimates that are reasonable and prudent so as to give a true and fair view of the state of affairs of the company at the end of the financial year and of the profit and loss of the company for that period;
- (c) The directors had taken proper and sufficient care for the maintenance of adequate accounting records in accordance with the provisions of this Act for safeguarding the assets of the company and for preventing and detecting fraud and other irregularities;
- (d) The directors had prepared the annual accounts on a going concern basis; and
- (f) The directors had devised proper systems to ensure compliance with the provisions of all applicable laws and that such systems were adequate and operating effectively.

16. SUBSIDIARIES, JOINT VENTURES AND ASSOCIATE COMPANIES

The Company does not have any Subsidiary, Joint venture or Associate Company.

17. DEPOSITS

The Company has neither accepted nor renewed any departs during the year under review.

- Por

18. DIRECTORS

Mr. Naveen Kapoor retires by rotation at the forthcoming Annual General Meeting and is eligible for reappointment. A notice has been received from the members proposing their candidature for reappointment.

Mr. Karl Mielke who was appointed as Director of the Company to fill the casual vacancy caused by resignation of Mr. Joseph Zidon, to hold office up to the date which Mr. Joseph Zidon would have held office, if he had not vacated. In this regard the Company has received request in writing from a member of the company proposing Mr. Karl Mielke candidature for appointment as Director of the Company in accordance with the provisions of Section 160 and all other applicable provisions of the Companies Act, 2013.

19. DECLARATION OF INDEPENDENT DIRECTORS

The provisions of Section 149 pertaining to the appointment of Independent Directors do not apply to our Company.

20. STATUTORY AUDITORS

M/s S.R.B.C & Co., LLP, Chartered Accountants, Pune were appointed as Statutory Auditors for a period of 5 years in the Annual General Meeting held on 24th September,2014. Their continuance of appointment and payment of remuneration are to be confirmed and approved in the ensuing Annual General Meeting. The Company has received a certificate from the above Auditors to the effect that if they are reappointed, it would be in accordance with the provisions of Section 141 of the Companies Act, 2013.

21. DISCLOSURE OF COMPOSITION OF AUDIT COMMITTEE AND PROVIDING VIGIL MECHANISM

The provisions of Section 177 of the Companies Act, 2013 read with Rule 6 and 7 of the Companies (Meetings of the Board and its Powers) Rules, 2013 is not applicable to the Company.

The company has constituted Audit Committee which comprises of Mr. Naveen Kapoor as Chairman, Mr. K.M. Naithani and Mr. N. Suresh Krishnan as members. The Committee has met two times during the financial year 2014-15.

22. DETAILS OF SIGNIFICANT AND MATERIAL ORDERS PASSED BY THE REGULATORS OR COURTS:

There are no significant material orders passed by the courts/regulators or tribunals impacting the going concern status and company's operations in future.

Lan

22. SHARES

A. Buy back of securities

The Company has not bought back any of its securities during the year under review.

B. Sweat equity

The Company has not issued any Sweat Equity Shares during the year under review.

C. Bonus shares

No Bonus Shares were issued during the year under review.

D. Employees Stock Option Plan

The Company has not provided any Stock Option Scheme to the employees.

23. ACKNOWLEDGEMENTS

Your Directors place on record their sincere thanks to bankers, business associates, consultants, and various Government Authorities for their continued support extended to your Companies activities during the year under review. Your Directors also acknowledges appreciation for the assistance and co-operation that your Company received from M/s. Rotem Amfert Negev Limited and M/s. Zuari Agro Chemicals Limited

FOR AND ON BEHALF OF THE BOARD OF DIRECTORS

Naveen Kapoor

K.M. Naithani

Director

Director

Date:08/05/2015 Place:Gurgaon

ANNEXURE 'B' TO THE DIRECTORS' REPORT

Form No. AOC-2

(Pursuant to clause (h) of sub-section (3) of section 134 of the Companies Act, 2013 and Rule 8(2) of the Companies (Accounts) Rules, 2014)

Form for diclosure of particulars of contracts/arrangements entered into by the Company with related parties referred to in sub-section (1) of Section 188 of the Companies Act, 2013 including certain arms length transactions under third proviso thereto

. Details of contracts or arrangements or transactions not at arm's length basis:

There were no contracts /arrangements entered into by the Company with related parties referred to in sub-section (1) of Section 188 of the Companies Act, 2013 which are not at arm's length basis during the year ended 31st March, 2015.

Details of contracts or arrangements or transactions at arm's length basis:

	Nature of contracts/ arrangements/ transactions	Durations of the contracts/arrangements/transactions	Salient terms of the contracts or arrangements or transactions including the value, if any	Salient terms of the contracts or Justification for entering into such arrangements or transactions transactions	Date(s) of approval by the Board	Amount paid as advance,
	(q)	(3)	(p)	(9)	(3)	<u> </u>
	Zuari Agro Chemicals Limited (ZACL). ZACL is an Joint venturer of the Company	Not applicable	During the year the company has sold the goods amounting ordinary course of business to Rs. 61.59 crores as per the and in line with the main objects of the Company and December, 2012 was at arm's length.	The transaction was in the ordinary course of business and in line with the main objects of the Company and was at arm's length.	10.07.2014 24.09.2014 26.12.2014 23.03.2015	Not Applica ble
Rotem Amfert Negev Ltd. a Joint venturer of the Company	Purchase of MAP & MKP	Not applicable	Puchase of MAP & MKP amounting to Rs. 14.68 Crores.	The transaction was in the ordinary course of business and in line with the main objects 26.12.2014 of the Company and was at	24.09.2014 26.12.2014	Not Applic able

Note: The threshold for materiality has been decided by the Board in accordance with the provisions of Section 188 read with Rule 15 (3) of the Companies (Meetings of Board and its Powers) Rules, 2014.

Date: 8th May, 2015 Place: Gurgaon



Form No. MGT-9

EXTRACT OF ANNUAL RETURN

as on the financial year ended on 31.03.2015

[Pursuant to Section 92(3) of the Companies Act, 2013 and rule 12(1) of the Companies (Management and Administration) Rules, 2014]

Ι.	REGISTRATION	A NITS	OTHER	DESCRIPTION
1.	KEGISI KA HUN	ANII	HHHR	BWTAIL C.

i) CIN:-

U01409GA2007PLC005489

ii) Registration Date:

15/11/2007

iii) Name of the Company

ZUARI ROTEM SPECIALITY FERTILIZERS LIMITED

Category / Sub-Category of the

iv) Company

Company Limited by Shares

v) Address of the Registered office and contact details

Jai Kisaan Bhawan, Zuarinagar, Goa, 403726

vi) Whether listed company

No

Name, Address and Contact details of Registrar and Transfer

NI A

vii) Agent, if any

II. PRINCIPAL BUSINESS ACTIVITIES OF THE COMPANY

All the business activities contributing 10 % or more of the total turnover of the company shall be stated:-

Manager and the Company of the Compa	NIC 4300 SOLEDO BROBIO ESCANCE ESCANCE	Postoral distribution of the control
Manufacture of water soluble mixed fertilisers	20122	

PARTICULARS OF HOLDING, SUBSIDIARY AND ASSOCIATE III. COMPANIES -

Not Applicable

		ANAMISANISAS DIRECTOR SANTENIA DE ORIGINA DE ORIGINA DE ORIGINA DE ORIGINA DE ORIGINA DE ORIGINA DE ORIGINA DE	24.00		AND REGISTERS OF THE PROPERTY	
				CINCIPAL CONTRACTOR	OF TAXOUND BUILDING	
		Nii				
		TVII				
				· ·		
/	24 26	•				



IV. SHARE HOLDING PATTERN (Equity Share Capital Breakup as percentage of Total Equity)

i) Category-wise Share Holding

aregory of Shareholders	of the state of th	nates ticho at the Debi	unig or me year	and the second second	No-of	onaico nelu	arme end or me)		% Change ==during
	es esse Demar se es		e de la companya de l				4 1 2 2 2 2		the year
	Demal	Physical.	LOIAL	o of Hotal Strates	Demata	Raysical:	lotal - 1	Shares	
A. Promoter s								out the same	
1) Indian									
) Individual/ HUF				· · · · · · · · · · · · · · · · · · ·					
) Central Govt									* .
c) State Govt(s)									
l) Bodies Corp.	3457431	70	3457501	50	3457431	70	3457501	50	
e) Banks / FI	3137131	, ,	5.57501		3137131	10	3 13 13 01		
) Any other		· · · · · · · · · · · · · · · · · · ·							
Sub-total (A) (1)	3457431	70	3457501	50	3457431	. 70	3457501	50	
Sub-total (A) (1)	3437431	70	3437301	30	3437431	70	3437301	30	
2) Foreign									
n) NRIs - Individuals									-
o) Other - Individuals									
) Bodies Corp.	0	3457501	3457501	50	. 0	3457501	3457501	50	
i) Banks / FI		And a principal of the Control of th				12.01.00			
A Odb									
any Omer									
e) Any Other Sub-total (A) (2)	.0	3457501	3457501	50	0	3457501	3457501	50	
Sub-total (A) (2) Total shareholding of		3457501		50	0		3457501	50	
Sub-total (A) (2)	3457431	3457501 3457571	3457501 6915002	50 100	3457431		3457501 6915002	50 100	
Sub-total (A) (2) Total shareholding of Promoter (A) = $(A)(1)+(A)(2)$									
Sub-total (A) (2) Fotal shareholding of Promoter (A) = (A)(1)+(A)(2) B. Public Shareholding		3457571			3457431	3457571		100	,
Sub-total (A) (2) Total shareholding of	3457431	3457571	6915002	100	3457431	3457571	6915002		
Sub-total (A) (2) Total shareholding of Promoter (A) = (A)(1)+(A)(2) B. Public Shareholding 1. Institutions	3457431	3457571	6915002	100	3457431	3457571	6915002	100	,
Sub-total (A) (2) Fotal shareholding of Promoter (A) = (A)(1)+(A)(2) B. Public Shareholding	3457431	3457571	6915002	100	3457431	3457571	6915002	100	•
Sub-total (A) (2) Fotal shareholding of Promoter (A) = (A)(1)+(A)(2) B. Public Shareholding 1. Institutions Sub-total (B)(1):-	3457431	3457571	6915002	100	3457431	3457571	6915002	0	•
Sub-total (A) (2) Total shareholding of Promoter (A) = (A)(1)+(A)(2) B. Public Shareholding 1. Institutions	3457431	3457571	6915002	0	3457431	3457571	6915002	100	•
Sub-total (A) (2) Total shareholding of Promoter (A) = (A)(1)+(A)(2) B. Public Shareholding 1. Institutions Sub-total (B)(1):-	0	3457571	6915002	0	3457431	3457571	6915002	0	,
Sub-total (A) (2) Total shareholding of Promoter (A) = (A)(1)+(A)(2) B. Public Shareholding 1. Institutions Sub-total (B)(1):- 2. Non-Institutions Sub-total (B)(2):-	0	3457571	6915002	0	3457431	3457571	6915002	0	,
Sub-total (A) (2) Fotal shareholding of Promoter (A) = (A)(1)+(A)(2) B. Public Shareholding 1. Institutions Sub-total (B)(1):- 2. Non-Institutions Sub-total (B)(2):- Total Public Shareholding	0	3457571	6915002	0	3457431	0	6915002	0	•
Sub-total (A) (2) Fotal shareholding of Promoter (A) = (A)(1)+(A)(2) B. Public Shareholding 1. Institutions Sub-total (B)(1):- 2. Non-Institutions Sub-total (B)(2):- Total Public Shareholding (B)=(B)(1)+(B)(2)	0	3457571	6915002	0	0	0	6915002	0	,
Sub-total (A) (2) Fotal shareholding of Promoter (A) = (A)(1)+(A)(2) B. Public Shareholding 1. Institutions Sub-total (B)(1):- 2. Non-Institutions Sub-total (B)(2):- Total Public Shareholding (B)=(B)(1)+(B)(2)	3457431 0	3457571 0 0	6915002 0	0	3457431 0	3457571 0 0	6915002 0	0	,
Sub-total (A) (2) Fotal shareholding of Promoter (A) = (A)(1)+(A)(2) B. Public Shareholding 1. Institutions Sub-total (B)(1):- 2. Non-Institutions Sub-total (B)(2):-	3457431 0	3457571 0 0	6915002 0	0	3457431 0	3457571 0 0	6915002 0	0	
Sub-total (A) (2) Fotal shareholding of Promoter (A) = (A)(1)+(A)(2) B. Public Shareholding 1. Institutions Sub-total (B)(1):- 2. Non-Institutions Sub-total (B)(2):- Total Public Shareholding (B)=(B)(1)+(B)(2) TOTAL (A)+(B)	3457431 0	3457571 0 0	6915002 0	0	3457431 0	3457571 0 0	6915002 0	0	
Sub-total (A) (2) Fotal shareholding of Promoter (A) = (A)(1)+(A)(2) B. Public Shareholding 1. Institutions Sub-total (B)(1):- 2. Non-Institutions Sub-total (B)(2):- Total Public Shareholding (B)=(B)(1)+(B)(2) TOTAL (A)+(B) C. Shares held by Custodian	3457431 0	3457571 0 0	6915002 0	0	0 0 3457431	3457571 0 0 3457571	6915002 0	0	AG AG

Shareholding of Promoters

						·	
Shareholder S-Name	onarchanding at the l	eginning of the ve	ar established	Shareholding at th	e end of the	year	% change in
							share holding
	No. of Shares	% of total Shares	%of Shares	No. of Shares	% of total	%of Shares	during the year
CANCELL CONTROL OF THE PROPERTY OF THE PROPERT		of the company	Pledged /	The second section of the second section is a second section of the second section is a second section of the second section is a second section of the second section section is a second section of the second section sec		Pledged/	
		A CONTRACTOR OF THE STATE OF TH	encumbered to			encumbered to	
TO THE TOTAL AND THE STREET ALL THE STREET AND THE			total shares			total shares	
l Rotem Amfert Negev Limited	3,457,501	50%		3,457,501		· · · · · · · · · · · · · · · · · · ·	
Zuari Agro Chemicals Limited (formerly known as Zuari	3,457,501	50%		- ' ' '	50%	0	0
TOTAL				3,457,501	50%	0	0
	3,457,501	100%	(3,457,501	0.50	0	. 0
•							

iii) Change in Promoters' Shareholding (please specify, if there is no change)

	Shareholding as he beginning of the VEx. 2.444 Chindianye Shaleholding bring the year a
	No rol shares — % of total shares of the
At the beginning of the year	COMPANY SECONDARY
Date wise Increase / Decrease in Promoters Share holding during the year specifying the reasons for	No Change in Promoters' Shareholding
increase / decrease (e.g. allotment / transfer / bonus/ sweat equity etc): At the End of the year	No Change in Promoters' Shareholding
	No Change in Promoters' Shareholding

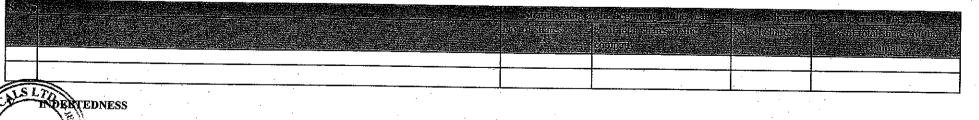
iv) Shareholding Pattern of top ten Shareholders (other than Directors, Promoters and Holders of GDRs and ADRs):

Not Applicable

to the tool and the first the second of the	
	<u> </u>

Shareholding of Directors and Key Managerial Personnel:

Not Applicable





	Assettivate extress columns depositis	Unscernedationis a series of the	Danesia	
Indebtedness at the beginning of the financial year		·		
i) Principal Amount	-			
Term loan	31290000	N.T.	N 7-1	
Cash Credit		Nil	Nil	
	50,743,256	Nil	Nil	
Buyers' credit &Bills discounting	Nil	20156134	Nil	
ii) Interest due but not paid		<u> </u>		<u>-</u> :
iii) Interest accrued but not due		-		
Total (i+ii+iii)	82,033,256	20156134	·	
Change in Indebtedness during the financial year		<u> </u>		
* Addition	15,674,254	75413831	Nil	
* Reduction	-31290000	0.	Nil	
Indebtedness at the end of the financial year				
i) Principal Amount				
Term loan	0	Nil	. Nil	
Cash Credit	66417510	Nil	Nil	
Buyers' credit &Bills discounting	0	95569965	Nil	
ii) Interest due but not paid	·			
iii) Interest accrued but not due			:	
Total (i+ii+iii)	66417510	95569965	Nil	







REMUNERATION TO DIRECTORS AND KEY MANAGERIAL PERSONNEL Remuneration to Managing Director, Whole-time Directors and/or Manager:

Not Applicable

	State Charles and Parnoular				Name of A ID Will	avauraties :		Local
	rajicula Paragraphia	ou cumicano						
			T T					
				 				<u> </u>
				<u> </u>				
	Gross salary		 		ļ			ļ
	(a) Salary as per provisions							ļ. ·
	contained in section 17(1) of	1.						1
	Lite T							1
	(b) Value of perquisites u/s	ė				T		
	17(2) Income-tax Act, 1961							
•	(c) Profits in lieu of salary		<u> </u>					
	under section 17(3) Income-	•		-		Ţ		
	tax Act, 1961					İ		
	Stock Option							
	Sweat Equity		 					
	Commission				•			
	- as % of profit							
	- others, specify				<u> </u>		-	
	Others, please specify		 					
	Total (A)							
	Ceiling as per the Act	· · · · · · · · · · · · · · · · · · ·			·		 -	







\$15.00	Parada Shranga Shranga na Shranga na Shranga na Shranga na Shranga na Shranga na Shranga na Shranga na Shranga		de la companya de Niar	(e-d). Dise		e (elfalis/Armenipi);
	3. Independent Directors					
	Fee for attending board committee meetings Commission				,	
	Others, please specify				*	
	Total (1)					
	4. Other Non-Executive Directors	·		,] .	
	Fee for attending board committee meetings Commission					
	Others, please specify					-
	Total (2)				·	
	Total (B) = $(1 + 2)$					
	Total Managerial Remuneration					
	Overall Ceiling as per the Act					

C. REMUNERATION TO KEY MANAGERIAL PERSONNEL OTHER THAN MD/MANAGER/WTD

tA		

	Pacie dars prakemie samie		K savanoje			
		717 77	es de Compenyado Compenyado		108	
1	Gross salary					
	(a) Salary as per provisions contained in section 17(1) of the Income-tax Act, 1961					
	(b) Value of perquisites u/s 17(2) Income-tax Act, 1961					
	(c) Profits in lieu of salary under section 17(3) Income- tax Act, 1961					
2	Stock Option	·				
3	Sweat Equity					
4	Commission					
	- as % of profit	···				
	- others, specify					
5	Others, please specify					
	Total					





	· ·	
VЦ.	PENALTIES/PUNISHM	ENT/COMPOUNDING OF OFFENCES:

Not Applicabl

The state of the s	and with the first of the same of the same of	eritoria i contrata de la compañía de la compañía de la compañía de la compañía de la compañía de la compañía				
		Historia (Garante)	Breed and artiful	Transfer (m.)		
				lands broader		e e Estado
				a conjugate to the		
				termina proces		
A. COMPANY						
Penalty						
Punishment				-		
Compounding						
B. DIRECTORS	·			l , ,		
Penalty	<u> </u>			T		
Punishment						
Compounding				-	-	
C. OTHER OFFICERS IN DEFAULT						
Penalty		· I		1		
Punishment						<u> </u>
Compounding						
				100	Ì	1.





& CQ

CHAPTERED AC

SRBC&COLLP

Chartered Accountants

C-401, 4th Floor Panchshil Tech Park, Yerwada (Near Don Bosco School) Pune-411 006, India

Tel: +91 20 6603 6000 Fax: +91 20 6601 5900

INDEPENDENT AUDITOR'S REPORT

To the Members of Zuari Rotem Speciality Fertilizers Limited

Report on the Financial Statements

 We have audited the accompanying standalone financial statements of Zuari Rotem Speciality Fertilizers Limited (the "Company"), which comprise the Balance Sheet as at March 31, 2015, the Statement of Profit and Loss, the Cash Flow Statement for the year then ended, and a summary of significant accounting policies and other explanatory information.

Management's Responsibility for the Financial Statements

2. The Company's Board of Directors is responsible for the matters stated in Section 134(5) of the Companies Act, 2013 (the "Act") with respect to the preparation of these standalone financial statements that give a true and fair view of the financial position, financial performance and cash flows of the Company in accordance with accounting principles generally accepted in India, including the Accounting Standards specified under Section 133 of the Act, read with Rule 7 of the Companies (Accounts) Rules, 2014. This responsibility also includes maintenance of adequate accounting records in accordance with the provisions of the Act for safeguarding of the assets of the Company and for preventing and detecting frauds and other irregularities; selection and application of appropriate accounting policies; making judgments and estimates that are reasonable and prudent; and the design, implementation and maintenance of adequate internal financial controls that were operating effectively for ensuring the accuracy and completeness of the accounting records, relevant to the preparation and presentation of the financial statements that give a true and fair view and are free from material misstatement, whether due to fraud or error.

Auditor's Responsibility

- 3. Our responsibility is to express an opinion on these standalone financial statements based on our audit. We have taken into account the provisions of the Act, the accounting and auditing standards and matters which are required to be included in the audit report under the provisions of the Act and the Rules made thereunder. We conducted our audit in accordance with the Standards on Auditing, issued by the Institute of Chartered Accountants of India, as specified under Section 143(10) of the Act. Those Standards require that we comply with ethical requirements and plan and perform the audit to obtain reasonable assurance about whether the financial statements are free from material misstatement.
- 4. An audit involves performing procedures to obtain audit evidence about the amounts and disclosures in the financial statements. The procedures selected depend on the auditor's judgment, including the assessment of the risks of material misstatement of the financial statements, whether due to fraud or error. In making those risk assessments, the auditor considers internal financial control relevant to the Company's preparation of the financial statements that give a true and fair view in order to design audit procedures that are appropriate in the circumstances. An audit also includes evaluating the appropriateness of accounting policies used and the reasonableness of the accounting estimates made by the Company's Directors, as well as evaluating the overall presentation of the financial statements. We believe that the audit evidence we have obtained is sufficient and appropriate to provide a basis for our audit opinion on the standalone financial statements.

dan

S R B C & CO LLP, a Limited Liability Partnership with LLP identity No. AAB-4305 Regd. Office: 22, Csmac Street, Block 'C', 3rd Floor, Kolkata-700 016

SRBC&COLLP

Chartered Accountants

Opinion

5. In our opinion and to the best of our information and according to the explanations given to us, the aforesaid financial statements give the information required by the Act in the manner so required and give a true and fair view in conformity with the accounting principles generally accepted in India of the state of affairs of the Company as at March 31, 2015, its profit and its cash flows for the year ended on that date.

Report on Other Legal and Regulatory Requirements

- 6. As required by the Companies (Auditor's report) Order, 2015 (the "Order") issued by the Central Government of India in terms of sub-section (11) of section 143 of the Act, we give in the Annexure 1 a statement on the matters specified in paragraphs 3 and 4 of the Order.
- 7. As required by section 143 (3) of the Act, we report that:
- (a) We have sought and obtained all the information and explanations which to the best of our knowledge and belief were necessary for the purposes of our audit;
- (b) In our opinion proper books of account as required by law have been kept by the Company so far as it appears from our examination of those books;
- (c) The Balance Sheet, Statement of Profit and Loss, and Cash Flow Statement dealt with by this Report are in agreement with the books of account;
- (d) In our opinion, the aforesaid financial statements comply with the Accounting Standards specified under section 133 of the Act, read with Rule 7 of the Companies (Accounts) Rules, 2014;
- (e) On the basis of written representations received from the directors as on March 31, 2015, and taken on record by the Board of Directors, none of the directors is disqualified as on March 31, 2015, from being appointed as a director in terms of section 164 (2) of the Act;
- (f) With respect to the other matters to be included in the Auditor's Report in accordance with Rule 11 of the Companies (Audit and Auditors) Rules, 2014, in our opinion and to the best of our information and according to the explanations given to us:
 - The Company does not have any pending litigations which would impact its financial position;
 - ii. The Company did not have any long-term contracts including derivative contracts for which there were any material foreseeable losses;
 - iii. There were no amounts which were required to be transferred to the investor Education and Protection Fund by the Company

For S R B C & CO LLP Chartered Accountants

ICAL Firm Registration Number: 324982E

per Paul Alvares
Partner
Membership Number: 105754
Place of Signature: Pune
Date: June 30, 2015







Chartered Accountants

7

13

Annexure referred to in paragraph 6 under the heading "Report on Other Legal and Regulatory Requirements" of our report of even date

Re: Zuari Rotem Speciality Fertilizers Limited (the "Company")

- (i) (a) The Company has maintained proper records showing full particulars, including quantitative details and situation of fixed assets.
 - (b) All fixed assets have not been physically verified by management during the year but there is a regular programme of verification which, in our opinion, is reasonable having regard to the size of the Company and the nature of its assets. No material discrepancies were noticed on such verification.
- (ii) (a) The inventory has been physically verified by management during the year. In our opinion, the frequency of verification is reasonable.
 - (b) The procedures of physical verification of inventory followed by management are reasonable and adequate in relation to the size of the Company and the nature of its business.
 - (c) The Company is maintaining proper records of inventory. Discrepancies noted on physical verification of inventories were not material, and have been properly dealt with in the books of account.
- (iii) According to the information and explanations given to us, the Company has not granted any loans, secured or unsecured to companies, firms or other parties covered in the register maintained under section 189 of the Companies Act, 2013.

 Accordingly, the provisions of clause 3(iii)(a) and (b) of the Order are not applicable to the Company and hence not commented upon.
- (iv) In our opinion and according to the information and explanations given to us and having regard to the explanation that purchases of items of inventories and fixed assets are of proprietary nature for which alternative sources are not available to obtain comparable quotations, there is an adequate internal control system commensurate with the size of the Company and the nature of its business, for the purchase of inventory and fixed assets and for the sale of goods. The activities of the Company do not involve sale of services. During the course of our audit, we have not observed any major weakness or continuing failure to correct any major weakness in the internal control system of the company in respect of these areas.
- (v) The Company has not accepted any deposits from the public. Accordingly, the provisions of clause 3 (v) of the Order are not applicable to the Company and hence not commented upon.
- (vi) We have broadly reviewed the books of account maintained by the Company pursuant to the rules made by the Central Government for the maintenance of cost records under section 148 (i) of the Act, related to the manufacture of fertilisers, and are of the opinion that prima facie, the prescribed accounts and records have been made and maintained. We have not, however, made a detailed examination of the same.

don



SRBC&COLLP

Chartered Accountants

- (vii) (a) The Company is regular in depositing with appropriate authorities undisputed statutory dues including provident fund, income-tax, sales-tax, wealth-tax, service tax, customs duty, excise duty, value added tax, cess and other material statutory dues applicable to it. The provisions relating to employees' state insurance are not applicable to the Company.
 - (b) According to the information and explanations given to us, no undisputed amounts payable in respect of provident fund, employees' state insurance, income-tax, wealthtax, service tax, sales tax, customs duty, excise duty, value added tax, cess and other material statutory dues were outstanding, at the year end, for a period of more than six months from the date they became payable.
 - (c) According to the information and explanations given to us, there are no dues of income tax, sales-tax, wealth tax, service tax, customs duty, excise duty, value added tax and cess which have not been deposited on account of any dispute.
 - (d) There were no amounts which were required to be transferred to the Investor Education and Protection Fund by the Company in accordance with the relevant provisions of the Companies Act, 1956 (1 of 1956) and rules made thereunder.
 - (viii) The Company has no accumulated losses at the end of the financial year and it has not incurred cash losses in the current financial year. The Company had incurred cash losses in the immediately preceding financial year.
 - (ix) Based on our audit procedures and as per the information and explanations given by the management, we are of the opinion that the Company has not defaulted in repayment of dues to a financial institution, bank or debenture holders.
 - (x) According to the information and explanations given to us, the Company has not given any guarantee for loans taken by others from bank or financial institutions.
 - (xi) Based on the information and explanations given to us by the management, term loans were applied for the purpose for which the loans were obtained.
 - (xii) Based upon the audit procedures performed for the purpose of reporting the true and fair view of the financial statements and as per the information and explanations given by management, we report that no fraud on or by the Company has been noticed or reported during the year.

For S R B C & Co LLP Chartered Accountants

ICAI Firm Registration Number: 324982E

per Paul Alvares

Partner

Membership Number: 105754

Place of Signature: Pune Date: June 30, 2015







Porticulars	Notes	31 March 2015	31 March 2014
equity and liabilities		~	
		* • •	
Shareholders' funds Share capital	i .	\ \ \ \ \ \ \ \ \ \ \ \ \ \ \ \ \ \ \	•
Share capital Reserves and surplus	3	69,150,020	69,150,02
wasai sea and sorthing	4	18,450.571	4,093,72
•	1	87,600,591	73,243,74
Yon-current liabilities			
ong-term borrowings			• •
Deferred tax liabilities (net)	5 6	10 404 04	
Other long-term liabilities	7	19,191,211	20,001,59
ong-term provisions	8	14,351,421 44,225	9,203,53
·		33,586,857	394,42
N		00,000,007	29,599,550
Current Habilities Short-term borrowings		1	
Frade payables	9	161,987,475	70,899,39
Other current liabilities	10	83,504,844	91,553,00
Short-term provisions	7	8,500,689	34,098,26
Midre contr. provisiona	8	627,103	388,72
minimizer programme and the specific control of the second section of the section of the s		254,620,111	196,939,390
OTAL CONTROL OF THE C	1	375,807,559	
The second secon		3/3/30/,339	299,782,68
ASSETS	1		
		i - I	
lon-current assets ixed assets			وأقراع أوأر فوداء ومناوعه ماداده الماك
Tangible assets			
Intangible assets	11(a)	147,505,405	161,085,526
Tirrangine essers	11(b)	9,130 أ	22,040
		147,514,535	161,107,57
oans and advances	12		
Other non-current assets	12	8,035,754	3,979,37
	1.3	7,493,762	6.475.82
	· ·	163,044,051	171,562,766
urrent assets			• .
nventories	14	מחם פחם פד	
rade receivables	15	72,003,897 125,373,910	81,816,391
ash and bank balances	16	3,103,137	23,407,954
oans and advances	12	9,531,863	1,543,638
ther current assets	13	2,750,701	18,437,129
	· .	212,763,508	3,014,804 128,219,916
OTAL		, , , , , , ,	
OTAL		375,807,559	299,782,682
ummary of significant accounting policies	2.1	'	

The accompanying notes are an integral part of the financial statements.

& CO

AMTS XO

As per our report of even date For S R B C & CO LLP Chartered Accountants Firm registration pumper: 324982E

per Paul Alvares Partner Membership No: 105754

Place: Pune Date:

JUN 2015

For and on behalf of the board of directors of Zuari Rotem Speciality Fertilizers Limited

K. M. Naithani Director

DIN: 01156617

N. Suresh Krishnan Director DIN: 00021965

Place: Gurgaon Date: May 8, 2015 Place: Gurgaon Date: May 8, 2015

Sachin Patil Company Secretary Membership No.: A31286

Place: Gurgaon Date: May 8, 2015





Zuzpi Rotum Spacially Pertilizers Limited Statement of praft and last for the year anded March 31, 2015 All amounts in Rupses unless otherwise stated

oftiquiars	Notes	31 March 2015	31 March 2014
erticulara			
1		660,373,802	372,821,347
ncomo	17	4.636,044	1.870.940
evenue from operations (gross)	17	655,737,758	370,950,407
ess: excise duty		0301,371,00	and the second second
evenue from operations (net)		1,870,067	1,381,383
	18		372,331,790
ther Income		857,607,825	
otal revenue (I)			
OCOL (Zwanna Y v v		1	
		323,177,333	136,461,805
XDEN586	20	187,479,078	170,433,797
ost of raw materials consumed	21	23,627,866	5,908,441
urchase of traded goods	22	5,028,214	8,554,728
lacrossa in inventories of finished dopps and traded docus	23		65,280,257
mnlovee benefits expense	24	80,339,445	386,639,028
ther expenses	,	619,651,936	200,022,034
otal exponses (II)	,	37,955,889	(14,307,238)
arnings / (loss) before interest, tax, depreciation and			8,204,350
mortisation (EBITDA) (I-II)	25	11,885,390	
pepraciation and amortisation	29	26,070,499	(22,511,588)
Opprociation and amoresand in the part and buy (PRIT)	•	13,787,548	15,204,509
ernings / (loss) before interest and tax (CBIT)	26	1.263.518	3,014,804
finance costs .	19		(34,701,293
a disconnected to		13,546,469	391,682
Profit / (lose) before tax and prior period items	1	\	
prior period items		13,546,469	(38,092,975
FIGURESTON TOTAL			
Profit / (loss) before tex	1 .	1,017,941	
Tax expanses	1	(1.017.941)	•
Current tax	1	(810,380)	3,631,346
MAT credit entitlement	1	(810,300)	(1,620,94
Deferred tax	1		2,010,405
Deferred tax for earlier years	1	(810,380)	
		14,356,849	(37,103,380
Total tax expense			
Profit / (loss) for the period			(5.37
	27	2.08	(212)
Basic and diluted earnings per share	1 ""	1	
[Nominal value of share Rs. 10 (March 31, 2014 - Rs. 10)]	1		•
MOUNDER Admits of such a section of a section of	1	1	
a tourness recognition policies	2,1		
Summary of significant accounting policies	1	1	

The accompanying notes are an integral part of the financial statements.

8 CO

As per our report of even date

For S R B C & CO LLP Chartered Accountants Firm Contration number: 324982E

per Paul Alvares

Partner Membership No: 105754

Place: Pune Date: 3.5 JUN 2015

For and on behalf of board of directors of Zuari Rotem Speciality Fertilizers Limited

K. M. Neithani

Director DIN: 01156617 N. Suresh Krishnan Director


Place: Gurgaon Date: May 8, 2015 Place: Gurqaon Date: May 8, 2015

DIN: 00021965

Sachin Patil Company Secretary Membership No.: A31286

Place: Gurgaon Date: May 8, 2015





Particulors	31 March 2015	31 March 2014
Cash flow from aparating activities		
Profit / (loss) before tex		
	13,546,4G0 [(35,092,975
Adjustments to reconcile (loss)/ profit before tax to not cash flow	· 1	
Depreciation and amortisation	11,885,390	
loss on sale of assets	1,043,671	8,204,350
Finance costs	13,430,031	4E 000 ma
Interest Income	(1,263,518)	15,020,738
incentive under PSI scheme	(1,528,869)	(3,014,80
Excess provisions written back	(105,658)	(613,569
Inrealised foreign exchange (gain)/ loss	255.847	(442,056 (854,565
Operating (loss) / profit before working capital changes	37,263,363	(16,792,881
Movements in working capital		120//02/001
Decrease / (Increase) in trade receivables		
Decrease / (increase) in other current assets	(101,965,956)	154,385,994
Decrease / (Increase) in Inventories	(1,487,183)	
Decrease / (Increase) in long term loans and advances	9,812,494	5,867,282
Increase) in short term loans and advances	(4.056,381)	27,825
Increase) / decrease in other non-current assets	10,088,230 }	190,490
ncrease / (decrease) in long-term provisions	-1	
Decrease) / Increase in short-term provisions	(350,199)	230,015
Decrease) / Increase in trade opyables	238,378	(10,799
ncrease in other long-term liabilities	(7,601,269)	(46,496,296
Decrease) in other current liabilities	5,147,886	1,294,493
ask generated from presentions	6,683,664	(1.734.511
	(46,226,973)	96,961,612
Direct taxes (paid)	(2,200,906)	(1,000,000
let cash flows from /(used in) operating activities (A)	(48.427.879)	95,961,612
		42/274/24
ash flow from investing activities		
urchase of fixed assets		
interest received	(308,100)	(734,286
Proceeds from sale of fixed assets	3,014,804	
recept from sale of fixed dagets	911.846	
let cash flows (used in) investing activities (B)		
res char trade (note at three till gettalfes (b)	3,618,550	(734,286
ash flow from financing activities		
	* .	
tepayment of long term borrowing	404 000 000	
nterest paid	(31,290,000)	(31,260,000
roceeds from/ (repayment of) short-term borrowings (net)	(13,555,269)	(15,347,420
· · · · · · · · · · · · · · · · · · ·	91,214,097	(50,391,615
let cash flows (used in)/ from financing activities (C)	45,368,828	(96,999,035
ncrease / (decrease) in cash and cash equivalents (A+B+C)	1,559,499	(1,771,709
ash and cash equivalents at the beginning of the period		
ash and cash equivalents at the beginning of the period	1,543,638	3,315,347
post and costs equivalents at the old of the belief	3,103,137	1,543.638
emponents of cash and cash equivalents	31 March 2015	31 March 2014
ash on hand		
alances with scheduled banks	16,500	14.310
On current accounts	2 000 000	
	3,086,637	1,529,328
		1,543,638

Notes

1. The figures in brackets represent outflows.

2. Previous periods' figures have been regrouped / reclassified, wherever necessary, to confirm to current year presentation.

As per our report of even date

For S R B C & CO Life Chartered Account of S First registration from Per: 324982E

per Paul Alva Partner Membership No: 105754

hh tha K. M. Naithani

Director DIN: 01156617

For and on behalf of board of directors of Zuari Rotem Speciality Fertilizers Limited

N. Suresh Krishnan

Director DIN: 00021965

Sachin Patil Company Secretary Membership No.: A31286

Place: Gurgaon Date: May 8, 2015

Place: Gurgaon Date: May 8, 2015

Place: Gurgaon Date: May 8, 2015

Place: Pune Date: JUN 2015







Zuari Rotem Speciality Fertilizers Limited Notes to financial statements for the year ended March 31, 2015 All amounts in Rupees unless otherwise stated

1. Corporate Information

Zuari Rotem Speciality Fertilizers Limited ("the Company") was formed as a joint venture pursuant to the agreement between Rotem Amfert Negev Limited ("Rotem") and Zuari Agro Chemicals Limited ("Zuari") dated August 3, 2007 with both Rotem and Zuari holding 50% each in the equity share capital of the Company.

Rotem has the experience and know-how for manufacture of Solid Water Soluble fertilizers and related products and Zuari has necessary experience in manufacture, distribution, marketing and sale of fertilizers. The joint venture was entered into for conducting business in manufacturing, trading and marketing of fertilizer products for mutual benefit of both the parties.

The manufacturing facilities of the Company are located at Baramati, near Pune in Maharashtra and the Company commenced its commercial production from March 27, 2010.

2.1 Basis of preparation

The financial statements of the Company have been prepared in accordance with generally accepted accounting principles in India (Indian GAAP). The Company has prepared these financial statements to comply in all material respects with the accounting standards notified under section 133 of the Companies Act 2013 read together with paragraph 7 of the Companies (Accounts) Rules 2014. The financial statements have been prepared on an accrual basis and under the historical cost convention, except in case of derivative instruments which have been measured at fair value.

The accounting policies adopted in the preparation of financial statements are consistent with those of previous year.

2.II Summary of significant accounting policies

a. Use of estimates

The preparation of financial statements in conformity with Indian GAAP requires the management to make judgments, estimates and assumptions that affect the reported amounts of revenues, expenses, assets and liabilities and disclosure of contingent liabilities at the end of the reporting period. Although these estimates are based upon management's best knowledge of current events and actions, uncertainty about these assumptions and estimates could result in the outcomes requiring a material adjustment to the carrying amounts of assets or liabilities in future periods.

b. Tangible fixed assets

Fixed assets are stated at cost, net of accumulated depreciation and accumulated impairment losses, if any. The cost comprises the purchase price and borrowing costs if capitalisation criteria are met and directly attributable cost of bringing the asset to its working condition for the intended use. Any trade discounts and rebates are deducted in arriving at the purchase price. The manufacturing costs of internally generated assets comprise direct costs and attributable overheads.





Subsequent expenditure related to an item of fixed asset is added to its book value only if it increases the future benefits from the existing asset beyond its previously assessed standard of performance. All other expenses on existing fixed assets, including day-to-day repair and maintenance expenditure and cost of replacing parts, are charged to the statement of profit and loss for the period during which such expenses are incurred.

Gains or losses arising from derecognition of fixed assets are measured as the difference between the net disposal proceeds and the carrying amount of the asset and are recognised in the statement of profit and loss when the asset is derecognised.

c. Depreciation on tangible fixed assets

From the current year, Schedule XIV of the Companies Act, 1956 has been replaced by Schedule II to the Companies Act, 2013, which prescribes useful lives for fixed assets. Considering the applicability of Schedule II, the management has reestimated useful lives and residual values of its fixed assets and depreciation is provided on the straight line method ('SLM') unless otherwise stated, pro-rata to the period of use of assets based on the useful lives.

The Company has used the following lives to provide depreciation on its tangible assets:

Type of asset	Useful lives (years)	· · · · · · · · · · · · · · · · · · ·
Factory building	30	
Plant and machinery	15	
Plant and machinery - Electrical	10	
Lab equipments	10	
Office equipments	5	
Computers	3	
Computer server	6	7 × 1
Furniture and fixtures	10	
Vehicles	8	

Leasehold land is amortised on a straight line basis over the period of lease i.e. up to 95 years.

d. Intangible assets

Intangible assets acquired separately are measured on initial recognition at cost. Following initial recognition, intangible assets are carried at cost less accumulated amortisation and accumulated impairment losses, if any. Internally generated intangible assets are not capitalised and expenditure is reflected in the statement of profit and loss in the year in which the expenditure is incurred.

The amortisation period and the amortisation method are reviewed at least at each financial year end. If the expected useful life of the asset is significantly different from previous estimates, the amortisation period is changed accordingly. If there has been a significant change in the expected pattern of economic benefits from the asset, the amortisation method is changed to reflect the changed pattern. Such changes are accounted for in accordance with AS 5 Net Profit or Loss for the Period, Prior Period Items and Changes in Accounting Policies.





Zuari Rotem Speciality Fertilizers Limited Notes to financial statements for the year ended March 31, 2015

All amounts in Rupees unless otherwise stated

Gains or losses arising from derecognition of an intangible asset are measured as the difference between the net disposal proceeds and the carrying amount of the asset and are recognised in the statement of profit and loss when the asset is derecognised.

Computer software is amortised on a straight-line basis over its useful life of 3 years (as per management estimate).

e, Leases

Where the Company is a lessee

Leases, where the lessor effectively retains substantially all the risks and benefits of ownership of the leased item, are classified as operating leases. Operating lease payments are recognised as an expense in the statement of profit and loss on a straight-line basis over the lease term. Initial direct costs such as legal costs, brokerage costs, etc. are recognised immediately in the statement of profit and loss.

f. Borrowing costs

Borrowing cost primarily includes interest, amortisation of anciliary costs incurred in connection with the arrangement of borrowings and exchange differences arising from foreign currency borrowings to the extent they are regarded as an adjustment to the interest cost.

Borrowing costs directly attributable to the acquisition, construction or production of an asset that necessarily takes a substantial period of time to get ready for its intended use or sale are capitalised as part of the cost of the respective asset. All other borrowing costs are expensed in the period they occur.

g. Government grants and subsidies

Grants and subsidies from the government are recognised when there is reasonable assurance that (i) the Company will comply with the conditions attached to them, and (ii) the grant/subsidy will be received.

When the grant or subsidy relates to revenue, it is recognised as income on a systematic basis in the statement of profit and loss over the periods necessary to match them with the related costs, which they are intended to compensate. Where the grant relates to an asset, it is recognised as deferred income and released to income in equal amounts over the expected useful life of the related asset.

h. Inventories

Raw materials and packing materials are valued at lower of cost and net realizable value. However, materials and other items held for use in the production of inventories are not written down below cost if the finished products in which they will be incorporated are expected to be sold at or above cost. Cost of raw materials and packing materials is determined on a weighted average basis.

Traded goods are valued at lower of cost and net realisable value. Cost includes cost of purchase and other costs incurred in bringing the inventory to their present location and condition. Cost of traded goods is determined on a weighted average basis



for



All amounts in Rupees unless otherwise stated

Work-in-progress and finished goods are valued at lower of cost and net realizable value. Cost includes direct materials and labour and a proportion of manufacturing overheads based on normal operating capacity. Cost of finished goods includes excise duty and is determined on a weighted average basis.

Net realizable value is the estimated selling price in the ordinary course of business, less estimated costs of completion and estimated costs necessary to make the sale.

i. Revenue recognition

Revenue comprises sale of solid water soluble fertilizers and related products and interest. Revenue is recognised to the extent it is probable that the economic benefits will flow to the Company and that the revenue can be reliably measured. The company collects excise duty, sales taxes and value added taxes (VAT) as applicable on behalf of the government and therefore, these are not economic benefits flowing to the Company. Hence, they are excluded from revenue.

Excise duty deducted from revenue (gross) is the amount that is included in the revenue (gross) and not the entire amount of liability arising during the year.

Sales

Revenue from sale of goods is recognised in the statement of profit and loss when the significant risks and rewards in respect of ownership of goods has been transferred to the buyer, usually on delivery of goods.

Interest income

Interest income is recognised on a time proportion basis taking into account the amount outstanding and the rate applicable.

j. Foreign currency transactions

i. Initial recognition

Foreign currency transactions are recorded in the reporting currency, by applying to the foreign currency amount the exchange rate between the reporting currency and the foreign currency at the date of the transaction.

li. Conversion

Foreign currency monetary items are retranslated using the exchange rate prevailing at the reporting date. Non-monetary items, which are measured in terms of historical cost denominated in a foreign currency, are reported using the exchange rate at the date of the transaction. Non-monetary items, which are measured at fair value or other similar valuation denominated in a foreign currency, are translated using the exchange rate at the date when such value was determined.

iii. Exchange differences

Exchange differences arising on the settlement of monetary items, or on reporting such monetary items of Company at rates different from those at which they were initially recorded during the year, or reported in previous financial statements, are recognised as income or expense in the year in which they arise.

iv. Forward exchange contracts entered into to hedge foreign currency risk of an existing asset/ liability







Zuari Rotem Speciality Fertilizers Limited Notes to financial statements for the year ended March 31, 2015 All amounts in Rupees unless otherwise stated

The premium or discount arising at the inception of forward exchange contract is amortised and recognised as an expense/ income over the life of the contract. Exchange differences on such contracts are recognised in the statement of profit and loss in the period in which the exchange rates change. Any profit or loss arising on cancellation or renewal of such forward exchange contract is also recognised as income or as expense for the period.

k. Derivatives

As per the Institute of Chartered Accountants of India ('ICAI') announcement, derivative contracts, other than those covered under AS-11, are marked to market on a portfolio basis and the net loss after considering the offsetting effect on the underlying hedge Items is charged to the statement of profit and loss. Net gains on marked to market basis are not recognised.

Retirement and other employee benefits

Retirement benefit in the form of provident fund is a defined contribution scheme. Contributions to the provident fund are charged to the statement of profit and loss for the year when the contributions are due. The Company has no obligation other than the contribution payable to the provident fund. The Company has a defined benefit gratuity plan ("Gratuity Scheme"). Every employee who has completed one year of service is eligible to receive gratuity on resignation/ retirement at 15 days salary (last drawn salary) for each completed year of service. The Gratuity Scheme is unfunded. The Company has not performed any separate actuarial valuation for determining its liability under the Gratuity Scheme as at March 31, 2015 since the number of employees of the Company is below 50 and the Company estimates the impact of actuarial valuation to be negligible. The liability as at March 31, 2015, as reflected in the financial statements, has been determined on gross undiscounted basis.

The Company has a leave encashment plan ("Leave Plan") which is in the nature of a long-term employee benefit. The Leave Plan Is unfunded. The Company has not performed any separate actuarial valuation for determining its liability under the Leave Plan as at March 31, 2015 since the number of employees of the Company is below 50 and the Company estimates the impact of actuarial valuation to be negligible. The liability as at March 31, 2015 as reflected in the financial statements, has been determined on gross undiscounted basis. The Company presents its entire liability under the Leave Plan as a current liability in the balance sheet as it does not have an unconditional right to defer settlement in 12 months after the reporting date.

m. Taxes on income

Tax expense comprises current and deferred tax. Current income-tax is measured at the amount expected to be paid to the tax authorities in accordance with the Income-tax Act, 1961 enacted in India and tax laws prevailing in the respective tax jurisdictions where the Company operates. The tax rates and tax laws used to compute the amount are those that are enacted or substantively enacted, at the reporting date. Current income tax relating to items recognised directly in equity is recognised in equity and not in the statement of profit and loss.



Br



All amounts in Rupees unless otherwise stated

Deferred income taxes reflect the impact of timing differences between taxable income and accounting income originating during the current year and reversal of timing differences for the earlier years. Deferred tax is measured using the tax rates and the tax laws enacted or substantively enacted at the reporting date. Deferred income tax relating to items recognised directly in equity is recognised in equity and not in the statement of profit and loss.

Deferred tax liabilities are recognised for all taxable timing differences. Deferred tax assets are recognised for deductible timing differences only to the extent that there is reasonable certainty that sufficient future taxable income will be available against which such deferred tax assets can be realized. In situations where the Company has unabsorbed depreciation or carry forward tax losses, all deferred tax assets are recognised only if there is virtual certainty supported by convincing evidence that they can be realized against future taxable profits.

At each reporting date, the Company re-assesses unrecognised deferred tax assets. It recognises unrecognised deferred tax asset to the extent that it has become reasonably certain or virtually certain, as the case may be, that sufficient future taxable income will be available against which such deferred tax assets can be realized.

The carrying amount of deferred tax assets are reviewed at each reporting date. The Company writes-down the carrying amount of deferred tax asset to the extent that it is no longer reasonably certain or virtually certain, as the case may be, that sufficient future taxable income will be available against which deferred tax asset can be realized. Any such write-down is reversed to the extent that it becomes reasonably certain or virtually certain, as the case may be, that sufficient future taxable income will be available.

Deferred tax assets and deferred tax liabilities are offset, if a legally enforceable right exists to set-off current tax assets against current tax liabilities and the deferred tax assets and deferred taxes relate to the same taxable entity and the same taxation authority.

Minimum alternate tax (MAT) paid in a year is charged to the statement of profit and loss as current tax. The Company recognises MAT credit available as an asset only to the extent that there is convincing evidence that the Company will pay normal income tax during the specified period, i.e., the period for which MAT credit is allowed to be carried forward. In the year in which the Company recognises MAT credit as an asset in accordance with the Guldance Note on Accounting for Credit Available in respect of Minimum Alternative Tax under the Income-tax Act, 1961, the said asset is created by way of credit to the statement of profit and loss and shown as "MAT Credit Entitlement." The Company reviews the "MAT credit entitlement" asset at each reporting date and writes down the asset to the extent the Company does not have convincing evidence that it will pay normal tax during the specified period in future.

n. Segment reporting

The Company's operations predominantly comprise of only one segment, i.e. manufacture and trading of fertilizers. In view of the same, separate segmental information is not required to be disclosed as per the requirements of Accounting Standard (AS) 17: Segment Reporting.







Zuari Rotem Speciality Fertilizers Limited Notes to financial statements for the year ended March 31, 2015 All amounts in Rupees unless otherwise stated

o. Earnings/(loss) per share

Basic earnings/(loss) per share are calculated by dividing the net profit / (loss) for the period attributable to equity shareholders (after deducting preference dividends and attributable taxes) by the weighted average number of equity shares outstanding during the period. The weighted average number of equity shares outstanding during the period are adjusted for any bonus shares issued during the year and also after the balance sheet date but before the date the financial statements are approved by the board of directors.

For the purpose of calculating diluted earnings/(loss) per share, the net profit/(loss) for the period attributable to equity shareholders and the weighted average number of shares outstanding during the period are adjusted for the effects of all dilutive potential equity shares.

The number of equity shares and potentially dilutive equity shares are adjusted for bonus shares as appropriate. The dilutive potential equity shares are adjusted for the proceeds receivable, had the shares been issued at fair value. Dilutive potential equity shares are deemed converted as of the beginning of the period, unless issued at a later date.

p. Provisions

A provision is recognised when the Company has a present obligation as a result of past events; it is probable that an outflow of resources will be required to settle the obligation and in respect of which a reliable estimate can be made of the amount of obligation. Provisions are not discounted to their present value and are determined based on best estimate required to settle the obligation at the balance sheet date. These estimates are reviewed at each balance sheet date and adjusted to reflect the current best estimates.

q. Contingent liabilities

A contingent liability is a possible obligation that arises from past events whose existence will be confirmed by the occurrence or non-occurrence of one or more uncertain future events beyond the control of the Company or a present obligation that is not recognised because it is not probable that an outflow of resources will be required to settle the obligation. A contingent liability also arises in extremely rare cases where there is a liability that cannot be recognised because it cannot be measured reliably. The Company does not recognise a contingent liability but discloses its existence in the financial statements unless the possibility of an outflow is remote.

r. Cash and cash equivalents

Cash and cash equivalents for the purpose of cash flow statement comprise cash at bank and in hand, cheques on hand and short-term investments with an original maturity of three months or less.

s. Measurement of EBITDA

The Company has elected to present earnings before interest, tax, depreciation and amortisation ('EBITDA') as a separate line item on the face of the statement of profit and loss. In the measurement of EBITDA, the Company does not include depreciation and amortisation expense, finance cost, finance income, exceptional and extraordinary items and tax expense.



May



3 Share capital

Authorised Shares	31 March 2015	31 March 2014
7,000,000 (March 31, 2014: 7,000,000) equity shares of Rs. 10 each	70,000,000	
Issued, subscribed and fully paid-up shares	70,000,000	70,000,000
6,915,002 (March 31, 2014: 6,915,002) equity shares of Rs. 10 each fully paid up. Of the above 6,915,002 (March 31, 2014: 6,915,002) equity shares are held equally by Zuari Agro Chemicals Limited (formerly known as Zuari Holdings Limited) and Rotem Amfert Negev Limited, joint venturer.	69,150,020	69,150,020
Total Issued, subscribed and fully paid-up share capital	,	
 Reconciliation of the shares outstanding at the beginning and at the end of reporting year 	69,150,020	69,150,020
Mark I A an	31 March 2015	31 March 2014
At the beginning of the year Issued during the year Outstanding at the end of the year	Nos. 6,915,002	Nos. 6,915,002
and of the year	6,915,002	6,915,002

b. Terms/ rights attached to equity shares

The Company has only one class of equity shares having a par value of Rs. 10 per share. The two joint venture (JV) investors hold 50% of share capital

The lock-in period of the equity shares was 5 years. After the lock-in period, a party may transfer its shares only after the other party has been granted

Each venturer shall be entitled to voting rights to the extent of their shareholding i.e. 50%.

c. Details of shareholders holding more than 5% shares in the Company

		ch 2015		31 March	2014
Rotem Amfert Negev Limited Zuari Agro Chemicals Limited (formerly known as Zuari Holdings Limited)	No 3,457,501 3,457,501	% holding	50% 50%	No 3,457,501 3,457,501	% holding 50% 50%

As per records of the company, including its register of shareholders/ members and other declarations received from shareholders regarding beneficial interest, the above shareholding represents both legal and beneficial ownerships of shares.

d. Shares held by holding/ ultimate holding company and/ or their subsidiaries/ associates

As the company is a joint venture company, it does not have a holding / ultimate holding company,

e. Aggregate number of bonus shares issued, shares issued for consideration other than cash and shares bought back during the period of five years immediately preceding the reporting date

As the company has not issued any bonus shares / shares for consideration other than cash / has not bought back shares during the period of five years Immediately preceding the reporting date, aggregate number of bonus shares issued, shares issued for consideration other than cash and shares bought

4 Reserves and surplus

Surplus in the statement of profit and loss					31 March 2015	31 March 2014
Balance as per last accounts Add: profit / (loss) for the year	•		•	·	4,093,722 14,356,849	41,197,102 (37,103,380)
Net surplus in the statement of profit and loss					18,450,571	4,093,722

5 Long-term barrowings

M	
:erm	loans

		Non-current p	portion	Current mat	urities
·		31 March 2015	31 March 2014	31 March 2015	31 March 2014
Indian rupee loan from banks (secured)		•		•	
	-	<u>*</u>			31,290,000
-	•	*			31,290,000
Indian rupee loan has been availed from Corporation repayable in 54 monthly instalments starting from C	n Bank and carries floatin	g interest rate at Corporation	Bank Base Rate plus 1.859	%. The loan is	

repayable in 54 monthly instalments starting from October 2010.

The loan is secured by first charge against the factory land and building, plant and machinery, movable assets of the project and a negative lien on the assets of the Company.





Zuarl Rotem Speciality Fertilizers Limited Notes to financial statements for the year ended March 31, 2015 its in Rupees unless otherwise stated

ji ai	mounts in Rupees unless otherwise stated				31 March 2015	31 March 2014
6	Deferred tax Habilities (net) Deferred tax Hability				19,398,651	21,733,553 1,924,445
	Fixed assets: Impact of difference between tax PSI grant receivable [Refer sub-note (a) to note 7]				19,398,651	23,657,998
	PSI digir i contrant from		•			
	Deferred tax assets				-	3,336,834 319,573
	Deferred income [Refer sub-note (a) to note 7] Impact of expenditure charged to the statement of profit and loss is	n the current ye	ar but allowed for tax		. 207,440	325,575
	Impact of expenditure charged to the statement of posterior purpose on payment basis				207,440	3,656,407
	purpose on poyments and			***************************************	19,191,211	20,001,591
	Net deferred tax itabilities			*******	- IACAT THE CONTRACT OF THE CO	
		•			Curren	
7	Other liabilities		Non-current 31 March 2015	31 March 2014	31 March 2015	31 March 2014
	of the balance		14,351,421	9,203,535	1,528,869	613,569 31,290,000
	Deferred income [Refer note (a) below] Current maturities of long-term borrowings (Refer note 5)		•	-	198,333	-
	Interest accrued but not due on borrowings				•	323,572
	Interest accrued and due on borrowings		-	_	294,251	229,739
	Employee balances				4,394,995	921,412
	Stehnbory dues		•	. •	1,424,493	719,975
	Derivative liabilities - forward contracts payable	•	•		659,748	34,098,267
	Creditors for fixed assets		14.351.421	9,203,535	8,500,689	34,030,207

a) Industrial Promotion Subsidy (IPS) under Package Scheme of Incentives (PSI) 2007

The Company has been granted Eligibility Certificate by the Directorate of Industries, Government of Maharashtra vide letter No JDI/PUNE/PSI-2007/EC-12/2012/732 dated July 19, 2012. As per the Eligibility Certificate, the Company is entitled to:

- a) Electricity Duty exemption for a period of 15 years from the date of commercial production.
- b) 25% refund of annual VAT and CST liability (after set-off) on sale of manufactured goods.

In terms of the Accounting Standard (AS 12) "Accounting for Government Grants", the eligible incentive is considered as a capital grant and has been set-up as deferred income, being recognised in the statement of profit and loss over the life of the eligible fixed assets.

Incentive receivable in respect of VAT and CST liability aggregating Rs. 15,880,290 as at March 31, 2015 has been set up as deferred income and is being recognised in the statement of profit and loss on systematic basis over the life of the eligible fixed assets. During the year, Rs. 1,528,869 (March 31, 2014; Rs. 2014; Rs. 613,569) has been cradited to the statement of profit and loss. The Company received an amount of Rs. 2,924,000 (March 31, 2014; Rs. 11) from the pale that the statement of profit and loss. Nii) from the sales tax department as refund claims.

Incentive in respect of electricity duty exemption is accounted for during the year as a reduction from the electricity charges (i.e. the electricity charges recognised in note 24 are considered net of electricity duty as per payments made to the electricity board).

	tono Billiana in trade				
	Provisions	lawa tana	Short-term		
۰	Linestone	Long-tern 31 March 2015	31 March 2014	31 March 2015	31 March 2014
	Provision for employee benefits	44 335	394,424	276,076	-16
	Provision for gratuity	44,225		351,027	388,727
	Provision for leave benefits	44,225	394,424	627,103	388,727
				627,103	388,727
		44,225	394,424	627,103	300,727
					•
		*		31 March 2015	31 March 2014
9	Short-term borrowings			•	
-				66,417,510	50,743,256
	Cash credit from banks (secured) [Refer (a) below]	•		45,577,995	20,156,134
	Puvers' credit (unsecured) [Refer (b) below]	•		49,991,970	
	Bills discounting (unsecured) [Refer (c) below]			161,987,475	70,899,390
			FOR		

- a) Cash credit is availed from Corporation Bank and carries floating rate of interest at Base rate plus 1.85%. Cash credit from bank is repayable on demand and is secured by hypothecation of inventory, book debts and all current assets.
- b) Buyers' credit is obtained from Corporation Bank, carries interest rate of 1% and has a tenure upto 6 months.
- c) Bill discounting facility of Rs. 50,000,000 has been availed during the year from HDFC Bank. The facility availed has a maturity of 3 months.

10 Trade payables

31 March	2015	31	March	2014

Trade payables (Refer note 34) [includes payable to venturer: Rs. 20,245,090 (March 31, 2014: Rs. 36,770,417]

1	83,504,844	91,553,000
•	83,504,844	91,553,000



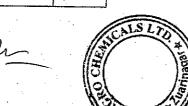




ended March 31, 2015

11(a) Tangible assets

Particulars	Land - leasehold	Buildings	Plant and machinery	Electrical equipments	Laboratory equipment	Office	Computers	Furniture and	Vehicles	Total
Cost Af April 1, 2013	2,498,807	89,285,980	70,621,429	20.120.329	2.804.704	4 651 500				
Additions Disposals	1	153,050	982'909			-	142,207	46 350	1,417,837	191,936,514
At March 31, 2014	2,498,807	89,439,030	71,228,215	20,120,329	2,804,704	1,651,528	1,153,749	2,570,708	1,417,837	- 192.884.907
Additions Disposals At March 31, 2015	2,498,807	19,759	228,111 229,644 71,226,682	20,120,329	2,804,704	399,112	161,193	1,680,470	1.417.837	247,870 2,470,419 190,662,358
Depreciation										
At April 1, 2013	126,756	8,852,979	9,758,288	2,842,309	384,839	245,305	704,697	210 375	482 101	000000
Charge for the year Disposals	26,302	2,982,152	3,369,933	955,716	133,158	228,921	200,584	159,471	134,695	8.190.932
At March 31, 2014	153,058	11,835,131	13,128,221	3,798,025	517,997	474,026	905,281	369,846	617.796	31,799,381
Charge for the year Disposals	26,285	2,980,089	4,910,475	2,695,276	372,321	385,543	86,448	202,489	213,548	11.872.474
At March 31, 2015	179,343	14,815,220	18,009,481	6,493,301	890,318	732,126	108,462	249,782	7 20 20 8	514,902
Net block								200	1	43,430,933
At March 31, 2014 At March 31, 2015	2,345,749	77,603,899 74,643,569	58,099,994	16,322,384	2,286,707	1,177,502	248,468 109,289	2,200,862	890,041	161,085,526 147,505,405







	Computer	Total	
Particulars	software		
Cost			
At March 31 2013	81,186	81,186 16,500	
Additions	'	•	
44 Water 31 2014	97,686	97,686	
Additions	•	1 1	
Disposals	<u>-</u>		
At March 31 2015	97,686	92,686	
Amortization			
At March 31 2013 Change for the year	62,222 13,418	62,222 13,418	
Oisposais At March 31 2014	75,640	75,640	
Charge for the year	12,916	12,916	
At March 31 2015	88,556	88,556	
Net block At March 31 2014 At March 31 2015	22,046 9,130	22,046 9,130	
	-		1

11 (b) Intangible assets



Der



12	Loans and advances (unsecured, considered good, unless otherwise stated)		·		178
	3-1-7, 4-11-30 5015/11/50 516600)	Non-curren	it	Current	,
	and the late of th	31 March 2015	31 March 2014	31 March 2015	31 March 2014
	Security deposits	414,851	1,241,575		12,266,834
	PSI grant receivable [Refer sub-note (a) to note 7]	7,620,903	2,737,798	2,708,950	2,924,000
	Advances recoverable in cash or kind	. · · · · · · · · · · · · · ·	_,,,,,	1,176,596	2,324,000
	Balance with statutory/government authorities	-		319,901	236,813
	Prepaid expenses	_		1,750,245	619,132
	Advances to employees	-	•	2,857	015/132
	Advance income tax (net of provision for tax)			3,573,314	2,390,350
	· · · · · · · · · · · · · · · · · · ·	8,035,754	3,979,373	9,531,863	18,437,129
13	Other assets (unsecured, considered good, unless otherwise stated)				
	other assets (disecuted, considered good, unless otherwise stated)				
		Non-carren		Corrent	
		31 March 2015	31 March 2014	31 March 2015	31 March 2014
	MAT credit entitlement	7 402 762	£ 495 604	•	
	Interest receivable	7,493,762	6,475,821	· - ·	٠ -
	Unamortised premium on forward contracts	•	-	1,263,518	3,014,804
		7,493,762	5 67F 604	1,487,183	
	· · ·	71-33/702	6,475,821	2,750,701	3,014,804
			•		
14	Inventories (valued at lower of cost and net realisable value)		*	31 March 2015	31 March 2014
	Para makanlah Fire-bada a la bada a sa		The second second		0.4 Halli 2024
	Raw materials [including material in transit Rs. Nil (March 31, 2014: 8,477,636) Finished goods)]		63,786,678	48,390,940
	Traded goods			1,404,485	15,544,795
	Packing material			1,950,218	11,437,774
	Facility indicates			4,862,516	6,442,882
		•	_	72,003,897	81,816,391
	•		•		
15	Trade receivables				
		*		31 March 2015	31 March 2014
	Unsecured, considered good				
	Outstanding for a period exceeding six months from the date they are due for p	avment			
	Other receivables	a y mante		1,747,075	93,370
			_	123,626,835	23,314,584
			-	125,373,910	23,407,954
	Trade payables include receivable from venturer: Rs. 123,864,438 (March 31, 2	014: Rs. 19,866,688).			
16	Cash and bank balances				*
*0	Cash and bank palances				
	•	Non-current		Current	
	Cash and cash equivalents	31 March 2015	31 March 2014	31 March 2015	31 March 2014
	Cash on hand	•			
	Balances with scheduled banks - on current accounts		-	16,500	14,310
				3,086,637	1,529,328
		*	· ·	3,103,137	1,543,638
	Other bank balances	- *			*
	Deposits with original maturity more than 3 months				
	but less than 12 months	· -	•		
			· · · · · · · · · · · · · · · · · · ·		
	-		*		-
	· · · · · · · · · · · · · · · · · · ·				

Ron





3,103,137

1.3

11.								
ari R	otem Speciality Fertilizers Limited of financial statements for the year of th	nded March 31, 20	15					
es t	o financial statements for the year	Manual I I I I I I I I I I I I I I I I I I I						
mol	unts in Rupees unless otherwise stated			•			31 March 2015	31 March 2014
R	evenue from operations	1.			•			
_							444,454,967	176,623,394
S	ale of products					÷	215,918,835	196,197,953
	nished goods		•				660,373,802	372,821,347
Tr	raded goods						4,636,044	1,870,940
	ess: excise duty #				•		655,737,758	370,950,407
		,		*.		=		
				s han book rod	uced from sales	in the statement	of profit and loss and	
#	Excise duty on sales amounting to Rs. 4	,636,044 (March 31,	2014:RS, 1,8/0,94	1 2014: (Rs. 2	9,455)) has bee	n considered as (i	ncome) in note 24.	
- 211	Excise duty on sales amounting to Rs. 4 xcise duty on (increase) / decrease in sto	ock amounting to (Rs	, 164,01/) (Marcin 2	1, 20111 (11)				
				•				
t	petalls of products sold (net of excise	a duty)					31 March 2015	31 March 2014
	· · · · · · · · · · · · · · · · · · ·					•	371,843,345	134,176,489
F	inished goods sold						371,040,540	17,500,454
	ooma						17,791,511	9,226,165
	shikhar	•					12,738,534	8,896,000
	Jttam Recharge		4				37,445,533	4,953,346
	Chetna						439,818,923	174,752,454
	Avishkar			•		_	439,610/25	
,							31 March 2015	31 March 2014
					•		121,341,904	92,594,387
•	Traded goods sold				:		79,058,362	71,400,896
	Boost						15,518,569	18,348,196
	Atom			•			13,510,503	7,221,159
-	Uttam Recharge							5,398,565
	Mahanidhi	•						623,000
	Duindaar							611,750
	MKP						_	
	Ohamaal			•			215,918,835	196,197,953
	•							
	-						655,737,758	370,950,407
			*					31 March 2014
		•					31 March 2015	ST MRICH TOTA
B	Other Income						40 5 6#6	442,056
							105,658	613,56
	Provisions written back			•			1,528,869	325,75
	Incentive under PSI scheme [Refer sub-	-note (a) to note /]			4.7	*	235,540	1,381,38
	Scrap sale						1,870,067	1,001,00
		•	-		• •		ma 44 0.04 M	31 March 201
	•						31 March 2015	37 March TOY
L9	finance income							
	•						•	67
	Interest income	2.5					4 505 540	3,014,12
	From banks						1,263,518 1,263,518	3,014,80
	From others	•					1,203,518	3/02/100
	· · · · · · · · · · · · · · · · · · ·	et e	•				31 March 2015	31 March 201
							31 Matcu vara	Av Main was
20	Cost of raw materials consumed					•	48,390,940	51,745,0
				-				302,214,7
	Inventory at the beginning of the year	. •					385,249,313	353,959,8
	Add: Purchases						433,640,253	48,390,9
			•				63,786,678	169,107,1
	Less: Inventory at the end of the year			-			46,676,242	136,461,8
	Less: Transferred to traded goods		•		•		323,177,333	130,702,0
	Cost of raw materials consumed							
					•		Ma 40 MA4E	31 March 2
			٠.			•	31 March 2015	44,984,6
	Details of raw materials consume	Q.		* . V			112,979,725	33,945,2
	KNO3						76,038,371	33,945,2 31,867,3
	MKP						76,712,433	
	MAP				•		33,270,629	
	Urea						16,369,100	
	AS						7,807,075 323,177,333	

Low





	and an area of treated Books						
	Parada and a second a second and a second and a second and a second and a second and a second and a second and a second and a second and a second an					31 March 2015	31 March 2014
	Purchase of traded goods					•	
	Transferred from raw materials					140,802,836	1,326,686
		•				46,676,242	169,107,111
	Details of purchase of traded goods				No.	187,479,078	170,433,797
	Atom					31 March 2015	31 March 2014
	Uttam Recharge		•			68,247,746	63,331,415
	Boost					6,631,725	26,369,080
	Dhamaal					111,491,059	68,002,384
	Mahanidhi	• *					855,705
	Dumosar					•	5,264,055
	Others					-	6,611,158
	· ·					1,108,548	
	Barteria and	•			-	187,479,078	170,433,797
	Details of inventory of traded goods Ultam Recharge						
	Dumdaer						
	Atom	÷		•		20,796	7,371,620
	Boost	•				# FAT	2,019,230
	Others					897,568	1,416,416
	00.013	•				1,031,854	23,263
					_	1,950,218	607,245
22	Decrease/(increase) in inventories of fin				-	#\200\ETG	11,437,774
	and the state of t	sned goods and traded goods		•			
	Inventory at the end of the year			4		31 March 2015	31 March 2014
	Finished goods						
	Traded goods			,		1,404,485	15,544,795
	•					1,950,218	11,437,774
	Inventory at the beginning of the year	3				3,354,703	26,982,569
	Finished goods						7 7 .
	Traded goods			•		15,544,795	17,459,954
	-			i i		11,437,774	15,431,055
						26,982,569	32,891,010
	٠.					23,627,866	5,908,441
	Details of inventory of finished goods						- Company
	Poorna 19 (Manufactured)					31 March 2015	31 March 2014
	Satej					239,052	13,991,626
	Chetna					190,710	` , '-
	Avishkar	•				8,486	217,047
	•	•				966,237	1,336,122
		* 1				1,404,485	15,544,795
	Details of inventory of traded goods	•					· ·
	MAP (Atom)			•		DOY Eco	
	MKP (Boost)					897,568 1,031,854	1,416,416
	UR MAP					20,796	23,262
	Uttam Recharge-KNO3 Damdar-KNO3					. 40,730	7,371,620
	Damak-MAP						2,019,231
	Mahanidhi-MKP						300,477
	nananan-hr.					· · · · · · · · · · · · · · · · · · ·	306,768
						1,950,218	11,437,774
					-		
23	Employee benefits expense					•	
						71 Mauri 2012	
		•				31 March 2015	31 March 2014
	Salaries, wages and bonus					4,768,331	7 247 54-
	Contribution to statutory funds					263,715	7,845,267
	Gratuity and compensated absences					(3,832)	460,538
	Total	·				(2,002)	248,923



Total





8,554,728

5,028,214

Zuari Rotem Speciality Fertilizers Limited Notes to financial statements for the year ended March 31, 2015 All amounts in Rupees unless otherwise stated

							31 March 2015	31 March 2014	i
24 0	ther expanses				·			7,084,722	
			•				14,972,938		
	acking material consumed						1,184,945	769,147	
R	epairs and maintenance						2,309,286	2,052,275	
P	ower and fuel [Refer sub-note (a) to note 7]	•					1,671,684	1,213,460	
	actory expenses		4.5				1,322,529	1,209,484	
	ecurity charges						3,584,470	2,402,893	
	-Larry sharmen	•					(164,017)	(29,455)	
Ţ	apour charges ncrease/ (decrease) in excise duty on closing stock o	of finished goods (refer	note 17)				797,626	991,919	
	hsurance						1,342,569	2,177,786	
-							42,778	50,914	
	lent							596,009	
	Printing and stationary	•					435,817		
	Communication expenses						710,295	637,080	•
. 4	Auditors' remuneration	•		100			313,928	13,538	
	Rates and taxes				٠.		6,270,087	4,830,240	
. 1	Legal and professional charges						89,957	236,665	
- 1	Advertisement and sales promotion	·					1,415,135	1,200,706	
	Packing and forwarding						19,473,692	5,984,097	
	Carriage outward						1,841,817	2,333,546	
	Travelling and conveyance						9,043,725		-
	Royalty		•				11,331,405	30,230,120	13
	KOYBICY			,			1,043,671	50/250/240	$-\langle \cdot \rangle$
	Exchange differences (net)							1,295,111	49.00
	Loss on sale of assets						1,305,108		
	Miscellaneous expenses				-		80,339,445	65,280,257	
							'		
	Payments to auditor							***************************************	
	As auditor:					1.	561,800	500,000	
	Audit fee	,					112,360	100,000	
	Tax audit fee						36,135	37,080	
	Reimbursement of expenses (includes service tax)					_	710,295	637,080	
	,								
		.*					31 March 2015	31 March 2014	
25	Depreciation and amortisation expense								
					4.		11,872,474	8,190,932	
	Depreciation of tangible assets		•				12,916	13,418	
	amortisation of intangible assets	*	•				11,885,390	8,204,350	3
				•					
							31 March 2015	31 March 2014	
26	Finance costs								
20	Littleting coars						13,430,031	15,020,738	
	Interest expense on borrowings						357,517	183,771	
	Interest expense on borrowings						13,787,548	15,204,509	
	Bank charges and other finance costs					-	13,767,340	the second secon	•
	•						31 March 2015	31 March 201	4
22	Earnings per share	,					31 March Young		
٠,			ano						
	The following reflects the profit and share data use	id in basic and diluted t	EN2 Collibriations						4,
							14,356,849	(37,103,380	
	Profit / (loss) after tax	ما دارد داد داد ما مازاده م	A EDS				6,915,002	6,915,00	
	Welchted average number of equity shares in Calc	ulating basic and dilute	u pro	•			2.08	(5.37	$T \subset$
	Earnings / (Loss) per share (basic and dilute	ed)						•	-
	management server 1				•				
20	Leases								
4) (ALLIA CO)					-	•		

Where the company is a lessest

During the year, the Company has taken office premises, residential premises and vehicles on operating leases. The leases have a life of between 4 years and 95 years. There are no restrictions placed upon the company by entering into these leases.

Future minimum rentals payable under non-cancellable operating leases are as follows:

Within one year After one year but not more than five years More than five years 31 March 2015 31 March 2014 676,572 676,572 363,448 1,040,020







29 Related party disclosures

As per Accounting Standard - 18 (AS 18) - 'Related Party Disclosures', as notified by the Rules, the disclosures of transactions with the related parties as D defined in the accounting standard are given below:

I Related parties where control exists

II Related parties with whom transactions have taken place during the year:

Name of Company	Nature of Relationship
Zuari Agro Chemicals Limited	Joint venturer
Rotem Amfert Negev Limited, Israel	Joint venturer
Zuari Agri Sciences Limited (formerly Zuari Seeds Limited)	Subsidiary of venturer
Mr. Kaushal Jaiswal	Key Management Personnel*

^{*} Resigned w.e.f July 1, 2014

III Transactions during the year between the Company and related parties:

Nature of Transaction	Joint venturer	Subsidiary of venturer	4м)	Total
Sale of goods	615,956,764	-		615,956,764
	(302,969,528)		_	
Sale of fixed assets		25,824		(302,969,528) 25,824
	-	· - I	_ l	20,027
Interest charged on pre-payments	1,202,431	•	· · · · · · · · · · · · · · · · · · ·	1,202,431
			·	
Reimbursement of expenses paid	22,238	-		22,238
	(62,852)	- [
Reimbursement of expenses received	-	37,370 .		(62,852)
	(1,195,891)	0,,5,5	- 1	37,370
Purchase of goods	166,078,614			(1,195,891)
	(37,999,973)	- 1		166,078,614
ayment of royalty -				(37,999,973)
	9,043,725	•	-	9,043,725
hterest income		-		
uen est illentité	1,263,518	-		1,263,518
lanagerial remuneration	, (3,014,129)		-	(3,014,129)
ienadanat i ammistandi			809,202	809,202
the state of the s	· · · · · · · · · · · · · · · · · · ·		(3,273,128)	(3,273,128)

IV Outstanding balances:

Particulors	Joint venturer	Subsidiary of Venturer	Total
Trade receivables (Zuari Agro Chemicals	123,864,438	-	123,864,438
Limited)	(19,866,688)	-	(19,866,688)
Trade payables (Rotem Amfert Negev Limited)		-	7-2/540/580/
	(36,770,417)		(36,770,417)
Trade payables (Zuarl Agro Chemicals Limited)	20,245,090	-	20,245,090
Other current assets (Zuari Agri Sciences Ltd)	-	59,596	59,596
Interest receivable (Zuarl Agro Chemicals Limited))			-
ancordat receivable (2001 Agro Chemicais Limited))	1,263,518	-	1,263,518
Paralle and the Control of the Contr	(3,014,129)		(3,014,129)
Royalty payable (Rotem Amfert Negev Limited)	12,154,918		12,154,918
	(6,594,462)		(6,594,462)

Material transactions during the year with related parties:

Nature of transaction	Relation with related party	Name of related party	31 March 2015	31 March 2014
Şale of goods	Joint venturer	Zuari Agro Chemicals	615,956,764	
Interest charged on pre-payments	Joint venturer	Zuarl Agro Chemicals		302,969,528
Reimbursement of expenses paid	Joint Venturer	Zuari Agro Chemicals	1,202,431	
Reimbursement of expenses received	Joint venturer	Zuari Agro Chemicals	22,238	62,852
Reimbursement of expenses received	Subsidiary of venturer	Zuari Agri Sciences	37,370	1,195,891
Purchase of goods	Joint venturer	Zuari Agro Chemicals	19,200,000	
Purchase of goods	Joint vanturer	Rotern Amfert Negev	146,878,614	77.000.075
Payment of royalty	Joint venturer	Rotem Amfert Negev	9,043,725	37,999,973
Interest income	Joint venturer	Zuari Agro Chemicais		
Sale of assets	Subsidiary of venturer	Zuari Agri Sciences Limited	1,263,518 25,824	3,014,129
Managerial remuneration	KMP	Kaushal Jaiswal	809,202	3,273,128

a) Amounts in brackets pertain to previous year.

b) Related party transactions which were shown in the last year and which are not related parties for any part of the current year are not shown

30 Capital and other commitments

There are no capital commitments as at March 31, 2015 (March 31, 2014 : Rs. NII). There are no other commitments as at March 31, 2015 (March 31, 2014 : Rs. NII).







Zuari Rotem Speciality Fertilizers Limited Notes to financial statements for the year ended March 31, 2015 All amounts in Rupees unless otherwise stated

31 Contingent liabilities not provided for

Claims against the Company not acknowledged as debts

31 March 2015	21 MRICH YOTH
•	
122,514	122,514
	122 514

31 March 2015

449,304,413

31 March 2015

32 Segment Information

The Company's operations predominantly comprise of only one segment i.e. manufacturing and trading of fertilizers. In view of the same, separate the Company's operations precommissing comprise of only one segment, i.e. manufacturing and discusses an elevation of the some segmental information is not required to be disclosed as per the requirements of Accounting Standard 17 on Segment Reporting. The company has only one geographical segment based on location of asset and based on location of customers. Hence, additional information regarding geographical segment has also not been disclosed.

33 Derivative instruments and unhedged foreign currency exposure

The following are the outstanding derivative instruments entered into by the company as on March 31, 2015 :

The second secon	Amount
Purpose, de huyers credit availed	USD 728,190
	Rs. 45,577,412
(for purchase of USD)	USD 375,000
Forward contracts for hedge of liabilities payable covards amount payable covards	Rs. 23,471,250
(for purchase of USD)	

There were no outstanding derivative instruments as on March 31, 2014.

P-3	Hebedred	foreign	CUFFERICY	exposure

Import trade payables

34 Details of dues to Micro and Small Enterprises as per MSMED Act, 2006 Based upon the confirmations received as at March 31, 2015 and the supplier profile available with the Company, the management believes that there are no dues to Micro, Small and Medium suppliers, Consequently, Information pursuant to principal amount and interest thereon has not been determined. 31 March 2015

35 Value of imports calculated on CIF basis

Raw materials and traded goods

Int

زا

xpenditure in foreign currency (accruai pasis)	i.	•		508,753 294,248
nterest on buyers' credit				9,043,725
oyalty	•			9,552,478 294,248
compage in foreign currency (accrual basis)				

37 Earnings in foreign currency (acci

There are no earnings in foreign currency for the year ended March 31, 2015 (March 31, 2014; Rs. Nil).







31 March 2014 US\$ 1,296,403

31 March 2014

232,493,166

31 March 2014

Zuari Rotom Speciality Fertilizers Limited Notes to financial statements for the year ended March 31, 2015 All amounts in Rupees unless otherwise stated

38 Imported and indigenous raw materials and traded goods consumed

	•	31 Ma:	rch 2015	31 March 2014					
		% of total	Value (Rs)	% of total Va	ue (Rs)				
Raw materials		90%	291,914,375	96%	131,387,886				
Imported		10%		4%	5,073,919				
Indigenous	·	100%	323,177,333	100%	136,461,805				
	•				1.0				
Traded goods		100%	196,966,634	99%	173,100,393				
Imported	·	0%		1%	1,326,686				
Indigenous	·-	100%		100%	174,427,079				
	•		•	And the second	٠.				
Packing material			· _	0%	-				
Imported		100%		100%	7,084,722				
Indigenous		100%		100%	7,084,722				

39 Previous year figures

Previous year figures have been regrouped / reclassified, where necessary, to conform to current year presentation. Figures in the brackets are in respect of the previous year.

As per our report of even date

For S R B C & CO LLP Chartered Accountants em registration.

per Paul Alvi Partner Membership No: 105754

C PED ACCO

Place: Pune Date:

3 9 JUN 2015

For and on behalf of board of directors of Zuari Rotem Speciality Fertilizers Limited

Director DIN: 01156617 Director DIN: 00021965

Company Secretary Membership No.: A31286

Place: Gurgaon Date: May 8, 2015 Place: Gurgaon Date: May 8, 2015 Place: Gurgaon Date: May 8, 2015





ANNEXURE 15(d)

185



ANNUAL REPORT 2014-15

For Zuari Agro Chemicale Las

Chief General Manager & Company Secretary



ZUARI AGRI SCIENCES LIMITED

ZUARI AGRI SCIENCES LIMITED Registered Office: Jai Kisaan Bhawan, Zuarinagar Goa 403 726 CIN: U01122GA1995PLC001751; Ph: 0832-2592509

DIRECTORS' REPORT

To the Members,

Your Directors place before you the Twentieth Annual Report of the Company together with the audited Statement of Accounts for the year ended 31st March 2015.

1. FINANCIAL RESULTS AND APPROPRIATION:

Particulars	2014-15	2013-14
Turnover	504,093,404	460,235,877
Profit before finance charges, Tax,Depreciation / Amortization (PBITDA)	36,658,223	(50,326,724)
Less : Finance charges	31,248,411	34,806,830
Profit before depreciation / Amortization (PBTDA)	5,409,812	(85,133,554)
Less : Depreciation	6,945,931	5,184,201
Net Profit before tax (PBT)	(1,536,119)	(90,317,755)
Provision for taxation	-	-
Profit/(Loss) after taxation (PAT)	(1,536,119)	(90,317,755)
Provision for proposed dividend	•	-
Dividend tax		





2. REVIEW OF OPERATIONS AND FUTURE PROSPECTS:

Due to deficit rainfall in the main Kharif season, there has been a drop in the key crop areas. In maize excess inventory issue is another key factor which affected the sales in the year. However, good improvement in terms of cotton liquidation and paddy liquidation seen during the year.

Due to the Focused efforts of past few years, the Company could be able to bank on few performing products on each key crops like cotton, paddy, maize, bajra and few vegetables. ZASL has robust plan to bring the seed business on stable and sustainable path in next 2 to 3 years.

The company achieved a turnover of around of Rs. 50 crores during the year as compared to Rs. 46 crores. The Net loss has come down significantly to Rs. 0.26 crs as Rs. 9.03 crores in the previous year.

3. CONSERVATION OF ENERGY, TECHNOLOGY ABSORPTION, FOREIGN EXCHANGE EARNINGS AND OUTGO::

There is no information required to be given under section 134(3)(m) of the Companies Act, 2013 and Rule 8(3) (A), 3(B) of the Companies (Accounts) Rules, 2014 read with the Companies (Disclosure of Particulars in the report of the Board of Directors) Rules, 1988 about the conservation of energy and technology absorption as the Company is not in a business which requires energy and technology.

The Foreign Exchange earnings and outgo is provided below:

Particulars	Current Yea (2014-15)		Previous Ye (2013-14)	ar
-	Inflow	Outflow	Inflow	Outflow
Export (in USD) (in Rs.)	155,050		249,355	<u>-</u>
Import and other Expenses (in Euro) (in Rs.)	-	30,276	-	30,011

2 | Page

GRO CHEME

4. STATEMENT CONCERNING DEVELOPMENT AND IMPLEMENTATION OF RISK MANAGEMENT POLICY OF THE COMPANY

The Board of Directors has approved the Risk Management Policy for the Company in accordance with the provisions of the Companies Act, 2013. The Risk Policy document has in its scope, the establishment of a process for risk assessment, identification of risks both internal and external, and a detailed process for evaluation and treatment of risks. The Risks identified and the steps taken to mitigate risks shall be reviewed by the Audit Committee and shall be placed before the Board from time to time.

5. PARTICULARS OF CONTRACTS OR ARRANGEMENTS MADE WITH RELATED PARTIES

All related party transactions that were entered into during the financial year were on an arm's length basis and in the ordinary course. All related party transactions are approved by the Board of Directors. There were no material related party transactions during the year.

6. EXPLANATION OR COMMENTS ON QUALIFICATIONS, RESERVATIONS OR ADVERSE REMARKS OR DISCLAIMERS MADE BY THE AUDITORS

There were no qualifications, reservations or adverse remarks made by the Auditors in their report. The provisions relating to submission of Secretarial Audit Report is not applicable to the Company.

7. COMPANY'S POLICY RELATING TO DIRECTORS/KMP APPOINTMENT, PAYMENT OF REMUNERATION AND DISCHARGE OF THEIR DUTIES

As per the provisions of Section 178(1) of the Companies Act, 2013.the Nomination and Remuneration Committee has been formed and based on the recommendation of the committee the Company has framed Remuneration and Nomination Policy.

8. NOMINATION AND REMUNERATION COMMITTEE

The Nomination and Remuneration Committee has been constituted under the Chairmanship of Mr. Kapil Mehan and Mr. L.M. Chandrasekaran and Mr. Bhaskar Chatterjee as its members

3 | Page

Do



9. DISCLOSURE OF COMPOSITION OF AUDIT COMMITTEE AND PROVIDING VIGIL MECHANISM

As per the provisions of Section 177 of the Companies Act, 2013 read with Rule 6 and 7 of the Companies (Meetings of the Board and its Powers) Rules, 2013, The company has constituted Audit Committee which comprises of Mr. Bhaskar Chatterjee, Mr. L.M. Chandrasekaran, Mr. Naveen Kapoor and Mr. V. Seshadri and that Mr. Bhaskar Chatterjee, shall be the Chairman of the Committee. The Audit Committee shall meet as often as required.

10. ANNUAL RETURN

The extracts of Annual Return in Form MGT 9 pursuant to the provisions of Section 92 read with Rule 12 of the Companies (Management and administration) Rules, 2014 is furnished in **Annexure- A** and is attached to this Report.

11. NUMBER OF BOARD MEETINGS CONDUCTED DURING THE YEAR UNDER REVIEW

During the year under review, Six Board meetings were held

SR.NO.	DATE
1	28th April 2014
. 2	5 th August, 2014
3 .	1st September 2014
4	20 th October, 2014
5	27 th October, 2014
6 .	10 th March 2015

12. DIRECTORS RESPONSIBILITY STATEMENT

In accordance with the provisions of Section 134 (3) (c) & (5) of the Companies Act, 2013 the Board hereby submits its responsibility Statement:-

(a) In the preparation of the annual accounts, the applicable accounting standards had been followed along with proper explanation relating to material departures;

4 | Page





- (b) The directors have selected such accounting policies and applied them consistently and made judgments and estimates that are reasonable and prudent so as to give a true and fair view of the state of affairs of the company at the end of the financial year and of the loss of the company for that period:
- (c) The directors have taken proper and sufficient care for the maintenance of adequate accounting records in accordance with the provisions of this Act for safeguarding the assets of the company and for preventing and detecting fraud and other irregularities;
- (d) The directors have prepared the annual accounts on a going concern basis; and
- (e) The directors have devised proper systems to ensure compliance with the provisions of all applicable laws and that such systems were adequate and operating effectively.

13. DIRECTORS & KEY MANEGERIAL PERSONEL

- a) Directors who were retired by rotation:Mr. Naveen Kapoor retires by rotation at the forthcoming Annual General Meeting and is eligible for reappointment
- b) Directors who were appointed during the period under review:Mr. L.M. Chandrasekaran and Mr. Bhaskar Chatterjee has been appointed as Independent Directors of the Company w.e.f. 15th March, 2015 and duly approved by the shareholders at the Extraordinary General Meeting held on 25th March, 2015.

Mr. Kapil Mehan has been appointed as Additional Director of the Company w.e.f. 07/05/2015.

A notice has been received from the members proposing the name of Mr. Kapil Mehan's candidature for appointment.

- c) Directors who have resigned during the period under review: Mr. N. Suresh Krishnan resigned from the Company w.e.f. 07/05/2015.
- d) Company Secretary And Chief Financial Officer

 Mr. Shailesh Chitale has been appointed as Chief Financial Officer of the Company
 w.e.f. 15th March, 2015 and Mr. Siddhesh Zantye has been appointed as Company
 Secretary of the Company w.e.f. 4th May, 2015.

5 | Page

lan



14. DECLARATION OF INDEPENDENT DIRECTORS

The Independent Directors have submitted their declaration to the Board that they fulfill all the requirements as stipulated in Section 134 (3) (d) r/w Section 149(6) of the Companies Act, 2013 so as to qualify themselves to be appointed as Independent Directors under the provisions of the Companies Act, 2013 and the relevant rules

15. STATUTORY AUDITORS

M/s S.R.Batliboi and Associates LLP, Chartered Accountants, Hyderabad were appointed as Statutory Auditors for a period of 4 years in the Annual General Meeting held on 30th September,2014. Their continuance of appointment and payment of remuneration are to be confirmed and approved in the ensuing Annual General Meeting. The Company has received a certificate from the above Auditors to the effect that if they are reappointed, it would be in accordance with the provisions of Section 141 of the Companies Act, 2013.

16. DETAILS OF SIGNIFICANT AND MATERIAL ORDERS PASSED BY THE REGULATORS OR COURTS:

There are no significant material orders passed by the courts/regulators or tribunals impacting the going concern status and company's operations in future.

17. GENERAL

A. DIVIDEND:

The Directors do not recommend any dividend for the year ended 31st March, 2015 in view of losses during the years.


B. TRANSFER OF UNCLAIMED DIVIDEND TO INVESTOR EDUCATION AND PROTECTION FUND

The provisions of Section 125(2) of the Companies Act, 2013 do not apply as there was no dividend declared and paid during the previous yeas.

C. RESERVE

There is no amount carried to reserve during the period under review.

6 | Page



D. MATERIAL CHANGES AND COMMITMENT:

No material changes and commitments affecting the financial position of the Company occurred between the end of the financial year to which this financial statement relates till the date of this report.

E. DETAILS OF POLICY DEVELOPED AND IMPLEMENTED BY THE COMPANY ON ITS CORPORATE SOCIAL RESPONSIBILITY INITIATIVES

The Company has not developed and implemented any Corporate Social Responsibility initiatives as the said provisions are not applicable.

F. PARTICULARS OF LOANS, GUARANTEES OR INVESTMENTS MADE UNDER SECTION 186 OF THE COMPANIES ACT, 2013

There were no loans, guarantees or investments made by the Company under Section 186 of the Companies Act, 2013 during the year under review and hence the said provision is not applicable.

G. SUBSIDIARIES, JOINT VENTURES AND ASSOCIATE COMPANIES

The Company does not have any Subsidiary, Joint venture or Associate Company.

H. DEPOSITS

The Company has neither accepted nor renewed any deposits during the year under review.

I. SHARES

a. Buy back of securities

The Company has not bought back any of its securities during the year under review.

7 | Page

for



b. Sweat equity

The Company has not issued any Sweat Equity Shares during the year under review.

c. Bonus shares

No Bonus Shares were issued during the year under review.

d. Employees Stock Option Plan

The Company has not provided any Stock Option Scheme to the employees.

18. ACKNOWLEDGEMENTS

Your Directors wish to place on record their appreciation for the assistance, support and cooperation extended by Zuari Agro Chemicals Limited, and the bankers whose continued support has been a source of strength for the Company.

FOR AND ON BEHALF OF THE BOARD OF DIRECTORS

Place: Gurgaon

Date: 7th May, 2015

Naveen Kapoor Director

V. Seshadri Director







Form No. MGT-9

EXTRACT OF ANNUAL RETURN

as on the financial year ended on 31.03.2015

[Pursuant to Section 92(3) of the Companies Act, 2013 and rule 12(1) of the Companies (Management and Administration) Rules, 2014]

REGISTRATION AND OTHER DETAILS:

Company
Address of the Registered
office and contact details Name of the Company Category / Sub-Category of the Registration Date: Company Limited by Shares Jai Kisaan **ZUARI AGRI SCIENCES LIMITED** U01122GA1995PLC001751 12/1/1995

Bhawan,

<u>چ</u> چ

Whether listed company

₹

≦

Transfer Agent, if any details of Registrar and

2

Z



All the business activities contributing 10 % or more of the total turnover of the company shall be stated:

1	Sr.N.
Seeds	products/ services
1122	NIC code of the pradu
100%	% to total turnover of the Company

PARTICULARS OF HOLDING, SUBSIDIARY AND ASSOCIATE COMPANIES -

1	
1	
1	那种用数量源的
1	
1	
l	
1	
1	
l	
ı	
ı	
l	
ŀ	
1	
1	
ш	中央公司公司公司
Г	
١.,	
닫	
4	
Zuari Agro Chemicals Limited	
Ď.	
ø	
Ω	
ē	
큧.	
翌	
ক	
₽	
큪.	
Œ	
•	
	THE STATE OF THE S
	440000000000000000000000000000000000000
≍	
ń	
<u> </u>	建筑建筑建筑
8	
≾	
옴	
ă	
Ť	
\mathbf{z}	
೪	
8	
=	
L65910GA2009PLC006177	
	ACCOUNT OF THE PARTY OF THE PAR
	100000000000000000000000000000000000000
~	ALCONO REAL PROPERTY.
5	
Ď.	
Holding	
-	
7	
- 1	
ł	
- 1	
ı	
ŀ	
J	15 6
;;	
히	

(C)	- [7	
Ŧ	- 1	
≥	ı	
~		
	- }	0.000
*	- 1	
. ⊭	ı	
Ö	- 1	
ž	- 1	
ត	1	
m		
š	J	
4	1	
₽		
20	ŀ	
Z		
~	-	
251	1	
72		
Ē	\vdash	Harter and a control of the control
74	1.	
¥	l _N	
₽.	1,≅	是一种
n n	≝	
Ω	- >	
꿈	15	
ä.	10	
≥_	lΩ	
97	⊺ಕ	一直
ক্ত	13	
*	lΩ,	E-100 642 60 61
트	1 !!	
~	1-	
ξī.	15	
70	事	
욕	Zuari Agro Chemicals Limited	
g	1	
ž	L	
<u>8</u>	_	
9		
ö		
Ť.	183	
전	ΙĢ	
SHARE HOLDING PATTERN (Equity Share Capital Breakup as percentage of Total Equity)	L65910GA2009PLC006177	
=	ĮÖ.	
Ϋ́	12	
귣	ľě	
<i>5</i>	18	
	ĮΨ	
	ᅜ	
	18	
	١ĕ	
	12	
	131	AND DESCRIPTION OF THE PERSON
	~	
	1	
	۰	110000000000000000000000000000000000000
	1	
	Iт	
	ΙÖ	
	Holding	
	1 %	
	-	
		1000000000000000000000000000000000000
		are of the same of the same
		Bar Services

Category-wise Share Holding

lanz	
a guvenz	

(2) Foreign
a) NRIs - Individuals
b) Other - Individuals

Bodies Corp.

Sub-total (A) (1)

(1) Indian
a) Individual/ HUF •

0

9

Promoter s

) Central Govt

) State Govt(s)

1) Bodies Corp.

a) Banks / Fl

14174081

6,500,000

100

14174081

6,500,000

햠

81

	,	16	16		16			 1		ere.	1	T ===			 	,															
		oly Trusts	cil Overseas Bodies Corp.	c-ii Non Resident Indlans	c-i Cleading Members	c) Others (specify)	nominal share capital in excess of Rs 1 lakh	i) Individual shareholders holding	nominal share capital upto Rs. 1 takh	b) Individuals	ii) Overseas	i) Indian	a) Bodies Corp.	2. Non-Institutions	Sub-total (B)(1):-		i-i Foreign Bank	i) Others (specify)	h) Foreign Venture Capital Funds	g) Fils	f) Insurance Companies	e) Venture Capital Funds	d) State Govt(s)	c) Central Govi	b) Banks / FI	a) Mutual Funds	1. Institutions	B. Public Shareholding	-	(A) = $(A)(1)+(A)(2)$	Sub-total (A) [2)
							-								0															14174081	0
										,					0				•									·		6,500,081	o
															0															100	0
															•															14174081	0
																			·											6,500,081	
								,							0															100	0

RAN



ŧ	180,003,3	14174081 6,500,081	100	6,500,081	14174081	Grand Total (A+B+C)
•		0	o	ø	0	Custodian for GDRs & ADRs
100	6,500,081	14174081	100	6,500,081	141/4081	C. Shares held by
						(B)=(B)(1)+ (B)(2)
						Shareholding
0		0	0	0	6	Total Public
			*	,	,	hatal (B)(3)

^{*} Individuals are holding Shares Jointly with Zuari Agro Chemicals Limited

Shareholding of Promoters

3		OTAL		
Change in Promoters' Shareholding (please specify, if there is no change)			the sale of the sa	State Clock of the Control of the Co
lease specify	20,674,162		20,674,162	Sharefold Sharef
r, If there is no chai	100		100	Marchen Marche
nge)	0		 ٥	d of the country of t
•	20674162		20,674,162	Sharehold No. of the state of t
	100		 100	dingatific end
	0		0	O STATE
			0	

LAN



Remun

				Control of the state of the sta	
	_				
,	, ,	Ę	M	100	
	a Channes	Vageshwara	<	Neme or win	
		•		ayer	
		•		Total Action	



Total (i+ji+jii) iii) Interest accrued but not due Net Change Indebtedness at the end of Principal Amount ii) Interest due but not paid -22176452 73123828 73123828 150000000 173035535 23035535 75000000

ځ

INDEBTEDNESS

indebtedness at the

Principal Amount

Interest due but not paid
Interest accrued but not due

Change in Indebtedness

otal (i+ii+iii)

Reduction

24013187

1836735

75000000

95300280

89203627

184,503,907 14,203,627

14203627 75000000

95300280

Addition

Shareholding of Directors and Key Managerial N.A

Indebtedness of the Company including interest outstanding/accrued but not due for payment

Secured Loans

Unsecured

Deposits

Indebtedness

Total

170,300,280

excluding

Š

Shareholding Pattern of top N.A ten Shareholders (other than

Directors Promoters and

REMUNERATION TO DIRECTORS AND KEY MANAGERIAL PERSONNEL

neration to I	:
Vianaging	
Director, Whole-time Directors and/or Mar	
or Manager:	

KIAUCES	. 0	U	0	0		0	0	0	
	246159363	1	23,035,535	223,123,828		52823548	24,013,187	76,836,735	
RM		•			RUI	isi	Z4		アインとう

	Gross salary	Rs. 34,10,484	Rs. 34,10,484
	(a) Salary as per		
	provisions	1	l
•	contained in		•
	(b) Value of		
	perquisites u/s	ì	ſ
	(c) Profits in lieu		
•	of salary under	1	1
	section 17(3)	,	
2	Stock Option	ı	
ယ	Sweat Equity		
4	Commission		- California
	- as % of profit		
			J
	- otners,	ı	espa
S)	Others, please		
	Total (A)	Rs. 34.10.484	Pe 24 10 484
	Ceiling as per		
	the Act		

100



emuneration to other Directors

W

on wo offer Directors N.A.

ဂ

REMUNERATION TO KEY MANAGERIAL PERSONNEL OTHER THAN MD/MANAGER/WTD

Remuneration to Key Managerial Personnel other than MD/Manager/WTD

		•	
Gross salary			l Patricolars of Remo
1,50,000		 Chitale (CFO)*	Mr. Shailesh
1,50,000		 0)*	ameonkwe salikatakana

palary figures are t										•										•	
salary figures are for period from 1st February to 31st March, 2015	the Act	Fotal (A)	snecify	- others,	as % of profit	Commission	Sweat Equity	Stock Option	Income-tax Act,	section 17(3)	of salary under	Act, 1961	17(2) Income-tax	perquisites u/s	(b) Value of	Act, 1961	the Income-tax	section 17(1) of	contained in	provisions	(a) Salary as per
o 31st Marc											•			-							
h, 2015		1,50,000	.1,	1	l	1	ľ	ī			. 1			ı						ı	
											-										
		1,50,000	ı	ı	1		1	1			į									1	

FOR AND ON BEHALF OF THE BOARD OF DIRECTORS

Place: Gurgaon Date: 7th May, 2015

PENALTIES/PUNISHMENT/COMPOUNDING OF NIL

S.R. BATLIBOI & ASSOCIATES LLP

Chartered Accountants

Oval Office, 18, iLabs Centre Hitech City, Madhapur Hyderabad-500 081, India

Tel:+91 40 6736 2000 Fax:+91 40 6736 2200

INDEPENDENT AUDITOR'S REPORT

T'n

The Members of Zuari Agri Sciences Limited (Formerly Zuari Seeds Limited)

Report on the Financial Statements

We have audited the accompanying financial statements of Zuari Agri Sciences Limited ("the Company"), which comprise the Balance Sheet as at March 31, 2015, the Statement of Profit and Loss, and the Cash Flow Statement for the year then ended, and a summary of the significant accounting policies and other explanatory information.

Management's Responsibility for the Financial Statements

The Company's Board of Directors is responsible for the matters stated in Section 134(5) of the Companies Act, 2013 ("the Act") with respect to the preparation of these financial statements that give a true and fair view of the financial position, financial performance and cash flows of the Company in accordance with the accounting principles generally accepted in India, including the Accounting Standards specified under Section 133 of the Act, read with Rule 7 of the Companies (Accounts) Rules, 2014. This responsibility also includes maintenance of adequate accounting records in accordance with the provisions of the Act for safeguarding of the assets of the Company and for preventing and detecting frauds and other irregularities; selection and application of appropriate accounting policies; making judgments and estimates that are reasonable and prudent; and the design, implementation and maintenance of adequate internal financial controls, that were operating effectively for ensuring the accuracy and completeness of the accounting records, relevant to the preparation and presentation of the financial statements that give a true and fair view and are free from material misstatement, whether due to fraud or error.

Auditor's Responsibility

Our responsibility is to express an opinion on these standalone financial statements based on our audit. We have taken into account the provisions of the Act, the accounting and auditing standards and matters which are required to be included in the audit report under the provisions of the Act and the Rules made thereunder. We conducted our audit in accordance with the Standards on Auditing issued by the Institute of Chartered Accountants of India, as specified under Section 143(10) of the Act. Those Standards require that we comply with ethical requirements and plan and perform the audit to obtain reasonable assurance about whether the financial statements are free from material misstatement.

An audit involves performing procedures to obtain audit evidence about the amounts and disclosures in the financial statements. The procedures selected depend on the auditor's judgment, including the assessment of the risks of material misstatement of the financial statements, whether due to fraud or error. In making those risk assessments, the auditor considers internal financial control relevant to the Company's preparation of the financial statements that give a true and fair view in order to design audit procedures that are appropriate in the circumstances but not for the purpose of expressing an opinion on whether the Company has in place an adequate internal financial controls system over financial reporting and the effectiveness of such controls. An audit also includes evaluating the appropriateness of accounting policies used and the reasonableness of the accounting estimates made by the Company's Directors, as well as evaluating the overall presentation of the financial statements. We believe that the audit evidence we have obtained is sufficient and appropriate to provide a basis for our audit opinion on the standalone financial statements.

A ACCOUNT TO THE DECK ACCOUNT



S.R. BATLIBOI & ASSOCIATES LLP

Chartered Accountants

Opinion

In our opinion and to the best of our information and according to the explanations given to us, the aforesaid financial statements give the information required by the Act in the manner so required and give a true and fair view in conformity with the accounting principles generally accepted in India, of the state of affairs of the Company as at March 31, 2015, and its profit and its cash flows for the year ended on that date.

Emphasis of Matter

We draw attention to Note 2 to the financial statements, as at March 31, 2015, the Company has accumulated losses of Rs. 260,881,595 and its net worth has been substantially eroded. These conditions indicate the existence of a material uncertainty that may cast significant doubt about the Company's ability to continue as a going concern, which is dependent on establishing profitable operations and obtaining continuing financial support from its shareholders. The mitigating factors have been more fully explained in note 2 to the accompanying financial statements, in view of which the accompanying financial statements have been prepared under the going concern assumption, and consequently, no adjustments have been made to the carrying values of balance sheet. Our opinion is not qualified in respect of this matter.

Report on Other Legal and Regulatory Requirements

- As required by the Companies (Auditor's report) Order, 2015 ("the Order") issued by the Central Government of India in terms of sub-section (11) of section 143 of the Act, we give in the Annexure 1 a statement on the matters specified in paragraphs 3 and 4 of the Order.
- As required by Section 143 (3) of the Act, we report that:
- (a) We have sought and obtained all the information and explanations which to the best of our knowledge and belief were necessary for the purposes of our audit;
- (b) In our opinion, proper books of account as required by the law have been kept by the Company so far as it appears from our examination of those books;
- (c) The Balance Sheet, the Statement of Profit and Loss, and the Cash Flow Statement dealt with by this Report are in agreement with the books of account;
- (d) In our opinion, the aforesaid financial statements comply with the Accounting Standards specified under Section 133 of the Act, read with Rule 7 of the Companies (Accounts) Rules, 2014;
- (e) The going concern matter described under Emphasis of Matter paragraph above, in our opinion, may have an adverse effect on the functioning of the Company;
- (f) On the basis of the written representations received from the directors as on March 31, 2015 taken on record by the Board of Directors, none of the directors is disqualified as on March 31, 2015 from being appointed as a director in terms of Section 164 (2) of the Act; and





S.R. BATLIBOI & ASSOCIATES LLP Chartered Accountants

- (g) With respect to the other matters to be included in the Auditor's Report in accordance with Rule 11 of the Companies (Audit and Auditors) Rules, 2014, in our opinion and to the best of our information and according to the explanations given to us:
 - The Company does not have any pending litigations which would impact its financial position;
 - The Company did not have any long-term contracts including derivative contracts for which there were any material foreseeable losses; and
 - There are no amounts which are required to be transferred to the Investor Education and Protection Fund by the Company.

For S.R. Batliboi & Associates LLP **Chartered Accountants** ICAI Firm Registration Number: 101049W

per Shankar Sriniyasan

Partner

Membership Number: 213271 Place of Signature: Chennai

Date: May 07, 2015







S.R. BATLIBOI & ASSOCIATES LLP

Chartered Accountants

Annexure referred to in paragraph 1 of our report of even date Re: Zuari Agri Sciences Limited (Formerly Zuari Seeds Limited)

- (i) (a) The Company has maintained proper records showing full particulars, including quantitative details and situation of fixed assets.
 - (b) All fixed assets have not been physically verified by the management during the year but there is a regular programme of verification which, in our opinion, is reasonable having regard to the size of the Company and the nature of its assets. No material discrepancies were noticed on such verification.
- (ii) (a) The management has conducted physical verification of inventory at reasonable intervals during the year.
 - (b) The procedures of physical verification of inventory followed by the management are reasonable and adequate in relation to the size of the Company and the nature of its business.
 - (c) The Company is maintaining proper records of inventory and no material discrepancies were noticed on physical verification.
- (iii) According to the information and explanations given to us, the Company has not granted any loans, secured or unsecured to companies, firms or other parties covered in the register maintained under section 189 of the Companies Act, 2013. Accordingly, the provisions of clause 3(iii)(a) and (b) of the Order are not applicable to the Company and hence not commented upon.
- (iv) Company's inventory mainly consists of seeds. Seeds are of unique and specialized nature, and as informed to us, in case of purchase and sale of seeds, it is not possible to make comparison of prices with the market rates or with purchases from other parties. Read with above, in our opinion and according to the information and explanations given to us, there is an adequate internal control system commensurate with the size of the Company and the nature of its business, for the purchase of inventory and fixed assets and for the sale of goods and services. During the course of our audit, we have not observed any major weakness or continuing failure to correct any major weakness in the internal control system of the company in respect of these areas.
- (v) The Company has not accepted any deposits from the public.
- (vi) To the best of our knowledge and as explained, the Central Government has not specified the maintenance of cost records under clause 148(1) of the Companies Act, 2013, for the products/services of the Company.
- (vii) (a) Undisputed statutory dues including provident fund, employees' state insurance, income-tax, sales-tax, wealth-tax, service tax, customs duty, excise duty, value added tax, cess and other material statutory dues have generally been regularly deposited with the appropriate authorities though there has been a slight delay in a large number of cases.
 - (b) According to the information and explanations given to us, no undisputed amounts payable in respect of provident fund, employees' state insurance, income-tax, wealth-tax, service tax, sales-tax, customs duty, excise duty, value added tax, cess and other material statutory dues were outstanding, at the year end, for a period of more than six months from the date they became payable.

CHARTERED





- (c) According to the records of the Company, there are no dues of sales-tax, income tax and service tax which have not been deposited on account of any dispute.
- (d) There are no amounts which are required to be transferred to the Investor Education and Protection Fund by the Company.
- The Company's accumulated losses at the end of the financial year are more than fifty (viii) percent of its net worth. The Company has not incurred cash loss during the year. In the immediately preceding financial year, the Company had incurred cash loss.
- (ix) Based on our audit procedures and as per the information and explanations given by the management, we are of the opinion that the Company has not defaulted in repayment of dues to a financial institution, bank or debenture holders.
- According to the information and explanations given to us, the Company has not given (x). any guarantee for loans taken by others from bank or financial institutions.
- Based on the information and explanations given to us by the management, term loans (xi)were applied for the purpose for which the loans were obtained.
- Based upon the audit procedures performed for the purpose of reporting the true and fair (xii) view of the financial statements and as per the information and explanations given by the management, we report that no fraud on or by the Company has been noticed or reported during the year.

For S.R. Batliboi & Associates LLP Chartered Accountants

ICAI Firm Registration Number: 101049W

per Shankar Srinivasan

Partner

Membership Number: 213271.

Place of Signature: Chennai

Date: May 07, 2015

CHARTERED ACCOUNTANTS



Zuari Agri Sciences Limited (Formerly Zuari Seeds Limited) CIN - U01122GA1995PLC001751 Balance Sheet as at March 31,2015 (All Amounts are in Indian Rupees except as otherwise stated)

	Notes	As at March 31,2015	As at March 31, 2014
Equity and Liabilities	,		
Shareholders' funds	· · · · · · · · · · · · · · · · · · ·		•
Share capital	3	281,741,620	281,741,620
Reserves and surplus	4	(260,881,595)	(258,196,376)
		20,860,025	23,545,244
Non-current liabilities	* * * * * * * * * * * * * * * * * * * *		. '
Borrowings	5		75,000,000
Other liabilities	. 6	20,589,436	19,294,436
	• •	20,589,436	94,294,436
Current liabilities			•
Borrowings	7	148,123,828	71,287,093
Trade payables	. 8	112,101,616	176,341,424
Other liabilities	8.1	229,102,980	129,428,832
Provisions	. 9	8,386,289	7,080,587
		497,714,713	384,137,936
		539,164,174	501,977,616
Total		337,104,174	301,977,010
		•	
Assets			
Non-current assets	* * *	•	
Fixed assets	. 10	10.11.000	23,637,785
Tangible assets	•	18,611,905	45,216,549
Intangible assets		42,718,764	
Loans and advances	11	4,479,491	2,072,059
Other assets	12.2	1,247,417	1,247,417
Deferred tax assets (net)	36	· · · · · · · · · · · · · · · · · · ·	72,173,810
	• •	67,057,577	12,173,010
•			
Current assets	شد	770 (700 071	239,132,926
Inventories	13	258,609,954	122,542,735
Trade receivables	12.1	158,815,231	48,202,424
Cash and bank balances	14	45,006,314	19,878,230
Loans and advances	11	9,627,607 47,491	47,491
Other assets	. 12.2	472,106,397	429,803,806
		4/6/1//0/53/-	427,003,000
Total	-	539,164,174	501,977,616
•	2.1		
Summary of significant accounting policies			

For S.R.BATLIBOI & ASSOCIATES LLP

CHARTERED ACCOUNTANTS

Firm Registration Number: 101049W

Chartered Accountables

per Shanker Stinivasan

Membership No. 213271

Place: Chennai Date: May 07, 2015

For and on behalf of the Board of Directors of Zuari Agri Sciences Limited (Formerly Zuari Seeds Limited)

-Kaushal Jaiswal

Place: Gurgaon Date:

Director

Shailesh-Chitale.

Zuari Agri Sciences Limited (Formerly Zuari Seeds Limited)
CIN - U01122GA1995PLC001751
Statement of Profit and loss for the year ended March 31,2015
(All Amounts are in Indian Rupees except as otherwise stated)

	Not	es For the year ended March 31,2015	For the year ended March 31, 2014
Income	,		
Revenue from operations	15	- ,	457,760,280
Other Income	16	12,366,817	2,475,597
Total revenue (I)	• .	504,093,404	460,235,877
Expenses			•
Cost of raw materials consumed	17	312,135,534	360,696,768
Increase) in inventories of finished seeds and	18	(37,216,790)	(40,578,563)
work-in-progress	•		•
Employee benefits expense	19		41,792,275
Other expenses	, 20	145,344,364	148,652.121
otal Expenses (II)		467,435,181	510,562,601
carnings before interest, tax, depreciation		36,658,223	(5:1,326.724)
and amortization (EBITDA) (I-II)			
Depreciation and amortization expense	21.	6.945.931	5,184,20)
inance costs	22		34,806,830
rofit/(Loss) before tax		(1,536,119)	(90,317,755)
ах ехреплел			,
Current tax		·	· .
otal tax expense		· <u></u>	
Profit/(Loss) for the year	٠.,	(1,536,119)	(90,317,755)
arnings per equity share - Basic and Diluted	23	(0.07)	(6.32)
Jominal value of share	•	10.00	10,01
Antitizador a dorman ora messana			
Summary of significant accounting policies	2.1		Section 1

For S.R.BATLIBOI & ASSOCIATES LLP

Firm Registration Number: 101049W

Chartered Accountants

per Stankar Sriniyasan

Partner

Membership No. 213271

Place: Chennai Date: May 07, 2015



For and on behalf of the Board of Directors of Zuari Agri Sciences Limited (Formerly Zuari Seeds Limited)

Kaushal Jaiswal

Eyrl Director

Naveen Kapour Director

Suresh Krishnan Director

Place: Gurgaon Date:

Britale. Shailesh Chitale

C.+ . 0

TUARI AGRICO

Siddhesh S. Zantye company Secretary

dan



Zuari Agri Sciences Limited (Formerly Zuari Seeds Limited)
CIN - U01122GA1995PLC001751 Cash flow statement for the year ended March 31, 2015 (All Amounts are in Indian Rupees except as otherwise stated)

	For the year ended	For the year ended
A CACHEROVA TO VALLEY	31,03,2015 .	31,03,2014
A. CASH FLOW FROM OPERATING ACTIVITIES:		······································
Profit / (Loss) before tax	(1,536,119)	(90,317,78
Non-cash adjustment to reconcile profit before tax to net cash flowe:	()	1,21021110
Depreciation and amortization expense	6,945,931	5,184,20
Provision for doubtful receivable/advances (net)	12,417,631	16,829,194
Provisions no longer required written back	(10,386,812)	10,027,171
Loss on sale of fixed assets (net)	(00,000,010,	112,925
Interest Income	(108,828)	(162.79)
Interest expense	30,298,569	39,890,070
Operating (loss)/profit before working capital changes	37,630,372	(34,464,162
Movements in Working Capital	1,,,,,,,,,	(0.1)102/102
Increase/(Decrease) in trade payables	(53,852,995)	(13.873.397
Increase in other long-term liabilities	1,295,000	3,603,386
Increase/(Decrease) in other current liabilities	39.855,426	26,397,962
Increase / (Decrease) in provisions	1,305,702	(3,222,168
(Increase) in inventories	(19,477,028)	(34,118,589
(Increase)/Decrease in trade receivables	(48,690,127)	112,858,467
(Increase)/Decrease in loans and advances	10,106,623	(10,873,293
Cash generated from/(used in) Operations	(31,827,027)	46,308,206
Direct Taxes Paid (net)	2,263,432	
Net Cash generated from/(used in) Operating Activities (A)	(34,090,459)	3,015,189
, , , , , , , , , , , , , , , , , , ,	(34,050,439)	43,293,017
CASH FLOW FROM INVESTING ACTIVITIES	· · · · · · · · · · · · · · · · · · ·	
urchase of Tangible Assets		
roceeds from sale of Tangible Assets	(571,366)	(1,447,229)
roceeds from/ (Investment in) fixed deposits		157,701
nterest Received	- 1	56,187
Net Cash used in Investing Activities (B)	108,828	115,306
set Tatt used in investing venames (B)	(462,538)	(1,118,035)
Cash flow from financing activities	. '	•
epayment of long term loan	(24,013,187)	(25,958,508)
roceads from long term loan	(54,515,415,7)	(20,900,000)
roceeds from short term borrowings	75,000,000	•
nort term borrowings(net)	1,836,735	PA 410 CA4
terest paid	(21,466,661)	53,410,604
let Cash generated from/(used in) Financing Activities (C)		(33,281,668)
	31,356,887	(5,829,572)
et increase/(decrease) in cash and cash equivalents (a + b + c)		
NATIONAL PROPERTY OF THE PROPERTY OF THE PROPERTY (N + 8 + C)	(3,196,110)	36,345,410
GIVAND CACH BOTTO AT TARREST TO THE STATE OF	. [·]
ASH AND CASH EQUIVALENTS AT THE BEGINNING OF THE YEAR	48,202,424	11,857,014
ASH AND CASH EQUIVALENTS AT THE END OF THE YEAR	45,006,314	48,202,424
]
mponents of cash and cash equivalents:	ľ	. 1
sh on hand	74.226	13,622
th banks - on current accounts	44,932,088	48.188.602
sh and cash equivalents as per balance sheet	45,006,314	48,202,424
		Parkagagor
th and cash equivalents considered for cash flows (refer note 14)	45,006,314	48.202.424
	497000744	46,202,424

As per our report of even date

For S.R.BATLIBOI & ASSOCIATES LLP Firm Registration Number: 101049W Chartered Accountants

per Shankar Srinivasa Membership No. 213271

Place: Chennai Date: May 07, 2015.



For and on behalf of the Board of Directors of Zuerl Agri Sciences Limited (Formerly Zuarl Seeds Limited)

Kaushal Jaiswal

Suresh Krishnan Director

Place: Gurgaon

40-60 Naveer Kapoor Director



Janual Berger

1. Corporate information

Zuari Agri Sciences Limited("the Company") is engaged in trading, processing, sale of agricultural seeds and providing business support services. The processing facility is located at Hyderabad and Bangalore. The Company serves its customers throughout India and exports mainly to Bangladesh. The Company also renders market development and promotional services relating to agricultural seeds. The Company has changed its name from Zuari Seeds Limited to Zuari Agri Sciences Limited with effect from September 11, 2014.

2. Basis of preparation

The financial statements of the company have been prepared in accordance with the generally accepted accounting principles in India (Indian GAAP). The company has prepared these financial statements to comply in all material respects with the accounting standards notified under section 133 of the Companies Act 2013, read together with paragraph 7 of the Companies (Accounts) Rules 2014. The accounting policies adopted in the preparation of financial statements are consistent with those of previous year, except for the change in accounting policy explained below.

The Company has accumulated losses of Rs. 260,881,595 as at March 31, 2015 and its net worth has been substantially eroded. The Company has entered into certain new businesses in the current year and has operationally strengthen its activities which are expected to result in positive cash flows in future. Based on the above and future projections of the Company, support from the holding company to arrange for infusion of the required funds to meet the operational requirements of the Company, as they arise, and release of new products, management is confident that the Company will be able to generate sufficient profits in future years. As such, the accompanying financial statements have been prepared on a going concern basis.

2.1 Summary of significant accounting policies

(a) Change in accounting policy

Depreciation on fixed assets

Till the year ended March 31, 2014, Schedule XIV to the Companies Act, 1956 prescribed requirements pertaining to depreciation of fixed assets. From the current year, Schedule XIV has been replaced by the Schedule II to the Companies Act, 2013. The applicability of schedule II has resulted in the following changes related to depreciation of fixed assets. Unless stated otherwise, the impact mentioned for the current year is likely to hold good for future years also.

Useful lives/depreciation rates

Till the year ended 31 March 2014, depreciation rates prescribed under Schedule XIV were treated as minimum rates and the Company was not allowed to charge depreciation at lower rates even if such lower rates were justified by the estimated useful life of the asset. Schedule II to the Companies Act 2013 prescribes useful lives for fixed assets which, in many cases, are different from lives prescribed under the erstwhile Schedule XIV. However, Schedule II allows companies to use higher/ lower useful lives and residual values if such useful lives and residual values can be technically supported and justification for difference is disclosed in the financial statements.

Considering the applicability of Schedule II, the Management has re-estimated useful lives and residual values of all its fixed assets which are equal to useful lives and residual values specified in schedule II. As per the transition provision, the Company has adjusted Rs. 11,49 lacs (Previous year Rs. Nil) with the opening balance of retained earnings. Had the Company continued to follow the earlier useful life, the depreciation expense for the year ended March 31,2015 would have been lower by Rs. 18.92 lacs (Previous year Rs. Nil), Profit before tax would have been higher by Rs. 18.92 lacs for the year ended March 31,2015 (Previous year Rs. Nil).







Zumi Agri Sciences Limited (tormerly Zumi Seeds Limited) CIN: U01122GA1995PLC00175

Notes to financial statements for theyear endedMarch 31, 2015

210

Depreciation on assets costing uptoRs. 5,000/-

Till the year ended March 31, 2014, to comply with the requirements of schedule XIV to the Companies Act, 1956, the Company was charging 100% depreciation on assets costing uptoRs. 5,000 in the year of purchase. However, Schedule II to the Companies Act, 2013, applicable from the current year, does not recognize such practice. Hence, to comply with the requirements of Schedule II of the Companies Act, 2013, the Company has changed its accounting policy for depreciations of assets costing uptoRs. 5,000/-. As per the revised policy, the Company is depreciating such assets over their useful life as assessed by the management. The management has decided to apply revised accounting policy prospectively from accounting periods commencing on or after April 01, 2014

The change in accounting for depreciation of assets costing up to Rs. 5,000/- did not have any material impact on financial statements of the Company for the current year.

(b) Use of Estimates

The preparation of financial statements in conformity with Indian GAAP requires management to make judgments, estimates and assumptions that affect the reported amounts of assets and liabilities and disclosure of contingent liabilities, at the end of the reporting period. Although these estimates are based on the management's best knowledge of current events and actions, uncertainty about these assumptions and estimates could result in the outcomes requiring a material adjustment to the carrying amounts of assets or liabilities in future periods.

(c) Fixed Assets

Fixed assets are stated at cost, less accumulated depreciation, impairment losses and capital investment subsidy for applicable assets, if any. Cost comprises the purchase price and any attributable cost of bringing the asset to its working condition for its intended use. Borrowing costs relating to acquisition of fixed assets which takes substantial period of time to get ready for its intended use are also included to the extent they relate to the period till such assets are ready to be put to use.

(d) Depreciation

- (i) Depreciation on the fixed assets is calculated on a straight line basis using the rates arrived at based on the useful lives estimated by the management which are equal to the life prescribed under the schedule II to the Companies Act, 2013.
- (ii) Leasehold Improvements are depreciated over the primary period of lease or useful lives of the assets, whichever is shorter.

(e) Impairment

- (i) The carrying amounts of assets are reviewed at each balance sheet date if there is any indication of impairment based on internal/external factors. An impairment loss is recognized wherever the carrying amount of an asset exceeds its recoverable amount the recoverable amount is the greater of the asset's net selling price and value in use. In assessing value in use, the estimated future cash flows are discounted to their present value using a pretax discount rate that reflects current market assessments of the time value of money and risk specific to the asset.
- (ii) After impairment, depreciation is provided on the revised carrying amount of the asset over its remaining useful life.

(f) Intangible Asseta

(i) Expenditure incurred on development of new products as covered under AS-26 for which future economic benefits will flow over a period of time is amortized, over the estimated useful life of the asset or 5 years whichever is earlier.



RAN





Notes to financial statements for theyear endedMarch 31, 2015

(ii) Goodwill is amortized over a period of twenty years, subject to available surplus for the year before amortization of goodwill, based on the order of Honorable High Court of Bombay at Panaji (Goa).

(g) Inventories

Raw materials (raw seeds), stores and spares	Lower of cost and net realizable value. However, materials and other items held for use in the processing of inventories are not written down below cost if the finished products in which they will be incorporated are expected to be sold at or above cost. Cost is determined on a Moving Weighted average basis.
Work-in-process and finished goods	Lower of cost and net realizable value. Cost includes Purchase price and a proportion of overheads based on actual quantity processed. Cost is determined on a moving weighted average basis.

Net realizable value is the estimated selling price in the ordinary course of business, less estimated costs necessary to make the sale.

(h) Revenue Recognition

Revenue is recognized to the extent that it is probable that the economic benefits will flow to the Company and the revenue can be reliably measured.

Sale of Goods

Revenue is recognised when the significant risks and rewards of ownership of the goods have passed to the buyer, which usually occurs on delivery of goods.

Sale of Services

Revenue is recognized as per the terms of contracts with customer when the related services are performed.

Interest

Revenue is recognised on a time proportion basis taking into account the amount outstanding and the rate applicable.

(i) Foreign currency translation

Foreign currency transactions

(i) Initial recognition:

Foreign currency transactions are recorded in the reporting currency, by applying to the foreign currency amount the exchange rate between the reporting currency and the foreign currency at the date of the transaction.

(ii) Conversion:

Foreign currency monetary items are retranslated using the exchange rate prevailing at the reporting date. Non-monetary items, which are measured in terms of historical cost denominated in a foreign currency, are reported using the exchange rate at the date of the transaction. Non-monetary items, which are measured at fair value or other similar valuation denominated in a foreign currency, are translated using the exchange rate at the date when such value was determined.









Zuari Agri Sciences Limited (formerly Zuari Seeds Limited) CIN: U01122GA1995PLC00175

Notes to financial statements for theyear endedMarch 31, 2015

2 12

(iti) Exchange differences:

Exchange differences arising on the settlement of monetary items not covered above, or on reporting such monetary items of company at rates different from those at which they were initially recorded during the year, or reported in previous financial statements, are recognized as income or as expenses in the year in which they arise.

(i) Retirement and other employee benefits

- (i) Retirement benefit in the form of provident fund is a defined contribution scheme. The contributions to the provident fund are charged to the statement of profit and loss for the year when the contributions are due. The company has no obligation, other than the contribution payable to the provident fund.
- (ii) Gratuity liability is defined benefit obligation and is provided for on the basis of an actuarial valuation on the projected unit credit method made at the end of each reporting year.
- (iii) The company treats accumulated leave expected to be carried forward beyond twelve months, as long-term employee benefit for measurement purposes. Such long-term compensated absences are provided for based on the actuarial valuation using the projected unit credit method at the year-end. Actuarial gains/losses are immediately taken to the statement of profit and loss and are not deferred. The company presents the leave as a current liability in the balance sheet, to the extent it does not have an unconditional right to defer its settlement for 12 months after the reporting date. Where company has the unconditional legal and contractual right to defer the settlement for a period beyond 12 months, the same is presented as non-current liability.
- (iv) The Company has approved Superannuation Fund and Contributory Pension Fund which are defined contribution schemes and the contributions paid to Life Insurance Corporation of India (LIC) against the insurance policy taken with them are charged to Statement of Profit and Loss. The Company does not have any other obligation other than the contributions paid/payable to LIC.
- (v) Actuarial gains/losses are immediately taken to Statement of profit and loss and are not deferred.

(k) Income taxes

Tax expense comprises current and deferred tax. Current income tax is measured at the amount expected to be paid to the tax authorities in accordance with the Income-tax Act, 1961 enacted in India. Deferred income taxes reflect the impact of current year timing differences between taxable income and accounting income for the year and reversal of timing differences of earlier years.

Deferred tax is measured based on the tax rates and the tax laws enacted or substantively enacted at the balance sheet date. Deferred tax assets and deferred tax liabilities are offset, if a legally enforceable right exists to set off current tax assets against current tax liabilities and the deferred tax assets and deferred tax liabilities relate to the taxes on income levied by same governing taxation laws. Deferred tax assets are recognized only to the extent that there is reasonable certainty that sufficient future taxable income will be available against which such deferred tax assets can be realized. In situations where the Company has unabsorbed depreciation or carry forward tax losses, all deferred tax assets are recognized only if there is virtual certainty supported by convincing evidence that they can be realized against future taxable profits.

At each balance sheet date the Company re-assesses unrecognized deferred tax assets. It recognizes unrecognized deferred tax assets to the extent that it has become reasonably certain or virtually certain, as the case may be that sufficient future taxable income will be available against which such deferred tax assets can be realized.



fan



The carrying amount of deferred tax assets are reviewed at each balance sheet date. The Company writes-down the carrying amount of a deferred tax asset to the extent that it is no longer reasonably certain or virtually certain, as the case may be, that sufficient future taxable income will be available against which deferred tax asset can be realized. Any such write-down is reversed to the extent that it becomes reasonably certain or virtually certain, as the case may be, that sufficient future taxable income will be available.

(l) Leases

Leases, where the lessor effectively retains substantially all the risks and rewards incidental to ownership are classified as operating leases. Operating lease payments are recognized as an expense in the Statement of profit and loss on a straight-line basis over the lease term.

(m) Earnings per share

Basic earnings per share are calculated by dividing the net profit or loss for the year attributable to equity shareholders by the weighted average number of equity shares outstanding during the year.

(n) Provisions

A provision is recognized when the Company has a present obligation as a result of past event, it is probable that an outflow of resources embodying economic benefits will be required to settle the obligation and a reliable estimate can be made of the amount of the obligation. Provisions are not discounted to their present value and are determined based on the best estimate required to settle the obligation at the reporting date. These estimates are reviewed at each reporting date and adjusted to reflect the current best estimates.

(o) Contingent Liabilities

A contingent liability is a possible obligation that arises from past events whose existence will be confirmed by the occurrence or non-occurrence of one or more uncertain future events beyond the control of the Company or a present obligation that is not recognized because it is not probable that an outflow of resources will be required to settle the obligation. A contingent liability also arises in extremely rare cases where there is a liability that cannot be recognized because it cannot be measured reliably. The Company does not recognize a contingent liability but discloses its existence in the financial statements.

(p) Cash and cash equivalents

Cash and cash equivalents for the purpose of cash flow statement comprise cash at bank and in hand and short-term investments with an original maturity of three months or less.

(q) Measurement of EBITDA

As permitted by the Guidance Note on the Revised Schedule VI to the Companies Act, 1956, the company has elected to present earnings before interest, tax, depreciation and amortization (BBITDA) as a separate line item on the face of the statement of profit and loss. The Company measures BBITDA on the basis of profit/ (loss) from continuing operations. In its measurement, the company does not include depreciation and amortization expense, finance costs and tax expense.



Lan



3	Share Capital

		March of Marc	
	· · · · · · · · · · · · · · · · · · ·	march 51, 2015	March 31, 2014
ouch.		225,000,000	275.000,0
	•	75,090,000	75.000.0
pach .	•	205.741,620	20%,741,16
· .		75,000,000	75.000.0
		261,741,620	281,741,62
period			
	2015.	. March 31, 201	14
No ·	R#	Na .	lts
20,674,162	205,741,620	14,174,162	141,741,620
20,674,162	206,741,620		65,000,000 206,741,620
			2007715020
		March 31, 2014	
ND ·	Ra ,	No	lts .
7,500,000	75,000,000	•	• • •
7,500,000	75,000,000	7,500,000 7,500,000	75,000,000
	No 20,674,162 20,674,162 March 37, 2 No 7,500,000	Period March 31, 2015 No R# 20,674,162 205,741,620 20,674,162 206,741,620 March 31, 2015 No Rs 7,500,000 75,000,000	75,000,000 75,000,000 205,741,620 261,741,620 261,741,620 261,741,620 March 31, 2015 No Rs No 20,674,162 205,741,620 20,674,162 206,741,620 20,674,162 206,741,620 20,674,762 March 37, 2015 No Rs No 7,500,000 75,000,000 75,000,000 75,000,000

b) Termylight attacked to equity ahares
The company has only one days of equity shares having a par value of Rs. 10 per share. Each holder of equity shares is entitled to one vote per share.
In the event of liquidation of the company, the holders of equity shares will be entitled to receive remaining cusets of the company, after distribution of all preferential amounts. The distribution will be in proportion to the number of equity shares held by the strate holders.

c) Terms of redemption of redemptie preference shares
The company has only one class of preference shares invitig a par value of Re. 10 per share. The said preference shares shall be redeemable on the company of ten years from the
date of allotment with an option to the Company preference shareholders to redeem the same any time earlier. In the event of liquidation of the company, the holders of
preference shares will have priority over equity shares in the payment of dividend and repayment of capital.

d) Shares held by holding company

Out of equity shares and professore there issued by the company, shares held by its holding company along with monthless are as before

20,674,162 (March 31, 2024: 20,674,162) Equity shares of Rs 10 each fully puld 7,500,000 (March 31, 2014: 2500,000,000,000 Hz 10 each fully puld	Company
7.500.000 (March 17, 2614, 7 Epp one) Product Strike to each fully puld	•
7,500,000 (March 31, 2014: 7,500,000) Redeemable Preference shares of Re.10 each	

 Mark 11 11, 201 c	March 3. 199 c
 206,741, a 20 75,060,000	206,741,620 75,000,000

e) Details of shareholders holding more than 5% shares in the company

Name of the shareholder				•	
Equity shares of Rs, 10 each fully paid	···	March : No	31, 2018 % holding in the Class	March 31, No	2014 % holding in the
Zuari Agro Chemicals Limited Preference shares of Ra.10 each fully paid Zuari Agro Chemicals Limited		20,674,081	99.99%	20,674,081	.40.90%
As per the records of the commany, leaded to		7,500,000	700,00%	. 7,500,000	100.002

As per the records of the company, including its register of shareholders/members and other declarations received from shareholders regarding beneficial interest, the above shareholding represents both legal and beneficial.

Reserves and surplus

Deficit in the statement of profit and loss Balance as per last financial statements		March 31, 2015	March 31, 2014
Less: Adjustment for Currying value of fixed assets having all useful life as per Schedule II of Companies Act, 2013 (refer note 2.1) Net Profit (Loss) for the year		(258,196,376) 41,14(400)	(107.878.62))
Net Deficit in the statement of profit and loss	• 1	(1,545,119)	(90,317,735)
Total reserves and susplus		1260,881,593)	(258,196,376)
•		(260,881,595)	(258,146,376)









3 Long-term borrowings .

		Non-curren	i portion	Current in	
Term Lorns	· · · · · · · · · · · · · · · · · · ·	March 31, 2015	March 31, 2014		
Rupee Term loans from Bank (secured)				March 31, 2015	March 31, 2014
Unsecured losh	•		,		,,
•				•	24,013,187
P			75,000,000	75,000,00d	
Amount disclosed under the head		Name and Address of the Owner, where the Owner, where	75,000,000	75,000,000	24.013.187
Other current liabilities (refer note 8.1)	-	,			
ower content traceiting (refer note 8.1)					
i	2			(75,000,006)	(24,013,187)
Tada	•		75,000,000		1-10/10/10/)

Indian rupee term to an from bank carries interest @ BPLR plus 1% which is 15.50% for the current year. The joan is repayable in 10 half yearly instalments along with interest, from the date of ionn (April 7, 2010). The joan is secured by equitable mortgage of land, hypothecation of stock in trade, book debt, plant and machinery and vehicles, both present and future. The joan is also secured by corporate guarantee provided by Zueri Globel Limited. The joan has been repaid in the current year.

Unsecured loan from Zuari Agro Chemicals Limited was repayable in 3 equal quarterly instalments commencing from March 2015. Pursuant to the amendment to agreement entered into between the the Company and Zuari Agro Chemicals Limited on September 1, 2013, and conversion of foan to the extent of Rs. 7.5 crore, the balance unsecured soan from Zuari Agro Chemicals Limited is repayable in 2 instalments, to the extent of Rs. 2.5 Crore in June 2015, and Rs. 5 Crore in September 2015. The loan corries interest @ SBI base rate plus 3.5% per annum.

Other long-term liabilities

F-1-0	March 31, 2015	March \$1, 2014
Trade Deposits	 20,589,436	19,294,43
Short-term borrowings	 20,589,A36	19,294,43
Cash credit from banks (secured)	March 31, 2015	March 31, 2014
Short Term John from Banks (unsecured)	73,123,628 75,000,000	71,287.09
Cash credit from banks is secured by aguitable a	168,123,828	71,287,093

Cash credit from banks is secured by equitable murtauge of, land, hypothecation of stock in trade, book debt plant and machinery and vehicles, both present and future. The cash credit is repayable on demand and carries interest of base rate plus 2.5%. These cash credit is also secured by corporate guarantee provided by Zuari Agro Chemicals Limited (Previous Year: Corporate Guarantee provided by Zuari Global Limited)

HDFC Bank Term loan is unsecured and carries an interest rate of 11.25%

Trade payables

	Trade Payables		March 32, 2015	March 31, 2014
			172,101,616	176,347,424
8.1	Other current liabilities	•	172,101,616	176,341,424
	Current maturities of long-term borrowings (refer note 3) Interest acrued and not due on borrowings Interest acrued and due on borrowings Advances from customers Other Liabilities		75,000,000 716,610 22,518,925 128,731,115	24,013,187 14,203,627 89,957,533
	Statutory Daes Payable Others	•	2,288,392 50,938	1,025,460 229,625
			229,102,980	129,428,892

		······································	Short?	eun
Provision for employee banefits Provision for grafuity (refet note 24)	· · · · · · · · · · · · · · · · · · ·		March 31, 2015	March 31, 2016
Provision for leave benefits			2,003,189 6,980,102	1,899,55 5,178,03
Other provisions Provision for texation		(A)	8,383,291	7,077,58
		(B) (A)+(B)	2,978 2,978 8,386,289	2,998 2,998 2,080 807







876

Zuari Agri Sciences Limited CIN - U0122GA1998ELC001751 Notes to financial statements for the year ended March 31, 2015 (All Amounts are to Judian Rupeos except as otherwise stated)

10 Tangible Assets

	Land	Suiklings	Plant and equipment	Furniture and flatures	Vehicles	Lessebold improvements	Yotal
Cost							
As at April 1, 2013	517,724	6,246,911	37,241,968	2,378,689	7,499,387	627.498	\$4,514,177
Additions	-		1,356,069	91,160		•	1,447,224
Disposals	.		491,428		1,185,063		
As at March 31, 2014	517,724	6,248,911	- 38,166,609	2,469,849	6,314,322	627,498	54,344,91
Additions	¥		71,366		500,000	44,7-74	571,368
Disposale							
As at March 31, 2015	517,724	6,248,911	38,237,975	2,469,849	6,814,322	627,498	54,916,279
Dopreciation		· · · · · · · · · · · · · · · · · · ·		·>			···
As at April 1, 2013		2,074,327	18,725,672	1,395,524	6,549,558	627,498	29,366,579
Charge for the year	•	208,714	1,882,101	185,676	406,723		2,686,436
Disposals	·	-	226,829	•	1,117,038		1,345,867
As at March 31; 2014	, ,	2,283,041	20,378,944	1,584,402	5,833,243	627,498	30,707,128
Charge for the year	-	208,087	3,569,403	370,996	299,660	***	4,448,146
Adjusted against retained earnings			1,062,270	. 74,637	12,193		1,149,100
Disposals		•					
Ap at March 31, 2015		2,491,128	25,010,617	2,030,035	6,145,096	627,498	35,301,174
Net Block		•	٠	•.			
As at March 31, 2014	517,724	3,965,870	17,787,663	885,447	481,029		23,637,783
Ls at March 31, 2015	517,724	3,757,783	13,227,358	439,814	669,226	·	18,611,905

Intangible Assets				(Amount in Ra.)
	Goodwill (as per scheme of amaigamation)*	BT Cotton (Internally generated)	Bajra (Externally generated)	Total
Gross block As at April 1, 2015 Addition	57,657,464	23,170,139	4,134,167	84.961,770
As at March 31, 2014	57,657,464	23,170,139	4,134,167	84,961,770
Additions				
As at March 31, 2015	57,657,46A	23,170,139	4,134,167	84,961,770
Amortization	•		•	
As at April 1, 2015	17,297,238	18,296,530	1,653,668	37,247,436
Charge for the year		1,670,951	826,834	2,497,785
As at March 31, 2014	17,297,238	19,967,481	2,480,502	39,745,228
Charge for the year	·	1,670,951	826,834	2,497,785
As at March 31, 2015	17,297,238	21,638,432	3,307,336	42,243,006
Net block			•	
As at March 31, 2014	40,360,226	1,202,658	1,653,665	45,216,549
As at March 31, 2015	40,360,226	1,531,707	825,631	42,718,764

^{*}Goodwill, which cross on account of merger with Greentech Seeds International Pvt Limited with the Company, has been amortized during the year, pursuant to the scheme of Amalgamation approved by High Court of Bombay at Panaji(Coa), As per the order of the High Court of Bombay at Panaji (Coa), Goodwill needs to be amortized over a period of twenty years, without baving regard to the Accounting Standard, subject to available surplus for the year before amortization of goodwall.







Zuari Agri Sciences Limited (Permerly Zuari Seeds Limited)
CN - U01122 CA1995 PL Course;
Notes to financial statements for the period ended March 31,2015.
(All Amounts are in Indian Rupees except as otherwise stated)

11	Loans and sevences	
----	--------------------	--

		. No	n-current		
		March 31, 2015	March 31, 2014	Curr	The same of the same of the same of
Adaman			March 31, 2014	March 31, 2015	Murch 3'L, 20
Advances recoverable in cash or kind Unsecured					-,
-considered good	,				
					•
-considered doubtful		250,000	4,670,437	H_300,286	18,249
Less: Provision for doubiful advances	•			* .	•
•	(A)	-	(1,00,0,17)	8,500,280	
Other loans and advances			· · · · · · · · · · · · · · · · · · ·	0,500,2811	18,85
Advance taxes		•		•	
Loans to employees		2,363,917	100,479		
Deposits - Others					1;
Prepaid insulance and expense		2,115,5R0	1,971,580		•
· · · · · · · · · · · · · · · · · · ·	(10)	*	·	1,127,327	1,00
•	(A+B)	4,479,491	2,072,059	1,127,327	1,01
	(ATD)	1,479,491	2,072,059	9,627,607	19,87
Trade receivables (Unsecured, considered good unless	Imjumptto hatela	•			
***************************************	SHICK GILLOT PAIDE?	· · · · · · · · · · · · · · · · · · ·			
Outstanding for a period exceeding six months				March 31, 2015	Murch 31, 201
Secured, considered world		·			
Unrecured, considered good				6,762.516	3.434
Considered Doubtful .				48,276,345	30,07
Lorent Presidence Construction &			-	35,676,341 90,715,202	26,900
Less: Provision for doubtful receivables					60,414
Other markets .			(A) -	35,676,341 55,038,861	26,909
Other receivables			,,,,	20/03/021	33,504
Secured, considered good				13,411,919	
Unsecured, considered good				90,364,451	6,734
•			(H)		82,303
•			(A+B).	103,776,370 158,815,231	69,037
Other assets (Unsecured, considered good unless stated o			Y	199/079/431	122,542
Non-current bank balances (refer note 14)	• .		March 31, 2014	March 31, 2015	March 21, 2014
Control of the contro	•	1,247,417	1,247,417	•	
Others	(A)	2,247,417	3,247,417	*	
Interest accrued on deposits				· · · · · · · · · · · · · · · · · · ·	~~~~~~~~~~~~~~~~~~~~~~~~~~~~~~~~~~~~~
,		•		47,491	47.4
	(H) .		·		
	(A+B)	1000		47,491	12,4
	(Mar D)	1,247,417	1,247,417	47,491	47.4
inventories (valued at lower of cost and not realizable valu					
	(e)	March 31	OME		
law sceds (refer nate 17)	, , , , , , , , , , , , , , , , , , , 	·	44,108,213	March 31, 201	
Vork in process of seeds (refer note 18) Unished seeds (refer note 18)			146,119,908		60,954,80 95,013,9
acking materials and chemicals (refer note 17)			41,578,439	•	55,467,66
- and an and an analysis of the state of the			26,803,374		27,646,54
			050 (5-5		
		that	258,609,954	<u>-</u>	239,132,92
esed on the germination tests carried out by the company, to a been written off in the books of account.	or the identifications	her of Bolched and a -			
s been written off in the books of account.	· ····································	nes or nurrier stade tilyl	i do not base the ilitium	at germination levels as re-	quered, the sam
sh and bank balances					
		Non-curre		Carrent	-
of and Cash equivalents		March 31, 2015	March 31, 2014	March 31, 2015 M	arch 31, 2014
lance with banks;		•			
On current accounts	•				£ .
shon hand		•		44,932,088	48,188,802
	-	·	····	74,226	13,622
				43,006,314	48,202,424
her bank balances					
her bank balances urgin money deposit		1,247.417	1,247.417	_	
ugia money deposit		1,247,417 1,247,417	1,247,417 1,247,417		
her bank balances orgin money deposit nount disclosed under Other assets- non-current (refer note i	12.2)	1,247,417 1,247,417 (1,247,417)	1,247,A17 1,247,A17 (1,247,A17)		



Rom







Zusri Agri Sciences Limited (Formerly Zuart Seeds Limited) CIN - U01122GA1995FLC001781 Notes to disancial statements for the year ended March 31,2015 (All Ampunts are in Indian Rupess except as otherwise stated)

15	Revenue from apprelions	•	
10	New Critical Option of the Control o	#	<u> </u>
		For the Year entire	For the year ended
	•	March 31,2015	Start 21, 2015
	Sale of Seetls	581,51 (493	506,822,976
	Less: Discount on Sales	113,259,841	1,10,258,562
		468,754,652	456,564,416
	Other Operating revenue		,
	Sale of Scrap	3,327,470	1.195.864
	Business Support Services	20,144,465	
	Revolute from aperations	491,726,587	457,760,280
		•	
	Details of Products Sold		
		For the	For the
	,	year ended March 31,2015	year ended
	Seads	468,254,652	March 31, 2014 456,564,416
	25708	468,254,652	456,564,416
	•		45000474117
4	Other Income		
•		For the	Forthe
		year ended	year ended
		March 31,2015	. March 31, 2014
•	Interest Income		
	on bank deposits	108,828	162,797
	Gain on foreign exchange fluctuation(net)	192,064	653,947
	Insurance claim	• •	Syrkid
	Missellaneous income	1,679,113	691,383
	Gratuity written back		138.820
	Liabilities/Unclaimed balances no longer required written back	10,386,812 12,366,817	2,475,597
		12,100,017	2/4/3/37/
7	Cost of raw materials consumed		
٠.	Cox of 12th unitarity codesited	and the	**************************************
	•	For the year ended	For the year coded
	•	Man h 31,2015	March 31, 2014
-	Row instantals at the togenoung of the year	H: 167, 40	VI.157
	Add: Purchases	294,395,772	35-1,236,794
		383,047,121	449,348,117
	Less: Raw materials at the end of the year	70,911,587	₩.o51,149
	Cost of new materials consumed	312,135,534	360,696,768
	Details of raw majorials consumed		
		For the	For the
		year ended	yezrended
-	Raw seeds	March 31,2015 289,135,636	March 31, 2014 330,503,729
	Packing materials	18,910,932	25,016,491
i	Themkeds	4,088,946	\$176,548
		312,135,536	360,696,768
	•		-
ı	Jetalla of raw materials at the end of the year	•	
_		Forthe	For the
		year ended	year ended
		March 31,2015	March 31, 2014
	Aw seeda	44,108,213	74E 951,341N
	acking materials	25,611,660	26,467,580
C	hemicals	t. (<u>4)</u> ,714	1,228,961
		70,911,587	Hd,651,349
-4	ncrease) in Inventories of finished seeds and livork-in-progress		
	•	J'ur the	For the
		year ended March 31,2015	your ended March 31, 2014
7	renionies of the end of the year	(HELLE SEPARES	Martin (15, 44)14
ş,	Jork in process of seeds	146,139,908	95,613,413
F	righed Seeds	41,578,459	55,467,664
-		187,698,367	150,481,577
	•		
	ventories at the beginning of the year		
W	ork in process of seeds	14.414.40°	17,592,486
F	nished Seeds	55.ln7.n(+)	40,401,50x
		150,481,577	109,903,014
		(37,216,790)	(40,574,563)









Zund Agri Sciences Limited (Formerly Zunri Seeds Limited) CIN - 10012236A1995PLC001751 Notes to financial statements for the year ended March 51,2015 (All Amounts are in Indian Rupess except as otherwise stated)

				For the year ended March 31,2015	For the year ended March 31, 2014
Salaries, bonus and allowano	<u> </u>		-,	43,467,693	38,667,68
Contribution to provident an	id other funds	•		2,381,221	2.239,25
Gratuity expenses		•		494,680	4,637,27
Stall welfare expenses		•	• .	528,481	K91,25
				47,172,073	41,792,27
Other Expenses		<u></u>			····
	·			For the year ended March 31, 2015	For the year ended March 31, 2014
Ргосеза ехрепаез				15,780,706	11,201,00
Foundation Seed expenses				34,848	10,0045,5
Rent (refer note 25)				12,328,109	13,2(5,4)
Rates and Taxes				1,310,680	1,5(1.8)
Inaurance				974,688	(.07.3,07
Power and fuel				2,806,458	2.960,95
Repeirs and maintenance				746.9.40	L 110/23
Plant and machinery		•	1 1	1,242,584	1.260.65
Communication expenses		·	•	1,533,696	1,880,83
Travelling expenses				1-1,5%5,550	شداکارسراع{
Legal and professional charges				1,079,362	7,542,82
Payment to auditor (refer note		• •		393,269	193,20
Sales promotion expenses				10,491,059	13,814,62
Royalty on Sales(net)	•	•		29,224,581	4.464.96
Outward freight and handling	,	•		31,456,644	37,435,12
Bad debts and advanes written				6,071,103	
Less adjusted against provision		•		(8,021,103)	_
Provision for doubtful receival				12,417.631	16,829,194
Loss on sale of fixed esset	ol answere first		•	. 14415901	112,925
Research and development exp	Sontat (miles wate 25)		_	4,090,176	4,095,260
Other miscellaneous expenses				2,585,292	2,730,567
				145,344,364	148,652,121
Payment to auditor			•	11000000	************
				For the	For the
				year ended	year ended
				March 31,2015	March 31, 2014
As auditor:				· · · · · · · · · · · · · · · · · · ·	
Audit Fees		•		. 337,080	-137,080
Tax Audit Fees		•		56,180	` 56,180
				393,260	393,260
			÷	373,200	373,200
Depreciation and amortization	expense				
			•	Forthe	Los the
. •				year ended	test cityles
				March 31,2015	March 31, 2014
Depreciation of tangible assets				4,448,146	2,686,410
Amortization of intengible asset	TE .			2,497,285	2,197, 35
. •	•			6,945,931	5,184,201
Finance costs					
				Farthe	Fire Plans
•				year entled	war ended
		•		Minch 11,2015	March 11, 2014
Interest to Banks	 		······································	· · · · · · · · · · · · · · · · · · ·	
On term loans				16,200,782	<i>2</i> 0,726,254
On cash credit		-		9,372,906	6,771,816
Interest to Others			•.	4,725,361	392,000
Bank Charges		•		Q4Q.R55	Q1 < 71.0
Bank Charges		•		949,642	916,760



Av TUARIA SCIENTISTA





Zuari Agri Sciences Limited (Formerly Zuari Beeds Limited) CIN - U01121GA1995PLC001751.
Noise to Linancial statements for the year ended March 31,2015 (All Amounts are in Indian Empara except as otherwise stated)

23 Eurnings per share (EPS)

The following reflects the profit / floss) and share data used in the basic and diluted EPS computations

Profit / (Loss) after tax	•	For the year ended March 31,2015	For the year raded March 31, 2014
Net profit/(loss) for calculation of basic and diluted EPS Considered for calculation of basic and diluted EPS		(7,536,119) (1,536,(19)	(90,317.755) (90,317.755)
Weighted average number of equity shares - Basic and diluted EPS (No's) Earnings per share - Basic and Diluted		20,674,1e2 (0.07)	14,281,071

Gratuity and other past employment henefit plans
The Company has a defined benefit gratuity plan for its employees. Under the plan, every employee who has completed five years of more of service gats a gratuity on departure at 15 day's last drawn basic salary for each completed year of service or part thereof in excess of six months. The scheme is funded with an insurance company in the form of a qualifying insurance policy.

The following tables summarise the components of ner benefit expense recognised in the statement of profit and loss and the funded status and amounts recognised in the Baloneo Stired for the gratulty plans.

Statement of Profit and Loss

Not employee benefit expense (recognised in employee benefits expenses/gratuity written back) in the states

		y - the transfer of the control of the	men to trafff and tolk	
Current service cost			March 31,2015	March 31, 2016
Interest cost on benefit obligation			744,232	581,378
Expected return on plan arrets		•	176,854	201,446
Natactuarial (gain) / loss			(45,598) (380,808)	(43,416)
Not bonefit expense	•		494,680	(1,768,228)
Actual Return on Plan Agrets		•	777,000	(428,820)

Balance sheet

Bonefit asset/liability

	March 31,2019	
		March 31, 2011
Present value of defined benefit obligation		
	2,443,584 .	
Fair value of plan assets		2.317.490
	(640,395)	
		(417,435)
Plan (Asset)/liability		
	2,003,169	
		3,199,557

Changes in the present value of the defined bonefit obligation are as follows:

Opening delined benefit obligation		 March 31,2015	Murch 31, 2014
Interest cost	•	 2,117,193	
Current service cust		170,854	201.4·16
Benefits paid		7-(4 <u>,231</u>	581,378
Actuatial (gains) / losses on obligation		(213,638) (381,357)	(420,273)
Closing defined benefit obligation	·	 2643584	(1,132,995)
			2,312,493

Changes in the fair value of plan assets are as follows:

		March 31,201h	Manie Ji, 2014
Opening fair value of plan assets Acquarial gains / (losses) Contributions Benefits paid Expected return on plan assets		417,936 (\$49) 391,048 (213,638) 45,598	625,520 35,233 134,040 (420,273)
Closing fair value of plan assets	:	640,395	43.41e 417,936

The Company expects to contribute Rs. 2.003,189 to gratuity fund in the next year (March 31, 2014; Rs.1,721,895).

The major categories of plan assets as a percentage of the fair value of total plan assets are as follows:

Investment with insurer (Life insurance Corporation of India)	March 31,2015	March 31, 2014
	100,00%	100%
The principal assumptions used in determining gramity obligations for the Company's plans are shown below:		
Discount role	March 31,2015	March 31, 2014
Increase in compensation cost	8.(H)*	* (M. K.
Expected rate of relum on plan assets	8.00Y	7 50%
Emplowe tumover	9,00% 0,50%	-,114 2
	A var.	250%













Zusti Agri Sciences Limited (Form CIN - U01122GA1995PLC001751 Notes to financial statements for the year ended March 31,2015 (All Amounts are in Indian Rupses except as otherwise stated)

- a) The estimates of future salery increases, considered in actuarial valuation, take account of inflation, seniority, promotion and other relevant factors, such as supply and demand in the
- b) The overall expected rate of return is determined based on the market price prevailing on that date, applicable to the period over which the obligation is to be settled. These rates are different from the actual return during the current period.
- c) information relating to experience adjustment in the actuarial valuation of gratuity as required by Paragraph 120(n)(ii) of the Accounting S

10001191					INPORTURE TO SECTION	nsect on employee Benefits it as
Particulars		March 31, 2015	34044.40 0044			
Defined benefit obligation			March 31, 2014	March 31, 2013	March 31, 2012	March 31, 2011
Plan asiels		2,619,584	2,317,493	3,087,937	2.882.597	
Surplus / (deficit)		(640,393)	(417,936)	(625,520)	(7,183,562)	2,591,088
	٠.	(2,003,189)	(1,899,557)	(2,462,417)		(1,765,200)
Experience adjustments on plan liabilities	-	(381,357)	(1,132,995)		(1,699,135)	(885,888)
Experience adjustments on plan assets				(170,694)	55,211	(614,368)
Defined Contribution Plan			(35,233)	(87,058)	(136,563)	(169,994)

Contribution to provident and pension fund		March 31,2015	March 31, 2014
Contribution to superannuation fund	•	1,987,656	1,799,514
Contribution to ESI	*	268,533 125,032	258,084
•	•	2,181,221	2230292

The details of Research and Development expenses are given below

	,				
Repairs and Maintenance-Pi	ant and Machinery	····		March 31,2015	March 31, 2014
Process Expenses	,			30,880	31,941
Form Maintenance	•	•		1,289,025	1,120,781
Testing expenses	•			216,051	117,(0)
Consumables				2,271,222	2.207, 223
Miscellaneous expenses		•		183,344	2m,315
				99,654,	367,600
			•	4.090.176	4.005.240

Operating leases are mainly in the nature of lease of office premises and godowns with no restrictions and ore renewable/cancellable at the option of either of the parties. There are no sub-leases. The aggregate amount of operating lease payments recognized in the Statement of Profit and Loss Rs. 1,23,28,109 (March 31, 2014 Rs. 13,204,609).

27 Segment Information

The Company's operations fall within a single business segment, i.e. trading, processing and sale of hybrid seeds. The entire operations are governed by the same risk and returns and as such all business activities revolve around this segment. Hence, the operations have been considered as representing a single segment, and no separate littancial disclusives are provided,

Geographical segments

The analysis of geographical segments is based on the location of customers, i.e. domestic and overseas. The following is the distribution of the Company's sales and certaing amount of trade receivables by geographical market.

Revenue		 March 31,2015	March 31, 2014
Domestic Market Oversess Market Trade Receivables		482,423,587 9,303,000	440,469,305 17,290,975
Domestic Market Overseas Market	•	199,491,572	149,452,131

Note: The Company's entire fixed ascets are situated within India for processing goods to the domestic as well as overseas markets, blence, separate figures for fixed assets, additions to fixed assets have not been furnished.

26 Related party disclosures

A. Names of related parties and description of relationship:

Nature of Relationship Holding company	Name of the related party
Freduling Company	Zuari Agro Chemical Limited
Associate of holding company	Zuari Global Limited
Fellow subsidiary	Zuari fertilisors and chemical Limited
•	Simon India Limited
•	Zuari Management Sorvers Launted
•	Panti Investments I mutel
	Adversy Interspectal India (cours) Calibra Lanned
•	India Furniture Products Limited
Joint-Ventures	Davidson Whee-Larry B. (c.)
•	Paradesp Phosphaies Limited
Additional to the second secon	Zuari Rolom Speciality Fertilisms Limited
Key menagerial person	Mr. V.L. Nageshwara Rao (Manager)
	Mr. Kaushal Jaiswal (COO)











Zuzzi Agri Sciences Limited (Formerly Zuzzi Sceds Limited) CIN - U01122GA1995F LC001781 Notes to financial statements for the year ended March 31,2015

(All Amounts are in Indian Ruppes except an otherwise stated)

B. Summary of transactions with the related parties is as follows:

Zuari Ageo Chemicala Limited	March 31,2015	March 31, 2014
Sale of seeds (set of sales returns and discounts) Interest Expense	(2,064,107)	(3,525,984)
Debit note towards expenso raimbursements Business Support Services	10,125,000 935,021	79,832,466 1,534
Credit note towards expense reimbursements Alloiment of preference share capital:	20,142,465 112,456	
Allotment of equity share copital	•	75,000,000 65,000,000
toari Globai Limited		
danacement Faces * Tradit note towards expense reimbursements	993,971 7,362	4,337,817 3,681
aradeep Paosphate Limited		
Sale of Seeds whit note towards reimbursement of expenses	34,223	4,500,000
sari Investmenta Limited		
adit nate towards expense reimbursements	22,072	22,472
ard Ratem Speciality Fertilisers	•	
ablt notes towards expenses reimburements	59,596 ·	•
v. V. L. Negeswira Rao - Parquisites**	2,678,790	329,089
r Koushal Jarswat	3.756.822	
ncludes consideration paid by Zuari Global Limited to the Company as per the agreed terms Previous year figure includes perquisites only		

C. Reissed parties balances at year and

Zuari Globel Limited Trade Payable Zuari Agro Chamicals Umited Trade Resistable Trade Resistable Trade Resistable Unsecured Ioan (including interest) Zuari Invasiments Limited Trade Payable Paradeep Prosphate Limited Trade Receivable Trade Receivable	9,430,661 19,241,298 6,082,150	8,534,297 8,948,1S5
Zuar Agro Chamicals Limited Trade Receivable Trade Payable Uneccund Ioan (including interest) Zuari Investments Limited Trade Payable Paradeep Phosphate Limited	19,241,298	8,948,155
Trade Receivable Trade Pavable Unsecuted Ioan (including interest) Zuari Investments Limited Trade Payable Parable Parable	19,241,298	8,948,15
Trade Payable Unsecund Ioan (including Interest) Zuat Invastments (include) Trade Payable Paradeep Phosphate Limited		
Unsecured loan (including Interest) Zurat Investments Limited Trade Payable Paradeep Planphate Limited		
Unsecund loan (including Interest) Zuarl Investments Limited Trade Payable Paradeep Phosphate Limited		
Zuari Investmente Limised Trade Payable Paradeep Phosphate Limised		5,969,593
Trade Payable Paradeep Paosphate Limited	97,518,925	88,406,424
Paradeep Phosphate Limited		
	2,247	-
` Trade Receivable		
	1,500,000	2,700,000
Trade Psyable	31,223	-,,,,,,,,,,,,,,,,,,,,,,,,,,,,,,,,,,,,,,
Sund Rotem Speciality Fortilisers Limited		
Trade Payable	59,556	•

rate guarantee for Rs. 110,000,000 from Zuari Agro Chemicals Limited (Previous Year: Corporate Guarantee of Rs. 210,000,000 provided by Zuari Global

29 Capital and other commitments

- Estimated amount of contracts remaining to be executed on capital account and not provided for and other commitments are Rs. NR (Merch 31, 2014; Rc. Nil).
- For commitments relating to lease arrangements, roler note 26
- 30 Derivative instruments and other un-hedged foreign currency exposure .

There are no derivative contract outstanding and unhedged foreign currency exposure as at Balance sheet date.

- 31 Contingent liabilities
 - The Company has outstanding bank guarantee for Rs.1,128,253. (March 31, 2014; Rs. 52,178).
- 32 Details of dues to micro and small enterprises as defined under the MSMED ACT, 2006

The Identification of micro, medium and small enterprises as defined under the The Micro, Small and Medium Enterprises Development Act, 2006 is based on the Management, knowledge of the status. As per information available with the Management, trade payables do not include any amount due to micro, medium and ashall enterprises registered under the Micro, Small and Medium Enterprises Development Act, 2006 as at Merch 31, 2015 and March 31, 2014.







Zuari Agri Sciences Limited (Formerly Zuari Seeds Limited) CIN - U01122CA 1998PL 1001191

Nates to financial statements for the year ended March 31,2015
(All Amounts are to Indian Rupors water) as otherwise stated)

33 Imported and indigenous care materials consumed

•		% of lotal Consumption March 31,2015	Rs March 51,2015	% of fotal Consumption March 31, 2014	Ra
Raw materials				tester hit tall	March 31, 2014
Imported		1.04	3,002,400	٠,	3,470,000
Indigenous	•	98,96	286,133,236	99	327,872,34
		100.00	289,135,636	100	330,503,72
Packing Materials Imported				,	
Indigonom		100.00	18,910,952	100	25,016,49
		100,00	18,910,952	100	25,016,49
Chemicals Imported					20,770,41
Indigorous		a the atm	4	•	
	•	100.00	4,450,946	ijiu	5,1,39,5
		100.00	4,088,946	100	5,276,54
Earnings in foreign currency (accrual basis)					
The state of the s				March 31,2015	March,31;2014
Export of seeds				9,303,000	17,290,97
			-	9,303,000	17,290,97
Value of imports executated on CIF basis	· · · ·				
				March 31,2015	March 31,2014
Raw geods				3,002,400	3,435,98
				*3,002,400	3,435,983

- The Company has recognized deferred tax assets on unabsorbed depreciation and unabsorbed losses to the extent of deferred tax liability on prudence. Accordingly, those is on impact on the statement of profit and loss in the current year.
- The Company has reclassified and regrouped previous year figures to conform the current year's classification.

As per our report of even date

For S.R.BATLIBOI & ASSOCIATES I.LP Firm Registration Number: 10104999

per Shaple

Place: Chennal Date: May 07, 2015



For and on behalf of the Board of Directors of Zuari Agri Sciences filmited (Formerly Zuari Seeds Limited)

Kaushai Jakwai

Piece; Gurgeon

Philale

Shailesh-Chitale. C.F.O

Siddhesh S. Zortge Company secretary





DD . . . I 5 DEMAND DRAFT
VALID FOR 3 MONTHS ONLY
AT PAR AT ALL BRANCHES OF HDFC BANK LTD 540 PB 51: <u>п</u>

